

PARKS, RECREATION & FORESTRY

Ron Grall, Director

rgrall@waukesha-wi.gov

1900 AVIATION DRIVE WAUKESHA, WISCONSIN 53188-2471 TELEPHONE 262/524-3737 FAX 262/524-3713

To: Parks, Recreation & Forestry Board (PRFB)

From: Melissa Lipska, Parks & Forestry Operations Manger

Date: January 17, 2022

Re: PRFB Agenda Item – Approve the Purchase of a 2022 ASV Compact Tracked Loader with Attachments and Trailer

This request is for the final approval to purchase a new 2022 ASV Compact Tracked Loader with Trailer for \$124,301.23. A bucket and forestry cutting head attachments are also included. This was approved in the 2021 Fleet CIP Budget with an amount of \$111,500. The additional funds needed will come from the savings realized from the #62 Hi Range Aerial Lift replacement purchase. This is replacing a grader that due to its size no longer fits our operational needs. This was sent out to bid in accordance with the finance polices. This compact tracked loader with attachments and trailer meets all specifications as written into the bid. Attached you will find supporting documentation.

Thank you,

Melissa Lipska

Melissa Lipska Parks and Forestry Operations Manager

Approval at WPRF Board meeting 1/17/22






CITY OF WAUKESHA

PARKS, RECREATION AND FORESTRY DEPARTMENT

ASV Compact Tracked Loader and Trailer 2022 Bid

BIDS RECEIVED: 1/12/2022

	LUMP SUM BID	
LF George Inc. W231 N1129 County Road F Waukesha, WI 53186 ATTN: Dan McCarthy	\$124,301.33 includes bucket, forestry head, and trailer. Meets all specifications as written.	
R Equipment 2252 Munz Road Dodgeville, WI 53533 ATTN: Chuck	Could not meet deadline.	
Duffy Sales 1660 Hwy 8 Barron, WI 54812 ATTN: Russ Rydberg	Declined to Bid.	



PARKS, RECREATION & FORESTRY

1900 AVIATION DRIVE WAUKESHA, WISCONSIN 53188-2471 TELEPHONE 262/524-3737 FAX 262/524-3713 Ron Grall, Director rgrall@waukesha-wi.gov

Bids Due: January 12, 2022 at 3:00 P.M. EMAIL TO:

mlipska@waukesha-wi.gov

CITY OF WAUKESHA PARKS, RECREATION AND FORESTRY 1900 AVIATION DRIVE WAUKESHA, WI 53188

BID FORM



Introducing the RT-75 HD MAX-Series Posi-Track® compact track loader—a machine that's built to get more done, especially in forestry and mulching applications, while requiring less maintenance. The RT-75 HD provides the industry's highest ground clearance, lowest ground pressure, longest track life and best traction over all types of surfaces while also providing some heavy-duty extras. And with the MAX-Series cab features—like premium 360-degree visibility, a state-of-the-art control panel and more room than ever—operators will experience the best in performance, comfort, durability and productivity in even the toughest conditions.

// NEXT-LEVEL DURABILITY / PREMIUM CAB / MAXIMUM PRODUCTIVITY



MAX-SERIES

RT-75 HEAVY DUTY COMPACT TRACK LOADER

OPERATING SPECIFICATIONS		
LOADER ARMS	Radial	
OPERATING WEIGHT	9,210 lbs (4,178 kg)	
SHIPPING WEIGHT	8,463 lbs (3,839 kg)	
GROUND PRESSURE AT OPERATING WEIGHT	3.6 psi (24.8 kPa)	
RATED OPERATING CAPACITY (35% of tipping load)	2,800 lbs (1,270 kg)	
OPERATING CAPACITY (50% of tipping load)	4,000 lbs (1,814 kg)	
TIPPING LOAD	8,000 lbs (3,629 kg)	
TRAVEL SPEED, MAXIMUM- 1 ST SPEED	6.3 mph (10.1 kph)	
TRAVEL SPEED, MAXIMUM- 2 ND SPEED	9.3 mph (15 kph)	

ENGINE		
ТҮРЕ	Diesel, 4-cylinder, intercooled, turbocharged	
MODEL	Cummins QSF2.8	
DISPLACEMENT	171 in. ³ (2.8 L)	
GROSS POWER RATING AT 2600 RPM	74.0 hp (55 kW)	
TORQUE, PEAK	221 ft-lb (300 Nm)	
COOLING SYSTEM	Temperature-controlled variable speed hydraulically-driven auto-reversing fan and coolant/anti-freeze-filled radiator	
INTAKE AIR CLEANER	Dual stage	
EMISSION CONTROLS	Meets all U.S. EPA Tier 4 final standards	

UND	ER	CAF	RII	A G E
-----	----	-----	-----	-------

TRACK TYPE: General purpose track constructed of rubber compound with embedded co-polymer cords and all-purpose treads.

co-polymen cords and an-purpose freads.		
TRACK WIDTH	18 in. (475 mm)	
LENGTH OF TRACK ON GROUND	71 in. (1,803 mm)	
GROUND CONTACT AREA	2,556 in. ² (1.65 m ²)	
DRIVE SYSTEM	Two hydrostatic direct drive sprockets controlled by single joystick	
TRACK DRIVE SPROCKET	Elevated with low-friction, replaceable sprocket rollers	
UNDERCARRIAGE SUSPENSION	Two independent torsion axles per undercarriage	
ROLLER WHEELS	24 high-density polyurethane and rubber wheels per track. Wheels include sealed bearings	
ROLLER WHEEL DIAMETER	Front & rear wheels: 15 in. (381 mm) Middle wheels: 10 in. (254 mm)	

AUXILIA	RY HYDRAULIC SYSTEM	
STANDARD PUMP CAPACITY	0-22.6 gpm (85.5 lpm)	
OPTIONAL HIGH FLOW	35.7 gpm (135 lpm)	
SYSTEM PRESSURE, MAX.	3,300 psi (22,750 kPa)	
CONTROLS	Intermittent via joystick button or continuous via console switch, mode selectable via dash-mounted switch	
COUPLERS	Push-to-connect quick couplers mounted on loader arms. Pressure relief valve mounted to coupler block	
COOLING SYSTEM	High efficiency side-by-side radiator, auto-reversing fan and oil cooler	
ELECTRICAL SYSTEM		
NOMINAL CHARGE	12 V	
BATTERY	950 CCA	

OPERATOR STATION

1-12 V port inside operator station

Pre-wired for all factory-available accessories

SEAT: Vinyl seat with built in operator presence switch, Operator Manual pouch, and 2 in (51 mm) wide seat belt, adjustable position seat optional

120 amp alternator

LOADER CONTROL: Right-hand pilot hydraulic joystick controls loader lift, lower and tilt, plus intermittent control of auxiliary hydraulic.

DRIVE CONTROL: Left-hand pilot hydraulic joystick controls machine speed and direction.

ENGINE SPEED Hand-operated dial and foot throttle.

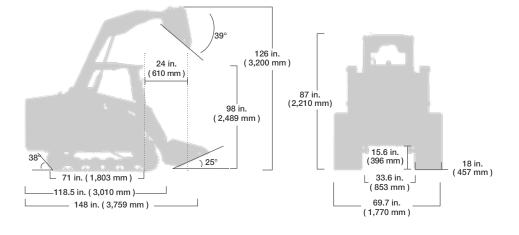
CHARGING SYSTEM

OUTLETS

WIRING

MACHINE DISPLAY: Engine RPM, engine oil pressure, hydraulic oil high temperature, engine coolant temperature, battery voltage, hourmeter, fuel level, trip meter, engine diagnostics, system monitoring, fault logging. Deluxe includes: 7" color touch screen, integrated rear view camera, password protection with user profiles, job clock, maintenance schedules


ROPS	Restraint-ISO 6683, SAE J2292, Cal OSHA 1596, ISO 3471	
FOPS	Meets ISO 3449: Level I and II	
ILLUMINATION	2 - Fixed forward-facing halogen lights2 - Adjustable rear-facing halogen lights2 - LED Side lights (optional)1 - Interior light	
CONVENIENCE	12 V power port	
STANDARD FEATURES	Horn, backup alarm,cupholder, phoneholder, behind seat storage, rear view mirror, lapbar, roof escape hatch, roof panel & rear cab windows. Premium Features: Adjustable joystick & arm rest positions, adjustable directional & air flow HVAC vents, radio with bluetooth & USB, frameless front door, attachment control kit, wiper/washer, beacon switch/outlet, easy-off door	





TB16-2EP

GVWR: 16000 LBS



Pictured w/Optional 6' Stationary Deck

	Specifications:		
Overall Leng	h	2	3′5
Overall Widt	h		102
Deck Length			16
Deck Height			23
		DESCRIPTION OF THE PARTY OF THE	

Equipped With:

Rubber Mounted Lights
Tag Light and Safety Chains
12,000# Drop Leg Jack
215/75R 17.5° 16 Ply

Check out our Website: www.belshetrailers.com

Note: GVWR equals the total of empty weight + load

A rugged, well-built trailer is just as important as the equipment you haul on it!
You just can't do better than a Belshe Trailer!

Standard Features

Capacities

GVWR: 16,000 lbs.
Trailer Wt: 4,460 lbs.

Dimensions

Dove Width:

Overall Width:

Between Fenders:

Deck Height:

Fender Height:

Full width

102"

81.5"

23" level

12" from deck

Fender Height: 12" from deck

Tongue Length: 50" to hitch plate

Deck Length: 16'
Dove Length: 12"

Overall Length: 23.5' from hitch plate to rear

Running Gear

Axle Capacity: 8,000 lbs. x 2 each w/grease lube

Brakes: 12" x 2" electric
Suspension: Torsion axles
Wheels: 17.5" 8 bolt

Tires: 215/75R 17.5" 16 ply

Frame Material

Outer Rails: 6" wide flange I-beam

Cross Members: 4" channel

Outer Rail: 6" wide flanged I-beam Fenders: 10 gauge formed

Features:

Coupling: Ajustable pintle ring

Safety Chains: .375" grade 70 w/slip hooks

Jack: 12,000 lbs. Drop leg
Flooring: 2" x 8" nominal lumber

Tie Downs: 4 ea. D-rings

Lighting: 12 volt sealed beam, rubber mounted lights; meets DOT specs

Breakaway System: 12 volt w/battery,battery box, tow charger & switch; meets

DOT specs

Paint: Manufacture's standard yellow enamel & primer
Warranty: 1 year against defects in workmanship & materials

HOME OFFICE:

BELSHE INDUSTRIES, INC.

P.O. Box 626

TECUMSEH, OK 74873

PHONE: (405) 273-1690

Fax: (405) 273-2399

OHIO BRANCH:

BELSHE INDUSTRIES, INC.

1 1289 MANGEN RD.

VERSAILLES, OHIO 45380

PHONE: (866) 217-7440

Fax: (937) 526-9120

cipis

BLUE, RED, BLACK,

YELLOW, GREEN

OTHER COLORS ARE AVAILABLE WITH

A NOMINAL CHARGE.

DEALER: