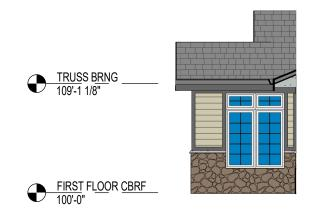
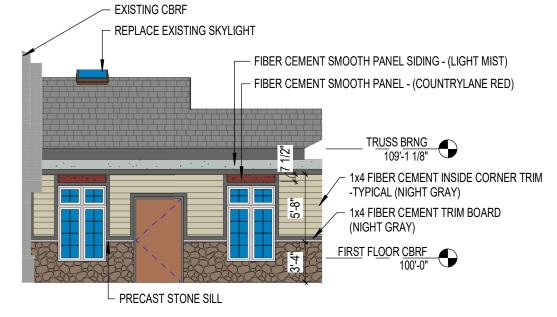
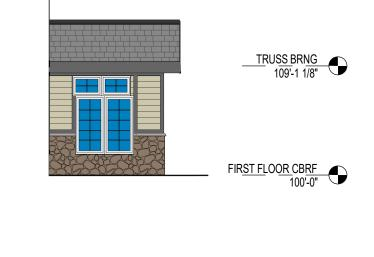


C1 **PET CARE** A401 1/8" = 1'-0"



B1 SOUTH CONNECTOR - PARTIAL EAST A401 1/8" = 1'-0"





B2 VEST. 101 - SOUTH ELEVATION

A401 1/8" = 1'-0"

	FIBER CEMENT SMOOTH PANEL SIDING - (LIC	
► TRUSS BRNG 109-1 1/8" ► FIRST FLOOR CBRF 109-0" INST FLOOR CBRF FIRST FLOOR CBRF		TRUSS BRNG 109-1 1/8"
RIVER ROCK STONE VENEER TO MATCH EXISTING CBRF	PRECAST STONE SILL 1x4 FIBER CEMENT -TYPICAL TRIM BOARD	
A1 <b>CONNECTOR - WEST</b> A401 1/8" = 1'-0"		A2 A401 1/8" = 1'-0"





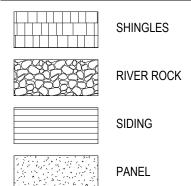
 A4
 CONNECTOR - NORTH

 A401
 1/8" = 1'-0"

## 



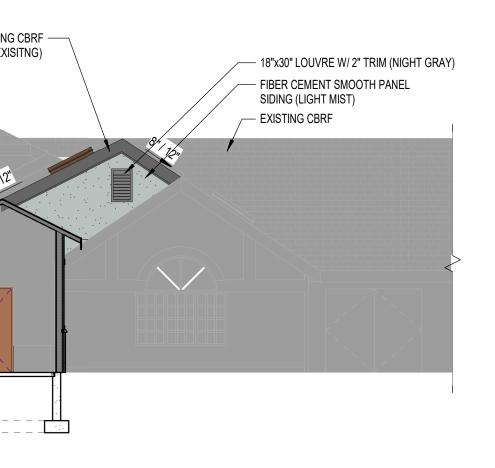
## EXTERIOR FINISH PATTERNS EXTERIOR ELEVATIONS - GENERAL NOTES



A. PAINT ALL EXPOSED STEEL LINTELS TO MATCH ADJACENT MASONRY COLOR B. TRIM ALL EXTERIOR LIGHTING FIXTURES, OUTLETS, HOSE BIBBS AND ALL OTHER SIDING PENETRATIONS WITH 1X4 FIBER CEMENT TRIM (TYP.)

- C. REFER TO SHEET --- FOR WINDOW FRAME ELEVATIONS
- D. SEALANT COLORS TO MATCH ADJACENT FINISHED SURFACES.
- E. FIBER CEMENT COLOR TO BE

**KEYNOTE LEGEND - CONSTRUCTION TYPES** TAG CONSTRUCTION DESCRIPTION



	<b>KEYNOTE LEGEND - EXTERIOR ELEV</b>
NOTE #	EXTERIOR ELEVATION N
400	EXISTING BUILDING
403	6" FIBER CEMENT LAP SIDING
404	FIBER CEMENT SMOOTH PANEL SIDING
405	ALUMINUM GUTTER, DOWNSPOUT, AND SPLASH BLOCK

306 990 361 359 240 348

414 608 941

PLUNKETT RAYSICH ARCHITECTS, LLP

070

VATION NOTES NOTE

