LIBERTY DANCE CENTER

VENTURE COURT WAUKESHA, WI 53189



CONTACT INFORMATION

OWNER:

TWO BROTHERS HOLDINGS, LLC 3127 RIVER VALLEY ROAD WAUKESHA, WI 53189

GENERAL CONTRACTOR: DUFFEK CONSTRUCTION

WAUKESHA, WI 53187 [262] 444-2270 MIKE DUFFEK

mduffek@duffekconstruction.com ARCHITECT:

PO BOX 854

GALBRAITH CARNAHAN ARCHITECTS 6528 WEST NORTH AVENUE MILWAUKEE, WI 53213 [414] 291-0772

BRANDON REINKE bmr@galbraithcarnahan.com

CIVIL ENGINEER:

ELLENA ENGINEERING CONSULTANTS, LLC 700 PILGRIM PARKWAY, SUITE 100 ELM GROVE, WI 53122 [262] 719-6183

> MARK ELLENA, PE Mellena@eeceng.com

STRUCTURAL ENGINEER:

SPIRE ENGINEERING INCORPORATED 600 WEST VIRGINIA STREET, SUITE 102 MILWAUKEE, WI 53204 [414] 278-9200

BRIAN GENDUSO, PE bjg@spireengineer.com

ABBREVIATIONS # Pound OR Number


 &	And
@	At
w	AL
Α	
ACT	Acoustic Ceiling Tile
AD	Area Drain
AFF	Above Finished Floor
ALUM	Aluminum
ANOD	Anodized
APPROX	Approximately
_	.,
<u>B</u>	
BES	Bank Equipment Supplier
BLKG	Blocking
BLKHD	Bulkhead
BRG	Bearing
BSMT	Basement
BT	Base Tile
BYND	Beyond
ВО	Bottom Of
BOT	Bottom
<u>C</u>	
CABT	Cabinet
CIP	Cast In Place
CHNL	Channel
CJ	Control Joint
CL	Closet
CLG	Ceiling
CLR	Clear
CM	Construction Manager
CMU	Concrete Masonry Unit
COL	Column
COMPR	Compressible
CONC	Concrete
CONC BL	K Concrete Block
CONT	Continuous
CONTR	Contractor
	Carpet
CPT	Carpot
CPT CRS	Course
CRS	Course
CRS CT	Ceramic Tile
CRS	

DIA DIM DIMS DISP DN DR DR DRUR DS DTL DW DWG	Diameter Dimension Dimensions Dispenser Down Door Drawer Downspout Detail Dishwasher Drawing
E	_
EA EIFS EJ EL ELEC ELEV EPDM EQ ETR EXIST EXP EXP JT EXT	Each Exterior Insulation Finish System Expansion Joint Elevation Electrical Elevator or Elevation Ethylene Propylene Diene M-Class (Roofing) Equal Existing To Remain Existing Expansion Expansion Joint Exterior
F	
FD FE FEC FIN FLR FIXT FLSHG FM FO FT FTG	Floor Drain or Fire Department Fire Extinguisher Fire Extinguisher Cabinet Finished Floor Fixture Floor Flashing Filled Metal Face Of Foot Foot Footing

DBL Double
DEMO Demolish or Demolition

G		
GA	Gauge	
GALV	Galvanized	
GB	Grab Bar	
GWB	Gypsum Wall Board	
Н	<u> </u>	
HC	Hollow Core	
HDWD	Hardwood	
HDR	Header	
HI	High	
HM	Hollow Metal	
HORIZ	Horizontal	
HP	High Point	
HR HT	Hoight	
HRDBD	Height Hardboard	
HVAC	Heating, Ventilating, And Air Conditioning	
TIVAC	ricating, ventilating, And All Conditioning	
<u> </u>		
IRGWB	Impact Resistant Gypsum Wall Board	
ILO	In Lieu Of	
INSTR	Instructions	
INSUL	Insulated or Insulation	
INT	Interior	
J JNT		
JNT	Joint	
LHB	Lockable Hose Bibb	
בווט	LOOKADIC I 103C DIDD	
M		
MAX	Maximum	
MFR	Manufacturer	
MO	Masonry Opening	
MECH	Mechanical	
MEMBR	Membrane	
MICRO	Microwave	
MIN	Minimum	
MISC	Miscellaneous	
MRDW	Moisture Resistant Dry Wall	
MRGWB	Moisture-Resistant Gypsum Wall Board	

Mortar Number Nominal Opposite Hand Opening Ounce PCC Pre-Cast Concrete PLUMB Plumbing PLAM Plastic Laminate PLUMB Plumbing PLYWD Plywood P&SH Pole & Shelves / Shelf PREFIN Prefinished PT Pressure Treated PNT Paint or Painted PVC Polyvinyl Chloride Rubber Base RB Rubber Base RBR Rubber RC Rain Chain RCP Reflected Ceiling Plan RD Roof Drain REF Refrigerator REINF Reinforced REQD Required RM Room RO Rough Opening



SYMBOL KEY - - - - - (A) DOOR NUMBER - SEE DOOR SCHEDULE SEE STRUCTURAL DRAWINGS. WINDOW TYPE - SEE WINDOW SCHEDULE **ROOM** NAME ROOM NAME & NUMBER **ELEVATION TAG** NEW DOOR - SEE DOOR SCHEDULE EXISTING DOOR - SEE DOOR SCHEDU SECTION TAG INTERIOR ELEVATION TAG DRAWING TITLE I.E. ELEVATION ON SHEET A400 DETAILS 1, 2, 3, 4 DETAIL TAG I.E. DETAIL 1 ON SHEET A500 WALL TAG + 8'-0" **HEIGHT TAG** T.O. FOUND. = SPOT ELEVATION MARKER

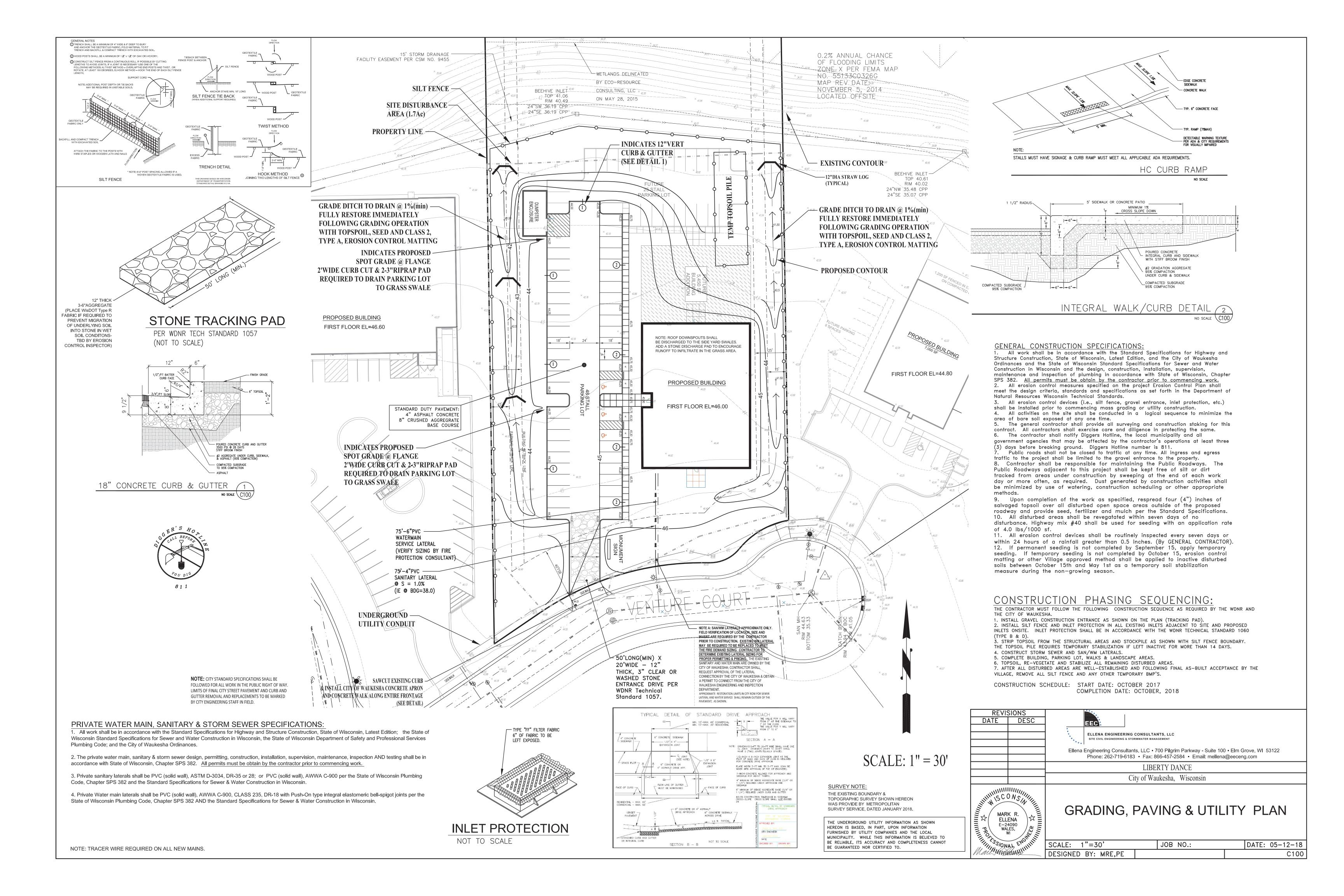
PERSPECTIVES USED TO CONVEY GENERAL LOOK OF THE DESIGN.

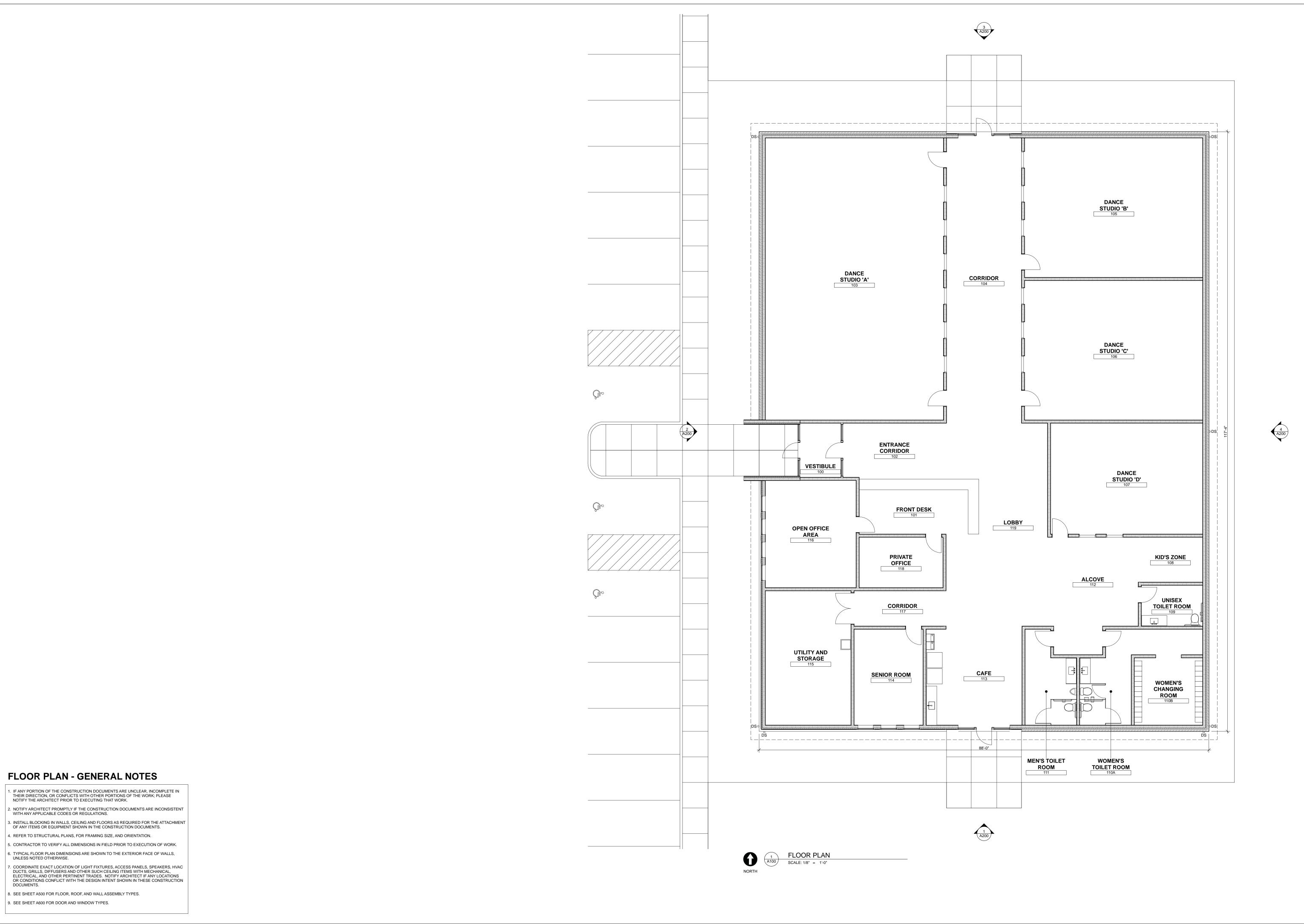
SEE SUBSEQUENT DRAWINGS FOR DETAILS AND DIMENSIONS.

SHE	EET INDEX
ID	NAME
G100	COVER SHEET
C100	GRADING, PAVING & UTILITY PLAN
	FIRST FLOOR PLAN
A100	111011201112111

DRAWING ISSUE CITY PLAN COMMISSION

PROJECT# **COVER SHEET**







DRAWING ISSUE CITY PLAN COMMISSION 05.14.18

PROJECT#

FIRST FLOOR PLAN



waukee, Wisconsin 53213 (414) 291-0772 phone ww.galbraithcarnahan.com

CONSULTANT

LIBERIY DANCE CENIE

DRAWING ISSUE DATE
CITY PLAN COMMISSION 05.14.18

PROJECT # 18.07

EXTERIOR ELEVATIONS

A200