# LIBERTY DANCE CENTER

**VENTURE COURT** WAUKESHA, WI 53189



# CONTACT INFORMATION

# **OWNER:**

TWO BROTHERS HOLDINGS, LLC 3127 RIVER VALLEY ROAD WAUKESHA, WI 53189

# **GENERAL CONTRACTOR: DUFFEK CONSTRUCTION**

WAUKESHA, WI 53187 [262] 444-2270

MIKE DUFFEK mduffek@duffekconstruction.com

# **ARCHITECT:**

PO BOX 854

GALBRAITH CARNAHAN ARCHITECTS 6528 WEST NORTH AVENUE MILWAUKEE, WI 53213 [414] 291-0772

> BRANDON REINKE bmr@galbraithcarnahan.com

# **CIVIL ENGINEER:**

ELLENA ENGINEERING CONSULTANTS, LLC 700 PILGRIM PARKWAY, SUITE 100 ELM GROVE, WI 53122 [262] 719-6183

> MARK ELLENA, PE Mellena@eeceng.com

# STRUCTURAL ENGINEER:

SPIRE ENGINEERING INCORPORATED 600 WEST VIRGINIA STREET, SUITE 102 MILWAUKEE, WI 53204 [414] 278-9200

> AL RENTMEESTER, PE bjg@spireengineer.com

# **ABBREVIATIONS**

Acoustic Ceiling Tile Area Drain
Above Finished Floor ALUM Aluminum
ANOD Anodized
APPROX Approximately BES BLKG BLKHD BRG BSMT BT BYND BO BOT Bank Equipment Supplie Blocking Bulkhead Bearing Basement Base Tile Beyond Bottom Of Bottom CABT CIP CHNL CJ CL Cabinet
Cast In Place
Channel
Control Joint
Closet
Ceiling
Clear
Construction Manager CL Closet
CLG Ceiling
CLR Clear
CM Construction Ma
CMU Concrete Mason
COL Column
COMPR Compressible
CONC Concrete
CONC BLK Concrete Block
CONT Continuous
CONTR Contractor
CPT Carpet
CRS Course
CT Ceramic Tile
CTB Ceramic Tile Bas
CTYD Courtyard Concrete Masonry Unit Column Compressible

Contractor
Carpet
Course
Ceramic Tile
Ceramic Tile Base

Demolish or Demolition Dimension
Dimensions
Dispenser
Down
Door
Drawer
Downspout
Detail Drawing Expansion Joint Elevation Elevator or Elevation Ethylene Propylene Diene M-Class (Roofing) Existing To Remain EXIST Existing
EXP Expansion
EXP JT Expansion Joint Floor Drain or Fire Department FEC Fire Extinguisher Cabinet
FIN FLR Finished Floor Fixture
Floor
Flashing
Filled Metal
Face Of
Footing

EQ ETR

Gauge Galvanized GALV GB GWB Gypsum Wall Board HC Hollow Core
HDWD Hardwood
HDR Header
HI High
HM Hollow Metal
HORIZ Horizontal
HP High Point
HR Hour
HT Height HT Height
HRDBD Hardboard HVAC Heating, Ventilating, And Air Conditioning IRGWB Impact Resistant Gypsum Wall Board In Lieu Of Instructions Insulated or Insulation MAX Maximum
MFR Manufacturer
MO Masonry Ope
MECH Mechanical
MEMBR Membrane Manufacturer Masonry Opening MICRO Microwave Miscellaneous

MRDW Moisture Resistant Dry Wall

MRGWB Moisture-Resistant Gypsum Wall Board

Not In Contract Opposite Hand Opening Ounce PLUMB Plumbing
PLAM Plastic Laminate PLUMB Plumbing PLYWD Plywood Pole & Shelves / Shelf PREFIN Prefinished
PT Pressure Treated Paint or Painted Polyvinyl Chloride Rubber Base Rubber Rain Chain Reflected Ceiling Plan RD Roof Drain
REF Refrigerator
REINF Reinforced
REQD Required
RM Room
RO Rough Openin WD Wood WDW Window Rough Opening

Metal Mortar

Number Nominal

Sheet Flooring Similar Specified OR Specification Sprinkler or Speaker Stainless Steel Stain Sound Transmission Coefficient Steel Structure or Structural Tongue And Groove
Telephone
Toilet
Top Of
Top Of Concrete
Top Of Steel
Toilet Paper Dispenser Underside Vinyl Composition Tile Vertical Verify In Field Vision Panel

# SYMBOL KEY - — - — - —( A ) DOOR NUMBER - SEE DOOR SCHEDULE SEE STRUCTURAL DRAWINGS. WINDOW TYPE - SEE WINDOW SCHEDULE **ROOM** NAME ROOM NAME & NUMBER **ELEVATION TAG** NEW DOOR - SEE DOOR SCHEDULE EXISTING DOOR - SEE DOOR SCHEDULE SECTION TAG INTERIOR ELEVATION TAG DRAWING TITLE I.E. ELEVATION ON SHEET A400 DETAILS 1, 2, 3, 4 I.E. DETAIL 1 ON SHEET A500 WALL TAG + 8'-0" T.O. FOUND. = SPOT ELEVATION MARKER **HEIGHT TAG**

# SHEET INDEX ID NAME G100 COVER SHEET C100 GRADING, PAVING & UTILITY PLAN L100 LANDSCAPE CONCEPT PLAN L101 LANDSCAPE PLAN E100 SITE LIGHTING PHOTOMETRIC PLAN

DRAWING ISSUE CITY PLAN COMMISSION - A 05.14.18 CITY PLAN COMMISSION - B 07.09.18

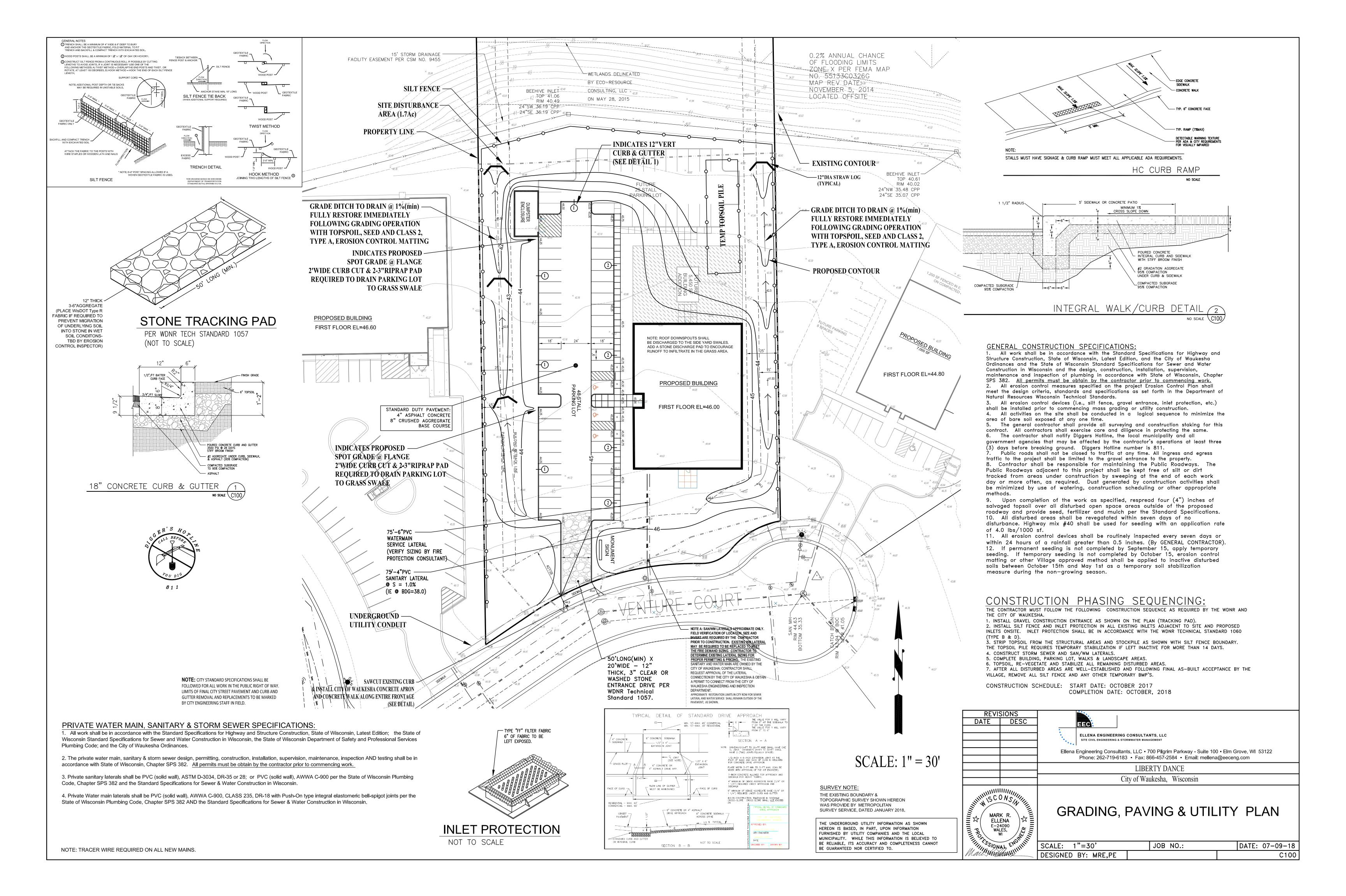
PROJECT#

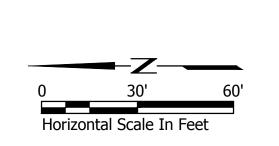
**COVER SHEET** 


E200 LIGHT FIXTURE SPECIFICATION SHEET

A100 FLOOR PLAN

A200 EXTERIOR ELEVATIONS







Suras a. Rewofinsh



# LANDSCAPE CONCEPT PLAN

STATISTICS OF SCAPES

LANDSCAPE DEVELOPMENT FOR LIBERTY DANCE CENTER VENTURE COURT WAUKESHA, WI 53189

LANDSCAPE ARCHITECTURE

DRAWN BY:

DATE: 06/11/2018

REVISED:

SCALE: 1"=30'-0"

**SHEET:** *L100* 

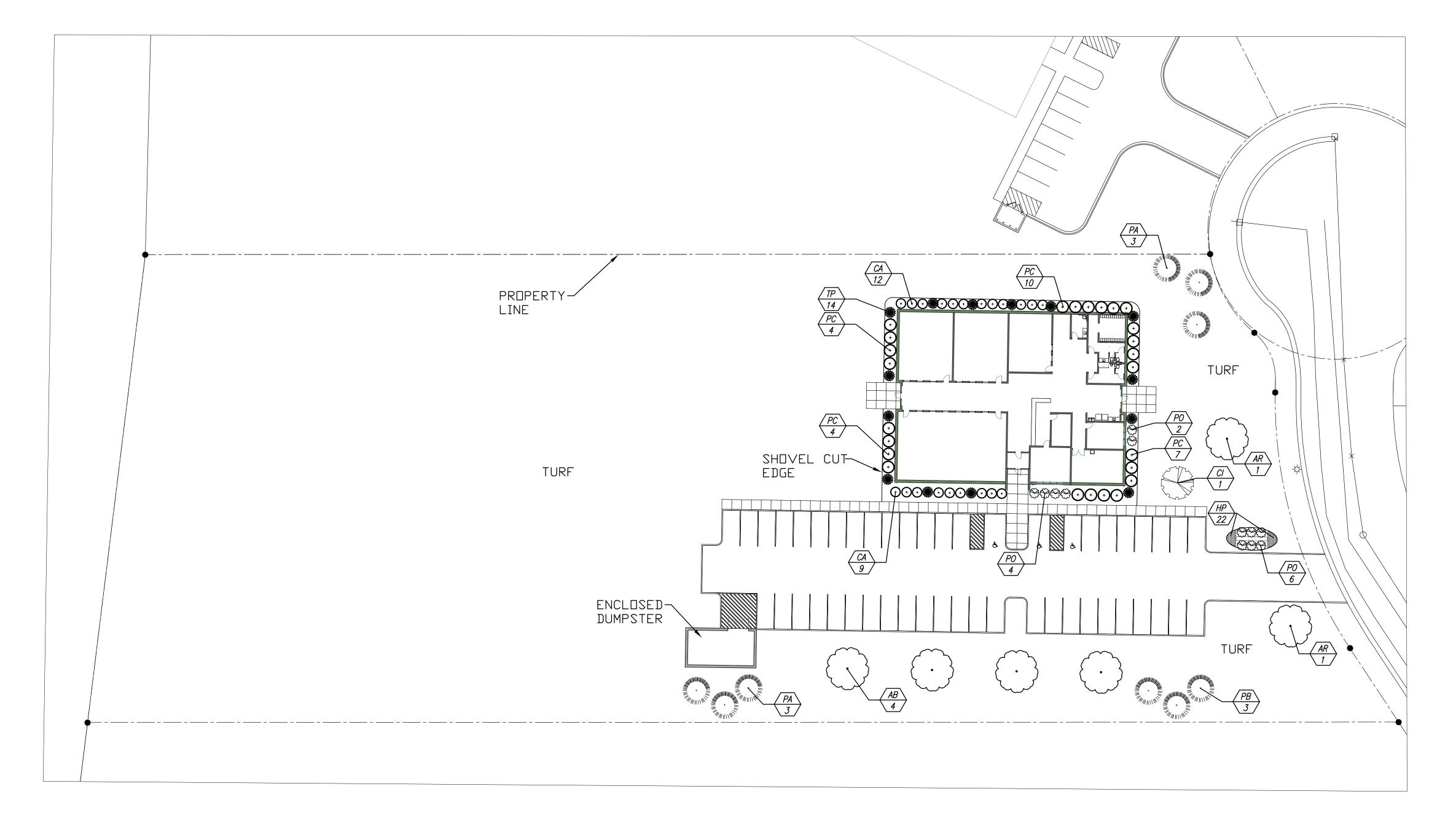
TREES
ON THE MOVE
5611 S. Calhoun Road
New Berlin, WI 53151

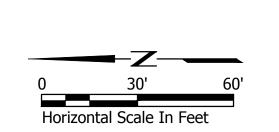
Phone: (262) 679-5200

treesonthemove.com



Plar	nt Schedule					
Key	Botanical Name	Common Name	Qty.	Size	Root	Spacing
DECI	DUOUS TREES					
ΑB	Acer x freemanii Jeffersred 'Autumn Blaze'	Autumn Blaze Maple	4	2.5" Cal.	B&B	as shown
AR	Acer platanoides 'Royal Red'	Royal Red Maple	2	2.5" Cal.	B&B	as shown
CI	Crataegus crusgalli var. Inermis	Thornless Cockspur Hawthorn	1	2 " Cal.	B&B	as shown
EVEF	RGREEN TREES					
РΑ	Picea abies	Norway Spruce	6	6' High	B&B	as shown
ΡВ	Pinus strobus	Eastern White Pine	3	6' High	B&B	as shown
TP	Thuja occidentalis 'Holmstrup'	Dwarf Arborvitae	14	4' High	B&B	as shown
DECI	DUOUS SHRUBS					
CA	Cornus alba 'Baihalo'	Ivory Halo Dogwood	21	18" High	Container	5.5' o.c.
PC	Physocarpus opulifolius 'Coppertine'	Coppertina Ninebark	25	24" High	Container	5' o.c.
РΟ	Physocarpus opulifolius 'Little Devil'	Little Devil Ninebark	12	18" High	Container	5' o.c.
PERI	NNIALS					
HR	Hemerocallis 'Happy Returns'	Happy Returns Daylily	22	1 Gal.	Container	18" o.c.







Served a. Rewofinsh



LANDSCAPE PLAN

Sample Capes

LANDSCAPE DEVELOPMENT FOI LIBERTY DANCE CENTER VENTURE COURT WAUKESHA, WI 53189

LANDSCAPE ARCHITECTURE

DRAWN BY:

DATE: 06/11/2018

REVISED:

SCALE: 1"=30'-0"

SHEET: <u>[101</u>

TREES
ON THE MOVE
5611 S. Calhoun Road
New Berlin, WI 53151

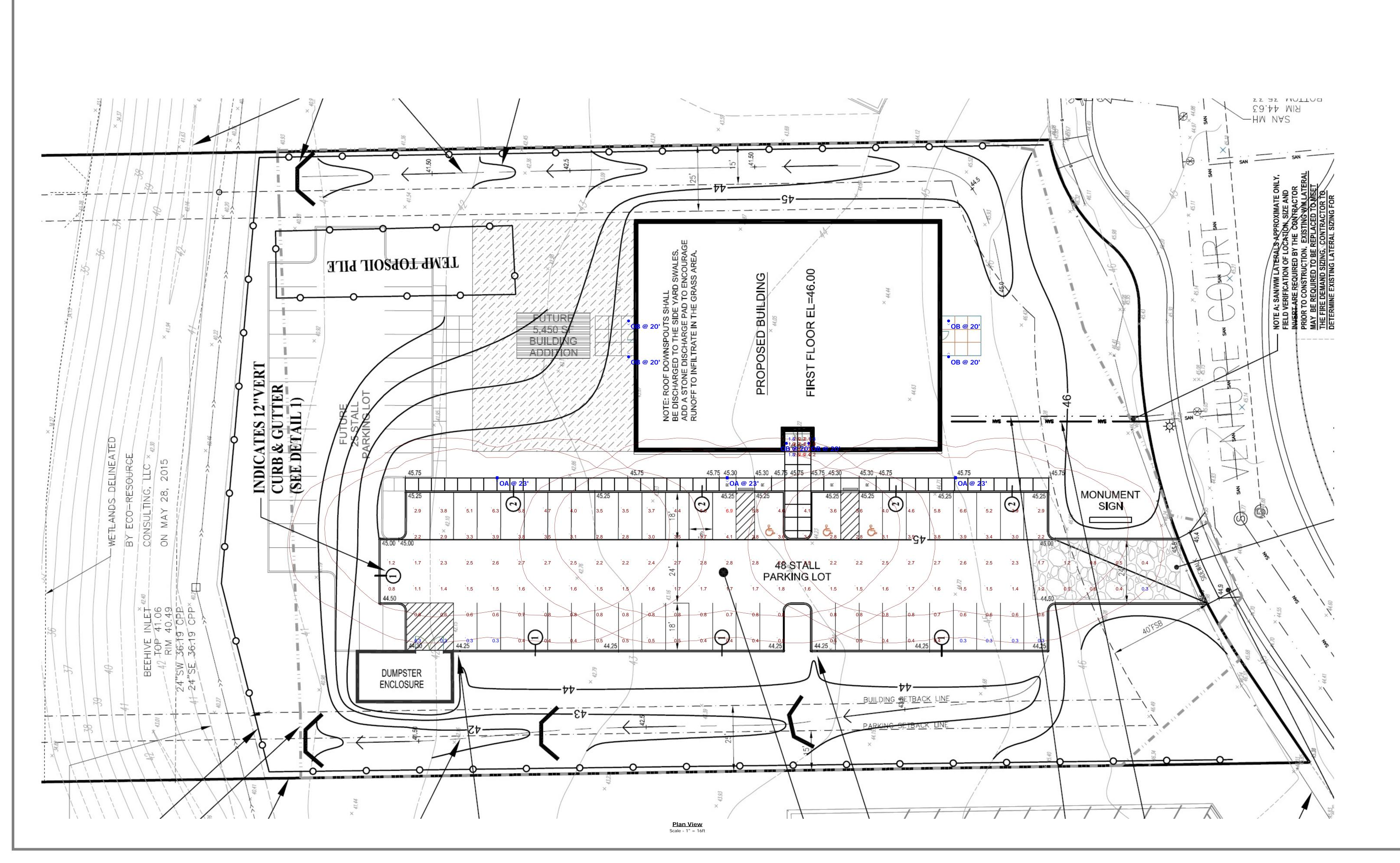
Phone: (262) 679-5200 treesonthemove.com

Note

Pole Fixtures = 23' AFG
(20' Pole + 3' Base)

FC Measured at 0' AFG

Symbol	Label	Quantity	Manufacturer	Catalog Number	Description	Lamp	Number Lamps	Filename	Lumens Per Lamp	Light Loss Factor	Wattage
$\hat{\Box}$	OA	3	RAB LIGHTING INC.	ALED-CMB1_150W-20P	CAST FINNED METAL HOUSING, 6 CIRCUIT BOARDS EACH WITH 1 LED, MOLDED PLASTIC REFLECTOR WITH SPECULAR FINISH AND 1 APERTURE PER LED, CLEAR FLAT GLASS LENS IN CAST WHITE PAINTED METAL LENS FRAME.	5000K LED	6	ALED-CMB1_150W- -20P.ies	2805	0.95	155.2
ô	ОВ	6	WAC LIGHTING	DS-WD05-FC-CC-BZ	Tube Architectural - Color Changing	LED	2	DS-WD05-FC-CC- WT.IES	841	0.95	53.566





	RAB
Project:	Type: OA
Prepared By:	Date:
Driver Info	LED Info

8W and 150W specification-grade area lights with IES Type III distribution, offered n combination with poles. For use in roadway, general parking and other area ghting applications where a larger pool of lighting is required.	Efficiency:	97
Color: Bronze		

Standard for Specifications for the Chromaticity of

located near the side of the area, allowing the light to

Fixture: Construction

project outward and fill the area.

Maximum Ambient Temperature:

Effective Projected Area:

lock to mount fixture with ease.

Tempered glass lens

IP Rating:

IES Classification:

# Technical Specifications Color Uniformity:

Fixture Quantity: 1 qty of ALED3T150/D10/WS2 Fixture: Listings

#### UL Listing: Suitable for wet locations as a downlight DLC Listed:

This product is on the Design Lights Consortium (DLC) The Type III distribution is ideal for roadway, general Qualified Products List and is eligible for rebates from parking and other area lighting applications where a DLC Product Code: PHQG1YES

#### IESNA LM-79 & LM-80 Testing: RAB LED luminaires and LED components have been tested by an independent laboratory in accordance

with IESNA LM-79 and LM-80. Dark Sky Approved: The International Dark Sky Association has approved this product as a full cutoff, fully shielded luminaire

#### Fixture: LED Characteristics Lifespan: 100,000-hour LED lifespan based on IES LM-80

results and TM-21 calculations Multi-dhip, high-output, long-life LEDs

#### Color Consistency: 7-step MacAdam Ellipse binning to achieve consistent fixture-to-fixture color

Color Stability: LED color temperature is warrantied to shift no more Adaptor plate included as a standard. Easy slide and than 200K in CCT over a 5 year period

OA

Driver Info		LED Info	
Type:	Constant Current	Watts:	150W
120V:	1.31A	Color Temp:	5000K
208V:	0.80A	Color Accuracy:	71 CRI
240V:	0.69A	L70 Lifespan:	100000
277V:	0.60A	Lumens:	16839
Input Watts:	155W	Efficacy:	108LPW
Efficiency:	97%		

## Reflector: RAB's range of CCT (Correlated Color Temperature) Specular vacuum-metallized polycarbonate follows the guidelines of the American National

Solid State Lighting (SSL) Products, ANSI C78.377-High-temperature silicone gaskets Finish: Formulated for high-durability and long lasting color

# Green Technology: larger pool of lighting is required. It is intended to be

Polyester powder coat finish formulated without the use of VOCs or toxic heavy metals. For use on LEED Buildings: IDA Dark Sky Approval means that this fixture can be used to achieve LEED Credits for Light Pollution

Mercury and UV-free. RoHS compliant components.

Suitable for use in 40°C (104°F) ambient temperatures	used to achieve LEED Gredits for Light Pollution Reduction
Cold Weather Starting:	Fixture: Electrical
Minimum starting temperature is -40°C (-40°F)	Drivers:
Thermal Management:	Two Drivers, Constant Current, Class 2, 2000mA, 100-
Superior thermal management with external "Air-Flow"	277V, 50-60Hz, Power Factor 99%

THD: 6% at 120V, 11.3% at 277V

Ingress Protection rating of IP66 for dust and water Universal mounting arm compatible for hole spacing patterns from 1" to 5 1/2" center to center. Round Pole

Need help? Tech help line: (888) RAB-1 000 Email: sales@rabweb.com Website: www.rabweb.com Copyright © 2018 RAB Lighting Inc. All Rights Reserved Note: Specifications are subject to change at any time without notice

# ALED-CMB1/150W-20P

Max Wind (MPH):

110 MPH

Technical Specifications (continued) Fixture: Optical Base Dimension: BUG Rating: Bronze powder coating B1 U0 G2 Poles: Other Fixture: Other Warranty: RAB warrants that our LED products will be free from defects in materials and workmanship for a period of five (5) years from the date of delivery to the end user, Gauge: including coverage of light output, color stability, driver 11 performance and fixture finish. Wall Thickness: Replacement: Replaces 400W Metal Halide Shaft Size: Poles: Listings CSA Listed: Hand Hole Dimensions: Suitable for wet locations 3" x 5" Poles: Construction Bolt Circle: Shaft: 81/2" Other 46,000 p.s.i. minimum yield.

Dimensions

Need help? Tech help line: (888) RAB-1000 Email: sales@rabweb.com Website: www.rabweb.com Copyright © 2018 RAB Lighting Inc. All Rights Reserved Note: Specifications are subject to change at any time without notice

RAB

Shipping Protection: All poles are shipped in individual corrugated cartons to prevent finish damage Terms of Sale: Pole Terms of Sale is available . Anchor Bolt: Construction

may be able to manufacture this product to be

compliant with the Buy American Act (BAA). Please

contact customer service to request a quote for the

Anchor Bolt: Galvanized anchor bolts and galvanized hardware and anchor bolt template. All bolts have a 3" hook. Anchor Bolt Templates:

WARNING Template must be printed on 11" x 17" sheet for actual size. CHECK SCALE BEFORE USING. Templates shipped with anchor bolts and available.

Shipping: Hand Holes: All components ship separately Reinforced with grounding lug and removable cover Buy American Act Compliance: Base Plates: RAB values USA manufacturing! Upon request, RAB

Features

EZ-SITE™ Area Light & Pole Combos Buy area lights and poles together and save! Square Drilled Poles - 15 ft, 20 ft or 25 ft Anch or Bolt Kit Included

product to be made BAA compliant.

Page 2 of 2

#### WAC LIGHTING TUBE ARCHITECTURAL DS-WD05

# Color Changing LED Wall Mounts

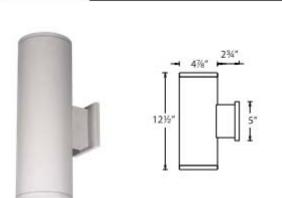
Full color gamut control through gradients of saturated

Tunable White (CCT) Range: 1650-8000K

Bluetooth control via ilumenight™ iOS App

High performance LED wall mounted light

· Solid die cast aluminum construction



Fixture Type: Catalog Number Location:

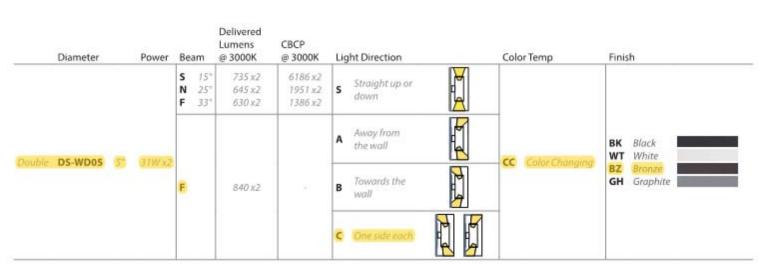
Responsible Lighting®

PRODUCT DESCRIPTION Universal voltage 120V - 277V, 50/60Hz The latest LED, Bluetooth, and DMX technology for precise color selection in an appealing cylindrical profile. Perfect for accent and wall DMX512-A, Bluetooth v4.0. Configured with ilumenight™ iOS App wash lighting. Available in various light distribution and beam angle Dimming: 100%-1% in CCT & Color via DMX or Bluetooth control Light Source: High output 2 Step MacAdam Ellipse LEDs, 90+ CRI

> Rated life of 50,000 hours at L70 Electrostatically powder coated white, black, bronze and graphite

Standards: IP65 rated, ETL & cETL wet location listed

Temperature: -40°F to 104°F (-40°C to 40°C)



DS-WD05-\_\_-CC-\_\_

colors from 1-100%

5 year warranty

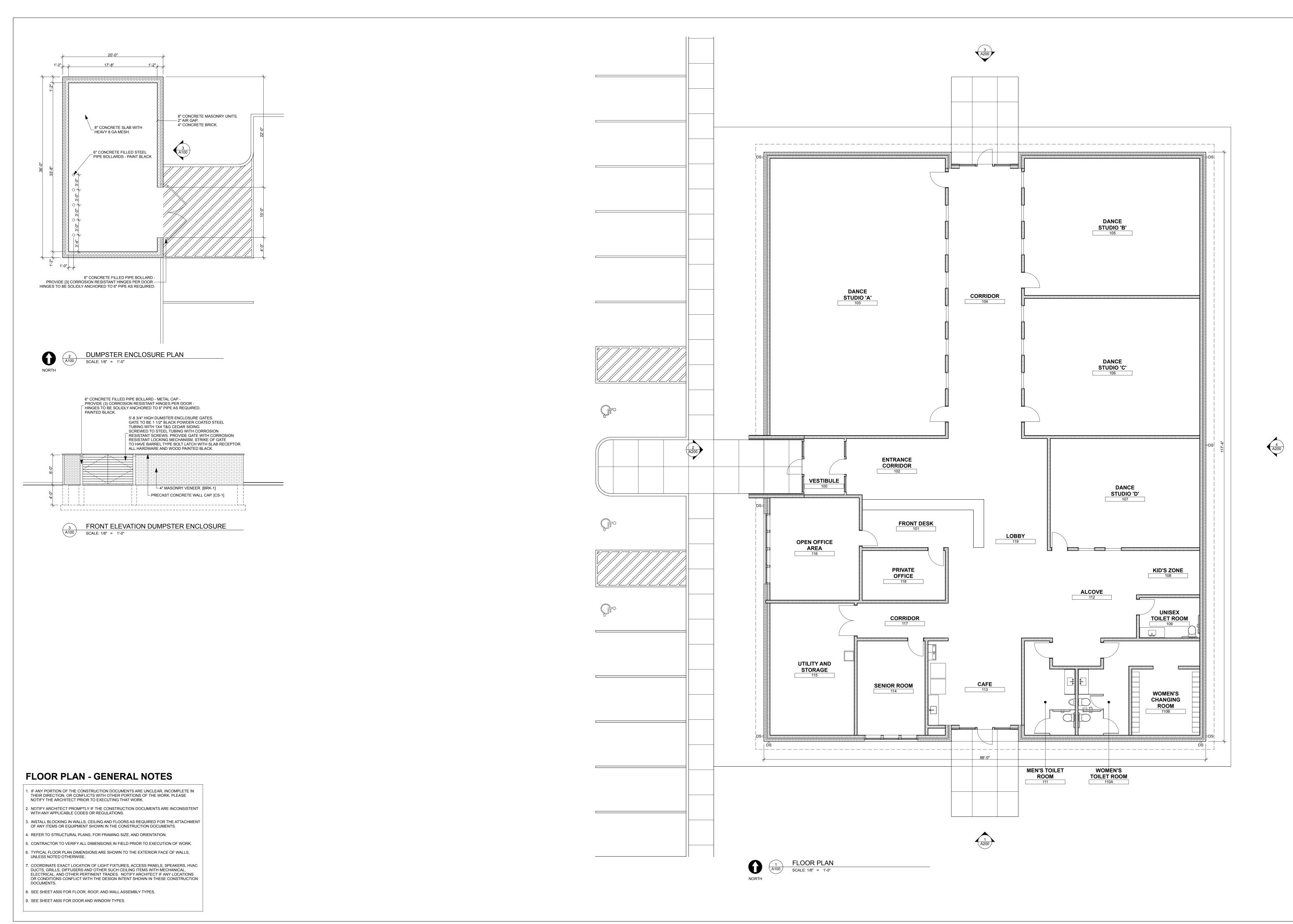
Example: DS-WD05-FA-CC-GH

waclighting.com	Headquarters/Eastern Distribution Center	Central Distribution Center	Western Distribution Center
Phone (800) 526.2588	44 Harbor Park Drive	1600 Distribution Ct	1750 Archibald Avenue
Fax (800) 526.2585	Port Washington, NY 11050	Lithia Springs, GA 30122	Ontario, CA 91760

WAC Lighting retains the right to modify the design of our products at any time as part of the company's continuous improvement program. NOV 2017

6/19/2018 Scale Not to Scale Drawing No.

Summary





DRAWING ISSUE CITY PLAN COMMISSION - A 05.14.18 CITY PLAN COMMISSION - B 07.09.18

PROJECT#

FLOOR PLAN



w.galbraithcarnahan.com

DANORT OFINE COURT WAUKESHA, WI 53189

DRAWING ISSUE DATE
CITY PLAN COMMISSION - A 05.14.18
CITY PLAN COMMISSION - B 07.09.18

ROJECT # 18.07

EXTERIOR ELEVATIONS

A200