

1 PROPOSED 1\_3 12" = 1'-0"



SEH

Building a Better World for All of Us®

Owner
Carisch, Inc.
681 East Lake Street, Suite 262
Wayzata, Minnesota 55391
952.475.4953
Architect
Brian Cooley, AIA
Short Elliott Hendrickson, Inc.
159 North Jackson Street, Suite 106
Milwaukee, Wisconsin 53202-6169
414.465.1200
Landscape Architect
Short Elliott Hendrickson, Inc.
6808 Odana Road, Suite 2000
Madison, Wisconsin 53719-1137
608.620.6199

Civil Engineer
Short Elliott Hendrickson, Inc.
501 Maple Avenue
Delafield, Wisconsin 53018
262.646.6855

Structural Engineer

XXX

Contact: Patrick Reynolds

STREET

Milwaukee, Wisconsin 53XXX

414.XXX.XXXX

Interiors:
Charter House Holdings, LLC
200 North Franklin
Zeeland, Michigan 49464
616.399.6000

Signs:
Persona - Sign Up Company
700 21st Street Southwest
PO Box 210

Watertown, South Dakota 57201
800.843.9888

General Contractor
Contact: Mike Miksich
Briohn Building Corporation
3885 N. Brookfield Road, Suite 200
Brookfield, Wisconsin 53045
262.790.0500

Arby's - Waukesha

This drawing is an instrument of service and shall remain the property of SEH, Inc. This drawing and the concepts and ideas contained herein shall not be used, reproduced, revised, or retained without the express written approval of SEH, Inc.

Submission or distribution of this drawing to meet official or regulatory requirements or for other purposes in connection with the project is not be construed as publication in derogation of any of the rights of SEH, Inc.

SEH Project Checked By
Drawn By

Project Status

Revision Issue

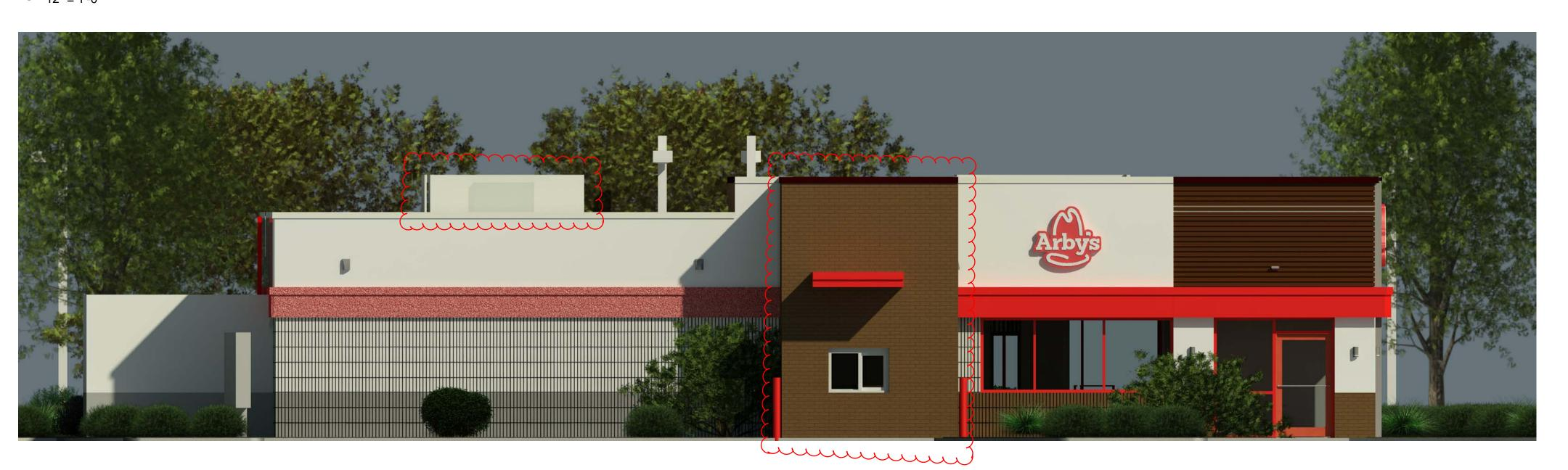
... 2000.,

PROPOSED

AR2.0







SEH

Building a Better World for All of Us®

Owner
Carisch, Inc.
681 East Lake Street, Suite 262
Wayzata, Minnesota 55391
952.475.4953

Architect
Brian Cooley, AIA
Short Elliott Hendrickson, Inc.
159 North Jackson Street, Suite 106
Milwaukee, Wisconsin 53202-6169
414.465.1200
Landscape Architect

Landscape Architect
Short Elliott Hendrickson, Inc.
6808 Odana Road, Suite 2000
Madison, Wisconsin 53719-1137
608.620.6199
Civil Engineer

<u>Civil Engineer</u>
Short Elliott Hendrickson, Inc.
501 Maple Avenue
Delafield, Wisconsin 53018
262.646.6855

Structural Engineer
XXX
Contact: Patrick Reynolds
STREET
Milwaukee, Wisconsin 53XXX
414.XXX.XXXX
Interiors:
Charter House Holdings, LLC
200 North Franklin
Zeeland, Michigan 49464
616.399.6000

Signs:
Persona - Sign Up Company
700 21st Street Southwest
PO Box 210
Watertown, South Dakota 57201
800.843.9888
General Contractor
Contact: Mike Miksich
Briohn Building Corporation
3885 N. Brookfield Road, Suite 200
Brookfield, Wisconsin 53045

Arby's - Waukesha

This drawing is an instrument of service and shall remain the property of SEH, Inc. This drawing and the concepts and ideas contained herein shall not be used, reproduced, revised, or retained without the express written approval of SEH, Inc.

Submission or distribution of this drawing to meet official or regulatory requirements or for other purposes in connection.

Submission or distribution of this drawing to meet official or regulatory requirements or for other purposes in connection with the project is not be construed as publication in derogation of any of the rights of SEH, Inc.

Checked By

Drawn By MRC
Project Status Issue Date

Rev. # Description

PROPOSED ELEVATIONS

AR2.1

South Elevation
12" = 1'-0"







Accent Uplight - See Cut Sheets Accent Light - See Cut Sheets Brick / Dryvit

#### REMOVE EXISTING EXTERIOR LIGHTING. REMOVE EXISTING AWNINGS. REMOVE INTERIOR FINISHES, FIXTURES AND EQUIPMENT IN DINING ROOM. REMOVE PLUMBING FIXTURES AND ACCESSORIES IN RESTROOMS.

DEMOLITION KEYED NOTES 🗵

REMOVE COUNTERTOP. MODIFY KNEEWALL AS REQUIRED. TRENCH FLOOR AS REQUIRED TO RELOCATED SODA DISPENSER IN DINING ROOM AND DRIVE THRU.

DISCONNECT PLUMBING AND ELECTRICAL CONNECTIONS PRIOR TO REMOVAL. TRENCH FLOOR AS REQUIRED TO EXTEND ELECTRICAL FEED TO SUB-PANEL IN NEW PRODUCTION COUNTER. REUSE EXISTING WINDOW FRAMES. PREPARE FOR NEW FINISH AND GLAZING.

VERIFY WITH OWNER. VERIFY SCOPE OF WORK IN KITCHEN AND BACK OF HOUSE WITH OWNER. RELOCATE UTILITIES AS REQUIRED FOR NEW LAYOUT. CAP ALL ABANDONED

UTILITIES. DRIVE THRU WINDOW TO BE REPLACE WINDOW. VERIFY SIZE AND INSTALL REQUIREMENTS OF NEW WINDOW UNIT.

NOT USED. REMOVE BEVERAGE AND CONDIMENT COUNTER. CAP ALL ABANDONED

REMOVE EXISTING DOOR, FRAME AND CASING. REPLACE WITH STYLE AND TYPE SPECIFIED IN DECOR DRAWINGS AND COMPLIANT WITH APPLICABLE CODES. REUSE EXISTING VESTIBULE DOORS. PREPARE FOR NEW FINISH.

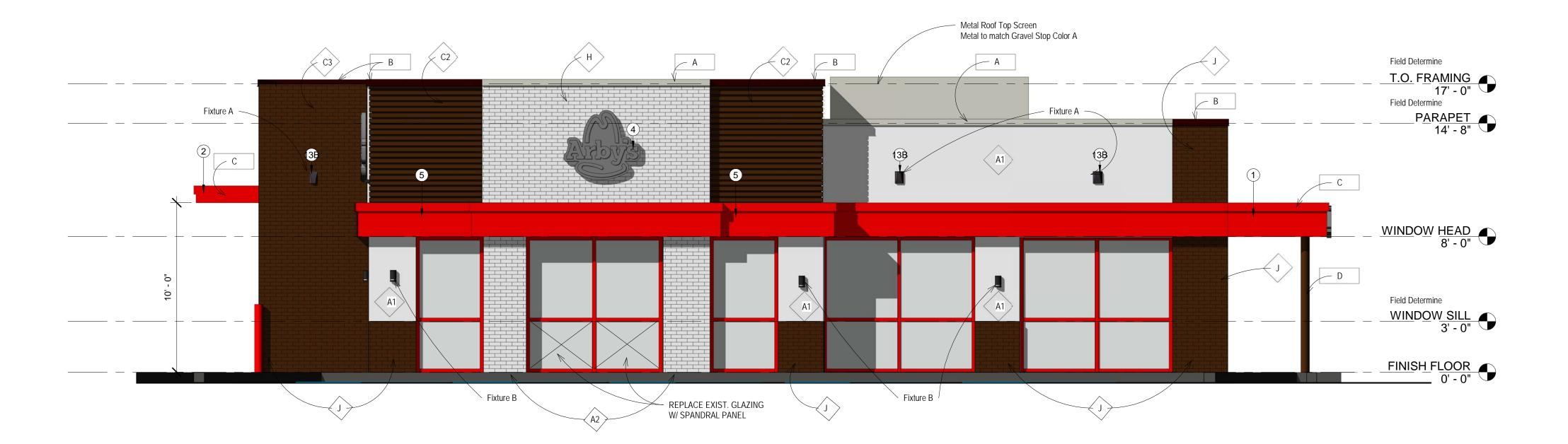
REUSE REAR DOOR. PREPARE FOR NEW FINISH. REMOVE EXISTING EIFS AND TRIM. PREPARE WALL STRUCTURE TO RECEIVE NEW FINISH.

REMOVE LOW WALL. REMOVE FLOOR FINISHES. PREPARE TO RECEIVE NEW FINISHES AS

SCHEDULED.

REMOVE WALL FINISHES. PREPARE WALL FOR NEW FINISHES AS SCHEDULED.

DEMOLITION KEYED NOTES <sup>1</sup> 1/4" = 1'-0" Field Determine T.O. FRAMING 17' - 0" Field Determine PARAPET - 8" 2 2 WINDOW HEAD Field Determine WINDOW SILL 1 EXISTING - EAST ELEVATION 1/4" = 1'-0"



MARK	MANUFACTURER	DESCRIPTION	NOTES	
Á1>	DRYVIT	EFIS WALL SYSTEM	COLOR: ARBY081030 TEXTURE: STANDARD	
A2>	NOT USED			
B	NOT USED			
(C1)	DRYVIT	EFIS WALL SYSTEM	COLOR: ARBY081030 TEXTURE: STANDARD	
C2>	DRYVIT	EFIS WALL SYSTEM WITH V-GROOVE REVEAL AT 4" O.C.	COLOR: ARBY081030 TEXTURE: STANDARD	
<u>C3</u>	DRYVIT	EFIS WALL SYSTEM WITH V-GROOVE REVEAL AT 8" O.C.	COLOR: ARBY081030 TEXTURE: STANDARD	
D	SHERWIN WILLIAMS	SW #6869 STOP	SATIN FINISH	
E	NOT USED			
F	SHERWIN WILLIAMS	SW #7024 FUNCTIONAL GRAY	SATIN FINISH	
G	SHERWIN WILLIAMS	SW #2808 ROCKWOOD DARK BROWN	SATIN FINISH	
H	COUNTY MATERIALS	BRICK - HERITAGE COLLECTION	WHITE	
J	COUNTY MATERIALS	BRICK - HERITAGE COLLECTION	SABLE	
K	SHERWIN WILLIAMS	SW #7005 PURE WHITE	SATIN FINISH	
METALS				
А	EXCEPTIONAL METALS/DURO-LAST	TWO-PIECE SNAP-ON METAL COPINGREGAL WHITE / DURO-LAST #SR70/TE87	FOR USE WITH DURO-LAST ROOFING SYSTEM DETAIL FA3110	
В	EXCEPTIONAL METALS/ DURO-LAST	TWO-PIECE SNAP-ON METAL COPING DARK BRONZE / DURO-LAST #SR26/TE84	FOR USE WITH DURO-LAST ROOFING SYSTEM DETAIL FA3110	
С	PRE-FABRICATED CANOPY/BAND	PRODUCT CODE: 9940-30198R PRODUCT NAME: FC SD RAL 3000 FLAME RE	ED .	
D	PRE-FABRICATED POST	PRODUCT CODE: 9840-80957R PRODUCT NAME: FC SD RAL 8017 CHOC. BR	ROWN	
NOTES:	T ALL EXPOSED METER	S, SERVICE ENTRANCES, GAS PIPE, ROOF ACC	ESS LADDER, ETC. TO	

4. ALL EXTERIOR GLAZING TO BE 1" INSULATED GLAZING 5. BASIS OF DESIGN FOR THE EFIS WALL SYSTEM IS DRYVIT OUTSULATION PLUS MD. EFIS WALL SYSTEM IS 2" THICK UNLESS NOTED OTHERWISE. INSTALL EFIS PRODUCT IN STRICT ACCORDANCE WITH MANUFACT.

SPECIFICATIONS AND DETAILS 6. SIGNAGE IS SHOWN FOR REFERENCE ONLY. FINAL SIZE, LOCATION AND QUANTITY TO BE DETERMINED BY SIGNAGE VENDOR, SIGNAGE VENDOR SHALL PERMIT ALL SIGNS UNDER SEPARATE COVER.

FINISH SCHEDULE

# DESIGN NOTES ®

THE FOLLOWING ARE THE PROTOTYPICAL SCOPE OF WORK NOTES FOR THE REMODELING OF YOUR STORE INTO THE REQUIRED INSPIRE IMAGE.

FRANCHISES ARE TO REFER TO THE SECTION SCOPE OF WORK PREPARED BY THEIR OPERATIONS CONSULTANT FOR THE SCOPE OF WORK "SPECIFIC" TO THEIR STORE.

1. INSTALL CANOPY/ACCENT BAND AT 8'-0" A.F.F.

CENTER DRIVE THRU CANOPY ON DRIVE THRU WINDOW

INSTALL RED EIFS ACCENT BAND AT 8'-0" A.F.F.

INSTALL ARBY'S HAT SIGN ON ACCENT BAND, CENTER.

INSTALL ARBY'S LETTERSET IN WHITE CENTERED ON CANOPY.

INSTALL BRICK PATTERNED EIFS:

a. ON FRONT OF BUILDING, ALIGN WITH JAMB OF MIDDLE WINDOW BELOW, b. EXTEND TO BOTTOM OF WALL, ON BOTH SIDES OF FIRST WINDOW,

c. WRAP CORNER OF BUILDING AND EXTEND TO FIRST WINDOW ON MAIN ENTERANCE SIDE OF BUILDING.

d. USE WHITE METAL COPING AT TOP OF WALL. INSTALL BROWN EIFS WITH 4" O.C. V-GROOVES:

a. ON FRONT OF BUILDING FROM EDGE OF BRICK PATTERNED EIFS TO THE CORNER OF THE BUILDING, b. ON SIDE OF BUILDING FROM THE CORNER TO THE DRIVE THRU BUMP-OUT,

c. ABOVE THE ACCENT BAND ONLY, d. USE BROWN METAL COPING AT TOP OF WALL.

INSTALL BROWN EIFS WITH 8" O.C. V-GROOVES AT THE DRIVE THRU BUMP-OUT. USE BROWN METAL COPING AT TOP OF WALL.

12. PATCH AND REPAIR EXISTING EIFS AND PAINT WHITE. REPLACE EIFS AS REQUIRED.

13. INSTALL WALL MOUNTED UPLIGHT FIXTURE A. AT 12'-0" O.C., AT 11'-6" AFF.

B. AT 11'-6" AFF. C. AT 1'-6" AFF.

DESIGN NOTES 1/4" = 1'-0"

14. INSTALL NEW DRIVE THRU WINDOW. VERIFY STYLE WITH OWNER.

<u>Owner</u> Carisch, Inc. 681 East Lake Street, Suite 262 Wayzata, Minnesota 55391 952.475.4953 <u>Architect</u> Brian Cooley, AIA Short Elliott Hendrickson, Inc. 159 North Jackson Street, Suite 106 Milwaukee, Wisconsin 53202-6169 414.465.1200

Building a Better World

for All of Us®

608.620.6199 Civil Engineer Short Elliott Hendrickson, Inc. 501 Maple Avenue Delafield, Wisconsin 53018 262.646.6855

Madison, Wisconsin 53719-1137

Landscape Architect Short Elliott Hendrickson, Inc. 6808 Odana Road, Suite 2000

Structural Engineer Contact: Patrick Reynolds STREET Milwaukee, Wisconsin 53XXX 414.XXX.XXXX Interiors: Charter House Holdings, LLC 200 North Franklin Zeeland, Michigan 49464

616.399.6000 Signs: Persona - Sign Up Company 700 21st Street Southwest PO Box 210 Watertown, South Dakota 57201 800.843.9888

General Contractor Contact: Mike Miksich Briohn Building Corporation 3885 N. Brookfield Road, Suite 200 Brookfield, Wisconsin 53045

Waukesha **Arby's** 

This drawing is an instrument of service and shall remain the property of SEH, Inc. This drawing and the concepts and ideas contained herein shall not be used, reproduced, revised, or retained without the express written approval of Submission or distribution of this drawing to meet official or regulatory requirements or for other purposes in connection with the project is not be construed as publication in

derogation of any of the rights of SEH, Inc. Checked By MRC Drawn By

Project Status Issue Date

Revision Issue

Description

EXTERIOR ELEVATIONS

## DEMOLITION KEYED NOTES 🗵

- REMOVE EXISTING EXTERIOR LIGHTING.
   REMOVE EXISTING AWNINGS.
- REMOVE EXISTING AWNINGS.
   REMOVE INTERIOR FINISHES, FIXTURES AND EQUIPMENT IN DINING ROOM.
   REMOVE PLUMBING FIXTURES AND ACCESSORIES IN RESTROOMS.
- 5. REMOVE COUNTERTOP. MODIFY KNEEWALL AS REQUIRED.
  5. TRENCH FLOOR AS REQUIRED TO RELOCATED SODA DISPENSER IN DINING
- ROOM AND DRIVE THRU.

  7. DISCONNECT PLUMBING AND ELECTRICAL CONNECTIONS PRIOR TO REMOVAL.

  TRENCH FLOOR AS REQUIRED TO EXTEND ELECTRICAL FEED TO SUB-PANEL IN
- NEW PRODUCTION COUNTER.

  8. REUSE EXISTING WINDOW FRAMES. PREPARE FOR NEW FINISH AND GLAZING.
- VERIFY WITH OWNER.
  . VERIFY SCOPE OF WORK IN KITCHEN AND BACK OF HOUSE WITH OWNER.
- RELOCATE UTILITIES AS REQUIRED FOR NEW LAYOUT. CAP ALL ABANDONED UTILITIES.
- 10. DRIVE THRU WINDOW TO BE REPLACE WINDOW. VERIFY SIZE AND INSTALL REQUIREMENTS OF NEW WINDOW UNIT.
- NOT USED.
   REMOVE BEVERAGE AND CONDIMENT COUNTER. CAP ALL ABANDONED
- UTILITIES.
  REMOVE EXISTING DOOR, FRAME AND CASING. REPLACE WITH STYLE AND TYPE SPECIFIED IN DECOR DRAWINGS AND COMPLIANT WITH APPLICABLE CODES.
- REUSE EXISTING VESTIBULE DOORS. PREPARE FOR NEW FINISH.
   REUSE REAR DOOR. PREPARE FOR NEW FINISH.
   REMOVE EXISTING EIFS AND TRIM. PREPARE WALL STRUCTURE TO RECEIVE
- NEW FINISH. 17. REMOVE LOW WALL.
- REMOVE FLOOR FINISHES. PREPARE TO RECEIVE NEW FINISHES AS
- 19. REMOVE WALL FINISHES. PREPARE WALL FOR NEW FINISHES AS SCHEDULED.

# DEMOLITION KEYED NOTES 1/4" = 1'-0"





MARK	MANUFACTURER	DESCRIPTION	NOTES		
A1>	DRYVIT	EFIS WALL SYSTEM	COLOR: ARBY081030 TEXTURE: STANDARD		
A2	NOT USED				
В	NOT USED				
C1>	DRYVIT	EFIS WALL SYSTEM	COLOR: ARBY081030 TEXTURE: STANDARD		
C2>	DRYVIT	EFIS WALL SYSTEM WITH V-GROOVE REVEAL AT 4" O.C.  COLOR: ARBY081030 TEXTURE: STANDARD			
<u>C3</u>	DRYVIT	EFIS WALL SYSTEM WITH V-GROOVE REVEAL AT 8" O.C.	COLOR: ARBY081030 TEXTURE: STANDARD		
D	SHERWIN WILLIAMS	SW #6869 STOP	SATIN FINISH		
E	NOT USED				
F	SHERWIN WILLIAMS	SW #7024 FUNCTIONAL GRAY	SATIN FINISH		
G	SHERWIN WILLIAMS	SW #2808 ROCKWOOD DARK BROWN	SATIN FINISH		
H	COUNTY MATERIALS	BRICK - HERITAGE COLLECTION	WHITE		
J	COUNTY MATERIALS	BRICK - HERITAGE COLLECTION	SABLE		
K	SHERWIN WILLIAMS	SW #7005 PURE WHITE	SATIN FINISH		
METALS					
А	EXCEPTIONAL METALS/DURO-LAST	TWO-PIECE SNAP-ON METAL COPINGREGAL WHITE / DURO-LAST #SR70/TE87	FOR USE WITH DURO-LAST ROOFING SYSTEM DETAIL FA3110		
В	EXCEPTIONAL METALS/ DURO-LAST	TWO-PIECE SNAP-ON METAL COPING DARK BRONZE / DURO-LAST #SR26/TE84	FOR USE WITH DURO-LAST ROOFING SYSTEM DETAIL FA3110		
С	PRE-FABRICATED CANOPY/BAND	PRODUCT CODE: 9940-30198R PRODUCT NAME: FC SD RAL 3000 FLAME RE	D		
D	PRE-FABRICATED POST	PRODUCT CODE: 9840-80957R PRODUCT NAME: FC SD RAL 8017 CHOC. BR	OWN		
MATCI 2. MAKE 3. ALUMI 4. ALL EX 5. BASIS 2" THI	H ADJACENT EXTERIO SURE THAT WALL WE NUM STOREFRONT TO KTERIOR GLAZING TO OF DESIGN FOR THE CK UNLESS NOTED OT FICATIONS AND DETA	EPS AND FLASHING ARE INSTALLED CORRECTL' D BE DARK BRONZE. REFER TO SUCCESSOR LIG BE 1" INSULATED GLAZING EFIS WALL SYSTEM IS DRYVIT OUTSULATION PL THERWISE. INSTALL EFIS PRODUCT IN STRICT A ILS	Y. DO NOT BLOCK WEEPS. CENSING SCOPE OF WORK.  LUS MD. EFIS WALL SYSTEM IS		

FINISH SCHEDULE

1/4" = 1'-0"

# DESIGN NOTES ®

THE FOLLOWING ARE THE PROTOTYPICAL SCOPE OF WORK NOTES FOR THE REMODELING OF YOUR STORE INTO THE REQUIRED INSPIRE IMAGE.

FRANCHISES ARE TO REFER TO THE SECTION SCOPE OF WORK PREPARED BY THEIR OPERATIONS CONSULTANT FOR THE SCOPE OF WORK "SPECIFIC" TO THEIR STORE.

- INSTALL CANOPY/ACCENT BAND AT 8'-0" A.F.F.
- 2. CENTER DRIVE THRU CANOPY ON DRIVE THRU WINDOW.
- 3. INSTALL RED EIFS ACCENT BAND AT 8'-0" A.F.F.
- 4. INSTALL ARBY'S HAT SIGN ON ACCENT BAND, CENTER.
- 5. INSTALL ARBY'S LETTERSET IN WHITE CENTERED ON CANOPY.
- INSTALL BRICK PATTERNED EIFS:
  - a. ON FRONT OF BUILDING, ALIGN WITH JAMB OF MIDDLE WINDOW BELOW,
    b. EXTEND TO BOTTOM OF WALL, ON BOTH SIDES OF FIRST WINDOW,
    c. WRAP CORNER OF BUILDING AND EXTEND TO FIRST WINDOW ON MAIN ENTERANCE SIDE OF BUILDING.
- d. USE WHITE METAL COPING AT TOP OF WALL.
- INSTALL BROWN EIFS WITH 4" O.C. V-GROOVES:

  a. ON FRONT OF BUILDING FROM EDGE OF BRICK PATTERNED EIFS TO THE CORNER OF THE BUILDING,

b. ON SIDE OF BUILDING FROM THE CORNER TO THE DRIVE THRU BUMP-OUT,

- c. ABOVE THE ACCENT BAND ONLY, d. USE BROWN METAL COPING AT TOP OF WALL.
- 9. INSTALL BROWN EIFS WITH 8" O.C. V-GROOVES AT THE DRIVE THRU BUMP-OUT. USE BROWN METAL COPING AT TOP OF WALL.
- 2. PATCH AND REPAIR EXISTING EIFS AND PAINT WHITE. REPLACE EIFS AS REQUIRED.
- INSTALL WALL MOUNTED UPLIGHT FIXTURE
  A. AT 12'-0" O.C., AT 11'-6" AFF.
  B. AT 11'-6" AFF.

C. AT 1'-6" AFF.

14. INSTALL NEW DRIVE THRU WINDOW. VERIFY STYLE WITH OWNER.

DESIGN NOTES 1/4" = 1'-0" SEH

Building a Better World for All of Us®

<u>Owner</u> Carisch, Inc. 681 East Lake Street, Suite 262 Wayzata, Minnesota 55391 952.475.4953 <u>Architect</u> Brian Cooley, AIA Short Elliott Hendrickson, Inc. 159 North Jackson Street, Suite 106 Milwaukee, Wisconsin 53202-6169 414.465.1200 Landscape Architect Short Elliott Hendrickson, Inc. 6808 Odana Road, Suite 2000 Madison, Wisconsin 53719-1137 608.620.6199

Civil Engineer
Short Elliott Hendrickson, Inc.
501 Maple Avenue
Delafield, Wisconsin 53018
262.646.6855

Structural Engineer
XXX
Contact: Patrick Reynolds
STREET
Milwaukee, Wisconsin 53XXX
414.XXX.XXXX
Interiors:
Charter House Holdings, LLC

Charter House Holdings, LLC 200 North Franklin Zeeland, Michigan 49464 616.399.6000
Signs:
Persona - Sign Up Company

700 21st Street Southwest PO Box 210 Watertown, South Dakota 57201 800.843.9888

General Contractor
Contact: Mike Miksich
Briohn Building Corporation
3885 N. Brookfield Road, Suite 200
Brookfield, Wisconsin 53045

Arby's - Waukesha

This drawing is an instrument of service and shall remain the property of SEH, Inc. This drawing and the concepts and ideas contained herein shall not be used, reproduced, revised, or retained without the express written approval of SEH, Inc.

Submission or distribution of this drawing to meet official or

regulatory requirements or for other purposes in connection with the project is not be construed as publication in derogation of any of the rights of SEH, Inc.

SEH Project 145888
Checked By BC
Drawn By MRC

Project Status Issue Date

Revision Issue

Description

EXTERIOR ELEVATIONS

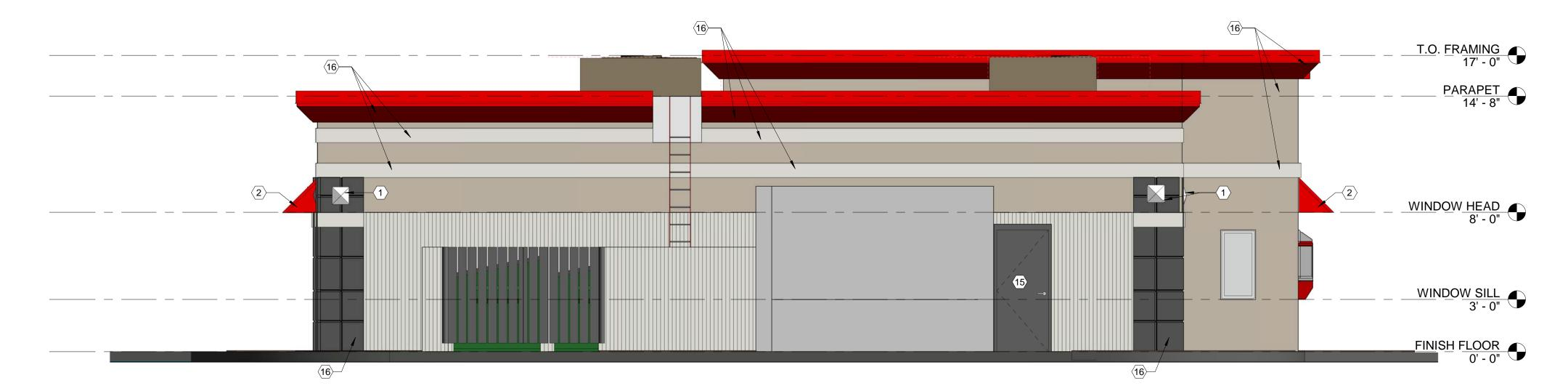
A1.2

#### DEMOLITION KEYED NOTES 🗵

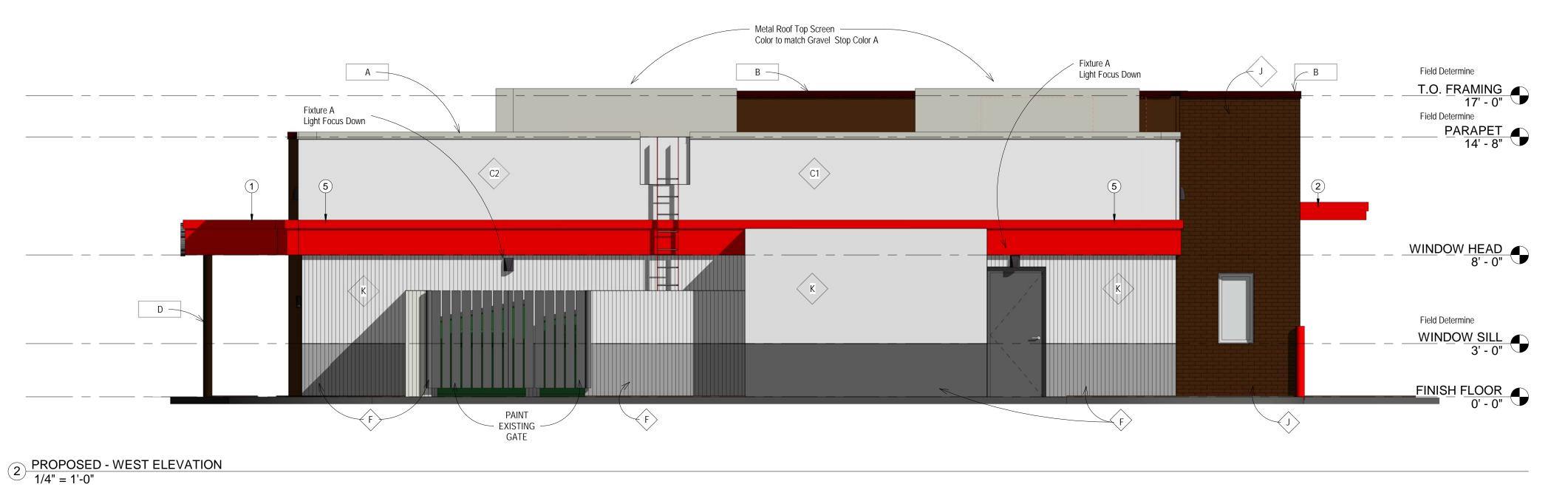
- REMOVE EXISTING EXTERIOR LIGHTING. REMOVE EXISTING AWNINGS.
- REMOVE INTERIOR FINISHES, FIXTURES AND EQUIPMENT IN DINING ROOM. REMOVE PLUMBING FIXTURES AND ACCESSORIES IN RESTROOMS. REMOVE COUNTERTOP. MODIFY KNEEWALL AS REQUIRED.
- TRENCH FLOOR AS REQUIRED TO RELOCATED SODA DISPENSER IN DINING ROOM AND DRIVE THRU.
- DISCONNECT PLUMBING AND ELECTRICAL CONNECTIONS PRIOR TO REMOVAL. TRENCH FLOOR AS REQUIRED TO EXTEND ELECTRICAL FEED TO SUB-PANEL IN NEW PRODUCTION COUNTER.
- REUSE EXISTING WINDOW FRAMES. PREPARE FOR NEW FINISH AND GLAZING. VERIFY WITH OWNER. VERIFY SCOPE OF WORK IN KITCHEN AND BACK OF HOUSE WITH OWNER.
- RELOCATE UTILITIES AS REQUIRED FOR NEW LAYOUT. CAP ALL ABANDONED DRIVE THRU WINDOW TO BE REPLACE WINDOW. VERIFY SIZE AND INSTALL
- REQUIREMENTS OF NEW WINDOW UNIT.
- NOT USED. REMOVE BEVERAGE AND CONDIMENT COUNTER. CAP ALL ABANDONED
- REMOVE EXISTING DOOR, FRAME AND CASING. REPLACE WITH STYLE AND TYPE SPECIFIED IN DECOR DRAWINGS AND COMPLIANT WITH APPLICABLE CODES.
- REUSE EXISTING VESTIBULE DOORS. PREPARE FOR NEW FINISH. REUSE REAR DOOR. PREPARE FOR NEW FINISH.
- REMOVE EXISTING EIFS AND TRIM. PREPARE WALL STRUCTURE TO RECEIVE
- NEW FINISH. REMOVE LOW WALL.
- REMOVE FLOOR FINISHES. PREPARE TO RECEIVE NEW FINISHES AS
- REMOVE WALL FINISHES. PREPARE WALL FOR NEW FINISHES AS SCHEDULED.

DEMOLITION KEYED NOTES

✓ 1/4" = 1'-0"



1 EXISTING - WEST ELEVATION 1/4" = 1'-0"



MARK	MANUFACTURER	DESCRIPTION	NOTES	
(A1)	DRYVIT	EFIS WALL SYSTEM	COLOR: TEXTURE:	ARBY081030 STANDARD
A2	NOT USED			
B	NOT USED			
<u>C1</u>	DRYVIT	EFIS WALL SYSTEM	COLOR: TEXTURE:	ARBY081030 STANDARD
C2>	DRYVIT	EFIS WALL SYSTEM WITH V-GROOVE REVEAL AT 4" O.C.	COLOR: TEXTURE:	ARBY081030 STANDARD
<u>C3</u>	DRYVIT	EFIS WALL SYSTEM WITH V-GROOVE REVEAL AT 8" O.C.	COLOR: TEXTURE:	ARBY081030 STANDARD
D	SHERWIN WILLIAMS	SW #6869 STOP	SATIN FINISH	
E	NOT USED			
F	SHERWIN WILLIAMS	SW #7024 FUNCTIONAL GRAY	SATIN FINISH	
G	SHERWIN WILLIAMS	SW #2808 ROCKWOOD DARK BROWN	SATIN FINISH	
H	COUNTY MATERIALS	BRICK - HERITAGE COLLECTION	WHITE	
J	COUNTY MATERIALS	BRICK - HERITAGE COLLECTION	SABLE	
K	SHERWIN WILLIAMS	SW #7005 PURE WHITE	SATIN FINISH	

D POST

1. PAINT ALL EXPOSED METERS, SERVICE ENTRANCES, GAS PIPE, ROOF ACCESS LADDER, ETC. TO

PRODUCT NAME: FC SD RAL 8017 CHOC. BROWN

- MATCH ADJACENT EXTERIOR WALL SURFACE 2. MAKE SURE THAT WALL WEEPS AND FLASHING ARE INSTALLED CORRECTLY. DO NOT BLOCK WEEPS.
- 3. ALUMINUM STOREFRONT TO BE DARK BRONZE. REFER TO SUCCESSOR LICENSING SCOPE OF WORK. 4. ALL EXTERIOR GLAZING TO BE 1" INSULATED GLAZING
- 5. BASIS OF DESIGN FOR THE EFIS WALL SYSTEM IS DRYVIT OUTSULATION PLUS MD. EFIS WALL SYSTEM IS 2" THICK UNLESS NOTED OTHERWISE. INSTALL EFIS PRODUCT IN STRICT ACCORDANCE WITH MANUFACT.
- 6. SIGNAGE IS SHOWN FOR REFERENCE ONLY. FINAL SIZE, LOCATION AND QUANTITY TO BE DETERMINED

1/4" = 1'-0"

### DESIGN NOTES ®

THE FOLLOWING ARE THE PROTOTYPICAL SCOPE OF WORK NOTES FOR THE REMODELING OF YOUR STORE INTO THE REQUIRED INSPIRE IMAGE.

FRANCHISES ARE TO REFER TO THE SECTION SCOPE OF WORK PREPARED BY THEIR OPERATIONS CONSULTANT FOR THE SCOPE OF WORK "SPECIFIC" TO THEIR STORE.

- INSTALL CANOPY/ACCENT BAND AT 8'-0" A.F.F.
- CENTER DRIVE THRU CANOPY ON DRIVE THRU WINDOW.
- INSTALL RED EIFS ACCENT BAND AT 8'-0" A.F.F.
- INSTALL ARBY'S HAT SIGN ON ACCENT BAND, CENTER.
- INSTALL ARBY'S LETTERSET IN WHITE CENTERED ON CANOPY.
- INSTALL BRICK PATTERNED EIFS:
  - a. ON FRONT OF BUILDING, ALIGN WITH JAMB OF MIDDLE WINDOW BELOW, b. EXTEND TO BOTTOM OF WALL, ON BOTH SIDES OF FIRST WINDOW, c. WRAP CORNER OF BUILDING AND EXTEND TO FIRST WINDOW ON MAIN ENTERANCE SIDE OF BUILDING.
    - d. USE WHITE METAL COPING AT TOP OF WALL.
- 7. INSTALL BROWN EIFS WITH 4" O.C. V-GROOVES: a. ON FRONT OF BUILDING FROM EDGE OF BRICK PATTERNED EIFS TO THE
  - CORNER OF THE BUILDING, b. ON SIDE OF BUILDING FROM THE CORNER TO THE DRIVE THRU BUMP-OUT, c. ABOVE THE ACCENT BAND ONLY, d. USE BROWN METAL COPING AT TOP OF WALL.
- INSTALL BROWN EIFS WITH 8" O.C. V-GROOVES AT THE DRIVE THRU BUMP-OUT. USE BROWN METAL COPING AT TOP OF WALL.
- 12. PATCH AND REPAIR EXISTING EIFS AND PAINT WHITE. REPLACE EIFS AS REQUIRED.
- INSTALL WALL MOUNTED UPLIGHT FIXTURE A. AT 12'-0" O.C., AT 11'-6" AFF. B. AT 11'-6" AFF.

C. AT 1'-6" AFF.

14. INSTALL NEW DRIVE THRU WINDOW. VERIFY STYLE WITH OWNER.

|METALS/DURU-LAST| WHITE / DURU-LAST #SR/U/TE8/ SYSTEM DETAIL FASTIO EXCEPTIONAL TWO-PIECE SNAP-ON METAL COPING DARK FOR USE WITH DURO-LAST ROOFING ─ | METALS/ DURO-LAST BRONZE / DURO-LAST #SR26/TE84 SYSTEM DETAIL FA3110 PRE-FABRICATED | PRODUCT CODE: 9940-30198R CANOPY/BAND PRODUCT NAME: FC SD RAL 3000 FLAME RED PRE-FABRICATED | PRODUCT CODE: 9840-80957R

NOTES:

- SPECIFICATIONS AND DETAILS
- BY SIGNAGE VENDOR, SIGNAGE VENDOR SHALL PERMIT ALL SIGNS UNDER SEPARATE COVER.

TINISH SCHEDULE

Waukesha **Arby's** 

> This drawing is an instrument of service and shall remain the property of SEH, Inc. This drawing and the concepts and ideas contained herein shall not be used, reproduced, revised, or retained without the express written approval of Submission or distribution of this drawing to meet official or

Building a Better World

for All of Us®

Carisch, Inc.

952.475.4953

414.465.1200 Landscape Architect Short Elliott Hendrickson, Inc. 6808 Odana Road, Suite 2000 Madison, Wisconsin 53719-1137

608.620.6199

Civil Engineer

262.646.6855 Structural Engineer

STREET

Interiors:

414.XXX.XXXX

200 North Franklin

616.399.6000 Signs:

PO Box 210

800.843.9888

General Contractor

Contact: Mike Miksich

Briohn Building Corporation

3885 N. Brookfield Road, Suite 200 Brookfield, Wisconsin 53045

501 Maple Avenue Delafield, Wisconsin 53018

Brian Cooley, AIA

681 East Lake Street, Suite 262

Wayzata, Minnesota 55391

Short Elliott Hendrickson, Inc.

Short Elliott Hendrickson, Inc.

Contact: Patrick Reynolds

Milwaukee, Wisconsin 53XXX

Charter House Holdings, LLC

Zeeland, Michigan 49464

Persona - Sign Up Company 700 21st Street Southwest

Watertown, South Dakota 57201

159 North Jackson Street, Suite 106 Milwaukee, Wisconsin 53202-6169

regulatory requirements or for other purposes in connection with the project is not be construed as publication in derogation of any of the rights of SEH, Inc. Checked By

MRC Drawn By Project Status Issue Date


Revision Issue

Description

EXTERIOR ELEVATIONS

A1.3

**DESIGN NOTES** / 1/4" = 1'-0"



Building a Better World for All of Us®

Carisch, Inc. 681 East Lake Street, Suite 262 Wayzata, Minnesota 55391 952.475.4953 Brian Cooley, AIA Short Elliott Hendrickson, Inc. 159 North Jackson Street, Suite 106 Milwaukee, Wisconsin 53202-6169 414.465.1200 Landscape Architect Short Elliott Hendrickson, Inc. 6808 Odana Road, Suite 2000 Madison, Wisconsin 53719-1137 608.620.6199

Civil Engineer Short Elliott Hendrickson, Inc. 501 Maple Avenue Delafield, Wisconsin 53018 262.646.6855

Contact: Patrick Reynolds STREET Milwaukee, Wisconsin 53XXX 414.XXX.XXXX Interiors: Charter House Holdings, LLC 200 North Franklin Zeeland, Michigan 49464

Persona - Sign Up Company 700 21st Street Southwest PO Box 210 Watertown, South Dakota 57201

General Contractor Contact: Mike Miksich Briohn Building Corporation 3885 N. Brookfield Road, Suite 200 Brookfield, Wisconsin 53045

Waukesha **Arby's** 

This drawing is an instrument of service and shall remain the property of SEH, Inc. This drawing and the concepts and ideas contained herein shall not be used, reproduced, revised, or retained without the express written approval of Submission or distribution of this drawing to meet official or regulatory requirements or for other purposes in connection

with the project is not be construed as publication in derogation of any of the rights of SEH, Inc.

MRC Issue Date

Project Status

Revision Issue

Description

EXTERIOR ELEVATIONS