

01 PROVIDE 2-HOUR SHAFT TERMINATION AT CEILING PER IBC 713.11

02 FIRE ALARM PULL STATION



MSI GENERAL CORPORATION OCONOMOWOC, WI 53066 PHONE: 262-367-3661 WWW.MSIGENERAL.COM SINGLE SOURCE RESPONSIBILITY

riangle Date Description 2017/09/18 DETAILED PROTOTYPE DRAWINGS



ALL WORK TO BE COMPLETED AS SHOWN AND IN

GENERAL MASTER SPECIFICATION.

ACCORDANCE WITH THE LATEST EDITION OF THE MSI

GENERAL NOTES

- FLOOR PLAN:
- A. RE: G0.10 FOR LEGENDS, SYMBOLS AND ABBREVIATIONS.
- B. RE: G0.20 FOR CODE ANALYSIS RELATED TO
- MULTIPLE DOORS INTO A SINGLE ROOM HAVE AN ALPHABETICAL DESIGNATION. RE: A10.10
- FOR DOOR SCHEDULE AND TYPES. D COORDINATE AND PROVIDE BLOCKING FOR MILLWORK AND ITEMS ATTACHED OR MOUNTED TO PARTITIONS OR CEILINGS.
- PARTITIONS ARE DIMENSIONED FROM FINISH FACE TO FINISH FACE, UNO. MAINTAIN DIMENSIONS MARKED "CLEAR". ALLOW FOR THICKNESSES AND MOUNTING OF FINISHES.
- RE: A9.00 FOR PARTITION TYPES G RE:A3.00 SERIES FOR ENLARGED PUBLIC/ BOH
- AND GUESTROOM PLANS. H FEC - RECESSED FIRE EXTINGUISHER CABINETS. PROVIDE RATED CABINETS WHEN
- INSTALLED IN RATED PARTITIONS. PROVIDE FLOOR NUMBER SIGNS ON DOORS WITHIN EACH STAIRWAY.
- PROVIDE FLOOR DRAINS AND WATER SUPPLY LINES AS REQUIRED FOR ALL PROPOSED EQUIPMENT. K COORDINATE WITH ELECTRICAL FOR SITE
- COORDINATE WITH IHG FOR APPROVAL OF MARKINGS FOR FLOOR-TO-CEILING WIINDOWS; GLASS WALLS AND GLASS DOORS.

KEY г – – – – – – – – –

L — — — — — ¬

NOT FOR
CONSTRUCTION

L _ _ _ J

	Project Name		
	avid™	hotel	

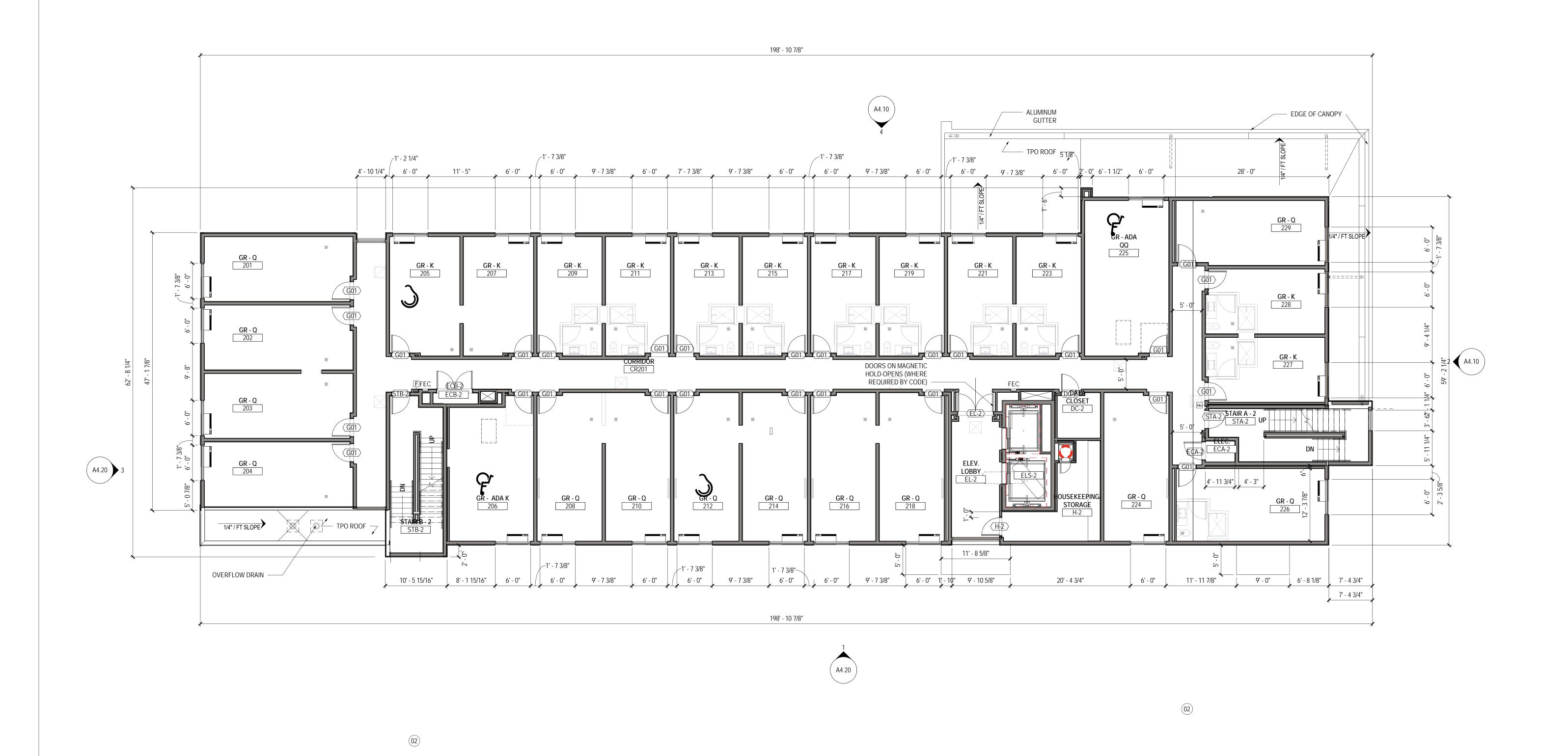
Project Number 05/13/19

Description LEVEL 01 - FLOOR PLAN

Scale 1/8" = 1'-0"

A2.01

LEVEL 01 - FLOOR PLAN SCALE: 1/8" = 1'-0"



LEVEL 02 - FLOOR PLAN

SCALE: 1/8" = 1'-0"

MSI GENERAL CORPORATION P.O. BOX 7 OCONOMOWOC, WI 53066 PHONE: 262-367-3661 WWW.MSIGENERAL.COM SINGLE SOURCE RESPONSIBILITY

2017/09/18 DETAILED PROTOTYPE DRAWINGS



ALL WORK TO BE COMPLETED AS SHOWN AND IN

GENERAL MASTER SPECIFICATION.

ACCORDANCE WITH THE LATEST EDITION OF THE MSI

GENERAL NOTES

- FLOOR PLAN:
- A. RE: G0.10 FOR LEGENDS, SYMBOLS AND ABBREVIATIONS.
- B. RE: G0.20 FOR CODE ANALYSIS RELATED TO
- C MULTIPLE DOORS INTO A SINGLE ROOM HAVE AN ALPHABETICAL DESIGNATION. RE: A10.10 FOR DOOR SCHEDULE AND TYPES.
- COORDINATE AND PROVIDE BLOCKING FOR MILLWORK AND ITEMS ATTACHED OR MOUNTED TO PARTITIONS OR CEILINGS.
- PARTITIONS ARE DIMENSIONED FROM FINISH FACE TO FINISH FACE, UNO. MAINTAIN DIMENSIONS MARKED "CLEAR". ALLOW FOR THICKNESSES AND MOUNTING OF FINISHES.
- RE: A9.00 FOR PARTITION TYPES G RE:A3.00 SERIES FOR ENLARGED PUBLIC/ BOH AND GUESTROOM PLANS.
- H FEC RECESSED FIRE EXTINGUISHER CABINETS. PROVIDE RATED CABINETS WHEN INSTALLED IN RATED PARTITIONS.
- PROVIDE FLOOR NUMBER SIGNS ON DOORS WITHIN EACH STAIRWAY. PROVIDE FLOOR DRAINS AND WATER SUPPLY LINES AS REQUIRED FOR ALL PROPOSED
- EQUIPMENT. K COORDINATE WITH ELECTRICAL FOR SITE LIGHTING.
- COORDINATE WITH IHG FOR APPROVAL OF MARKINGS FOR FLOOR-TO-CEILING WIINDOWS; GLASS WALLS AND GLASS DOORS.

KEY

L — — — — — ¬

NOT FOR CONSTRUCTION

L _ _ _ J

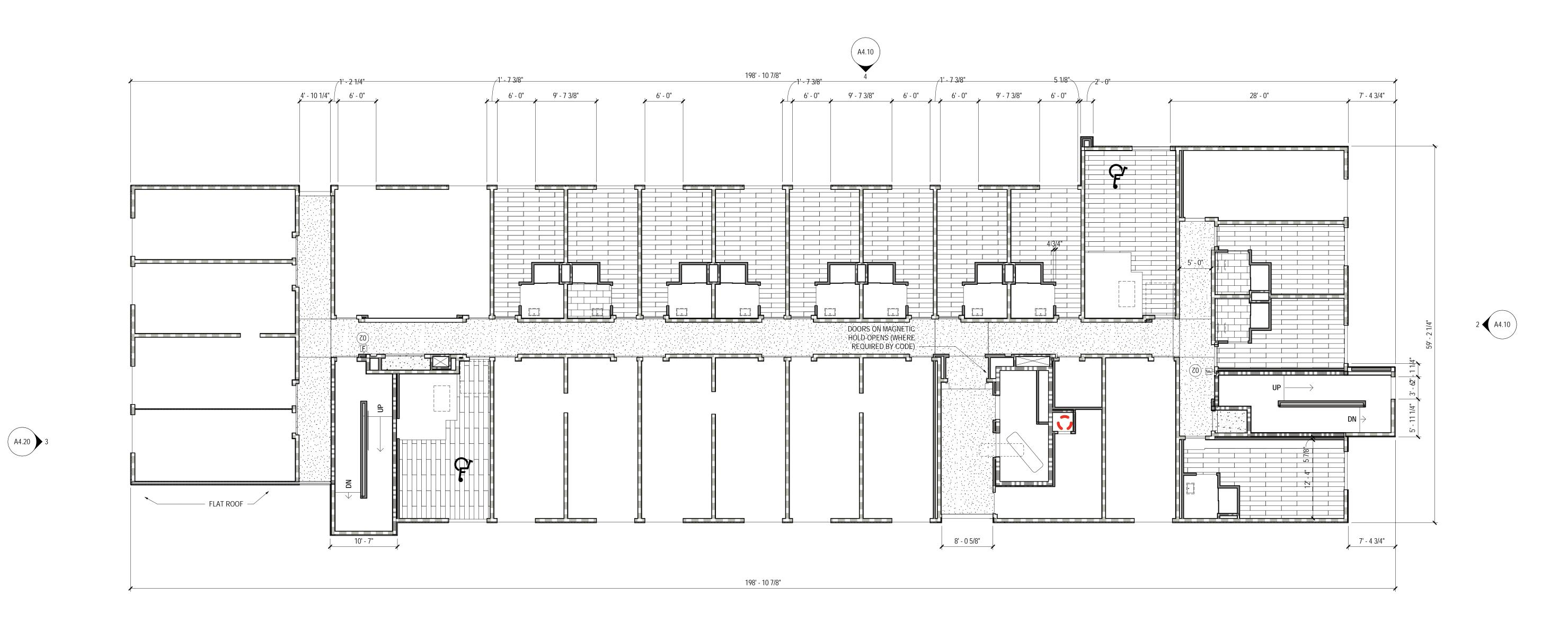
Project Name avid™ hotels

Project Number 05/13/19

Description LEVEL 02 - FLOOR PLAN

Scale 1/8" = 1'-0"

A2.02





MSI GENERAL CORPORATION P.O. BOX 7 OCONOMOWOC, WI 53066 PHONE: 262-367-3661 WWW.MSIGENERAL.COM SINGLE SOURCE RESPONSIBILITY

2017/09/18 DETAILED PROTOTYPE DRAWINGS



GENERAL NOTES

- FLOOR PLAN:
- A. RE: G0.10 FOR LEGENDS, SYMBOLS AND ABBREVIATIONS.
- B. RE: G0.20 FOR CODE ANALYSIS RELATED TO
- MULTIPLE DOORS INTO A SINGLE ROOM HAVE AN ALPHABETICAL DESIGNATION. RE: A10.10 FOR DOOR SCHEDULE AND TYPES. COORDINATE AND PROVIDE BLOCKING FOR
- MILLWORK AND ITEMS ATTACHED OR MOUNTED TO PARTITIONS OR CEILINGS. PARTITIONS ARE DIMENSIONED FROM FINISH FACE TO FINISH FACE, UNO. MAINTAIN
- DIMENSIONS MARKED "CLEAR". ALLOW FOR THICKNESSES AND MOUNTING OF FINISHES. RE: A9.00 FOR PARTITION TYPES
- G RE:A3.00 SERIES FOR ENLARGED PUBLIC/ BOH AND GUESTROOM PLANS.
- H FEC RECESSED FIRE EXTINGUISHER CABINETS. PROVIDE RATED CABINETS WHEN INSTALLED IN RATED PARTITIONS. PROVIDE FLOOR NUMBER SIGNS ON DOORS
- WITHIN EACH STAIRWAY. PROVIDE FLOOR DRAINS AND WATER SUPPLY LINES AS REQUIRED FOR ALL PROPOSED EQUIPMENT.
- K COORDINATE WITH ELECTRICAL FOR SITE LIGHTING. COORDINATE WITH IHG FOR APPROVAL OF MARKINGS FOR FLOOR-TO-CEILING WIINDOWS; GLASS WALLS AND GLASS DOORS.

KEY

L — — — — — ¬

GENERAL MASTER SPECIFICATION.

NOT FOR CONSTRUCTION

L _ _ _ J

Project Name avid™ hotels

Project Number

05/13/19 Description

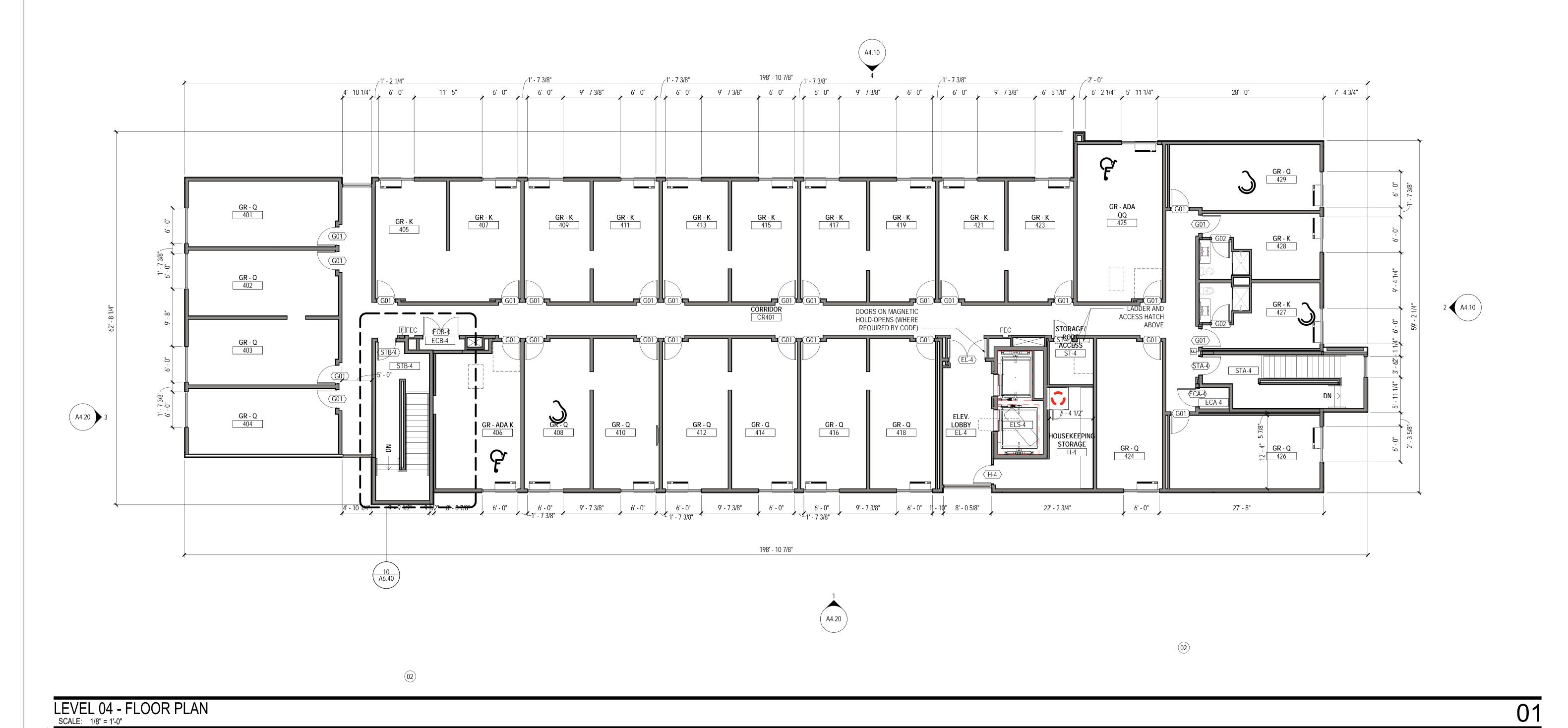
LEVEL 03 - FLOOR PLAN

Scale 1/8" = 1'-0"

A2.03

LEVEL 03 - FLOOR PLAN

SCALE: 1/8" = 1'-0"





MSI GENERAL CORPORATION
P.O. BOX 7
OCONOMOWOC, WI 53066
PHONE: 262-367-3661

WWW.MSIGENERAL.COM
SINGLE SOURCE RESPONSIBILITY

Date Description

2017/09/18 DETAILED PROTOTYPE DRAWINGS



ALL WORK TO BE COMPLETED AS SHOWN AND IN ACCORDANCE WITH THE LATEST EDITION OF THE MSI

GENERAL MASTER SPECIFICATION.

GENERAL NOTES

- FLOOR PLAN:
- A. RE: G0.10 FOR LEGENDS, SYMBOLS AND ABBREVIATIONS.
- B. RE: G0.20 FOR CODE ANALYSIS RELATED TO
- MULTIPLE DOORS INTO A SINGLE ROOM HAVE AN ALPHABETICAL DESIGNATION. RE: A10.10 FOR DOOR SCHEDULE AND TYPES.
- COORDINATE AND PROVIDE BLOCKING FOR MILLWORK AND ITEMS ATTACHED OR MOUNTED TO PARTITIONS OR CEILINGS.
- PARTITIONS ARE DIMENSIONED FROM FINISH FACE TO FINISH FACE, UNO. MAINTAIN DIMENSIONS MARKED "CLEAR". ALLOW FOR THICKNESSES AND MOUNTING OF FINISHES.
- THICKNESSES AND MOUNTING OF FINISHES

 F RE: A9.00 FOR PARTITION TYPES

 C PE: A3.00 SERIES FOR ENLARGED PUBLIC/RI
- G RE:A3.00 SERIES FOR ENLARGED PUBLIC/ BOH AND GUESTROOM PLANS.

 H FEC RECESSED FIRE EXTINGUISHER
- H FEC RECESSED FIRE EXTINGUISHER
 CABINETS. PROVIDE RATED CABINETS WHEN
 INSTALLED IN RATED PARTITIONS.
 I PROVIDE FLOOR NUMBER SIGNS ON DOORS
 WITHIN EACH STAIRWAY.
- J PROVIDE FLOOR DRAINS AND WATER SUPPLY LINES AS REQUIRED FOR ALL PROPOSED EQUIPMENT.

 K COORDINATE WITH ELECTRICAL FOR SITE LIGHTING.
- L COORDINATE WITH IHG FOR APPROVAL OF MARKINGS FOR FLOOR-TO-CEILING WIINDOWS; GLASS WALLS AND GLASS DOORS.

KEY PLAN

L — — — — — ¬

NOT FOR CONSTRUCTION

L _ _ _ J

avidTM hotels

Project Number

05/13/19

Description

LEVEL 04 - FLOOR PLAN

Scale 1/8" = 1'-0"

A2.04

© 2018 IHG



- 01 INTEGRATED EXTERIOR WINDOW AND PTAC

- 04 EXTERIOR STOREFRONT WINDOWS
- CANOPY AND ADJACENT WING WALLS
- 07 ELEVATOR OVERRUN BEYOND
- 09 EXTERIOR ALUMINUM WINDOW, TYP.
- 10 EXTERIOR HOLLOW METAL DOORS PAINTED TO
- 14 ENTRANCE CANOPY WITH TPO ROOF
- 17 3'-0"X3'-0" HOT WATER TANK INTAKE EXHAUST 18 LAUNDRY EXHAUST, COORDINATE WITH
- MANUFACTURER FOR LOUVER SIZES AND LOCATIONS - ALIGN EDGES OF LOUVER WITH WINDOW ABOVE IF FEASIBLE
- 21 SCUPPER, PAINTED TO MATCH ADJACENT WALL 23 EXTERIOR LIGHT FIXTURE. RE: ELECT. AND
- LIGHTING DWGS
- PROVIDE ELECTRICAL SERVICE TO LOCATIONS WHERE SIGNAGE TO BE INSTALLED. REFER IHG SIGNAGE GUIDELINES FOR MORE
- 25 BURNISHED BLOCK VENEER 16" X 24"

MSI GENERAL CORPORATION P.O. BOX 7 OCONOMOWOC, WI 53066 PHONE: 262-367-3661 WWW.MSIGENERAL.COM SINGLE SOURCE RESPONSIBILITY

riangle Date Description

2017/09/18 DETAILED PROTOTYPE DRAWINGS

ALL WORK TO BE COMPLETED AS SHOWN AND IN ACCORDANCE WITH THE LATEST EDITION OF THE MSI GENERAL MASTER SPECIFICATION.

NOT FOR CONSTRUCTION

Project Name avid™ hotels

05/13/19 Description

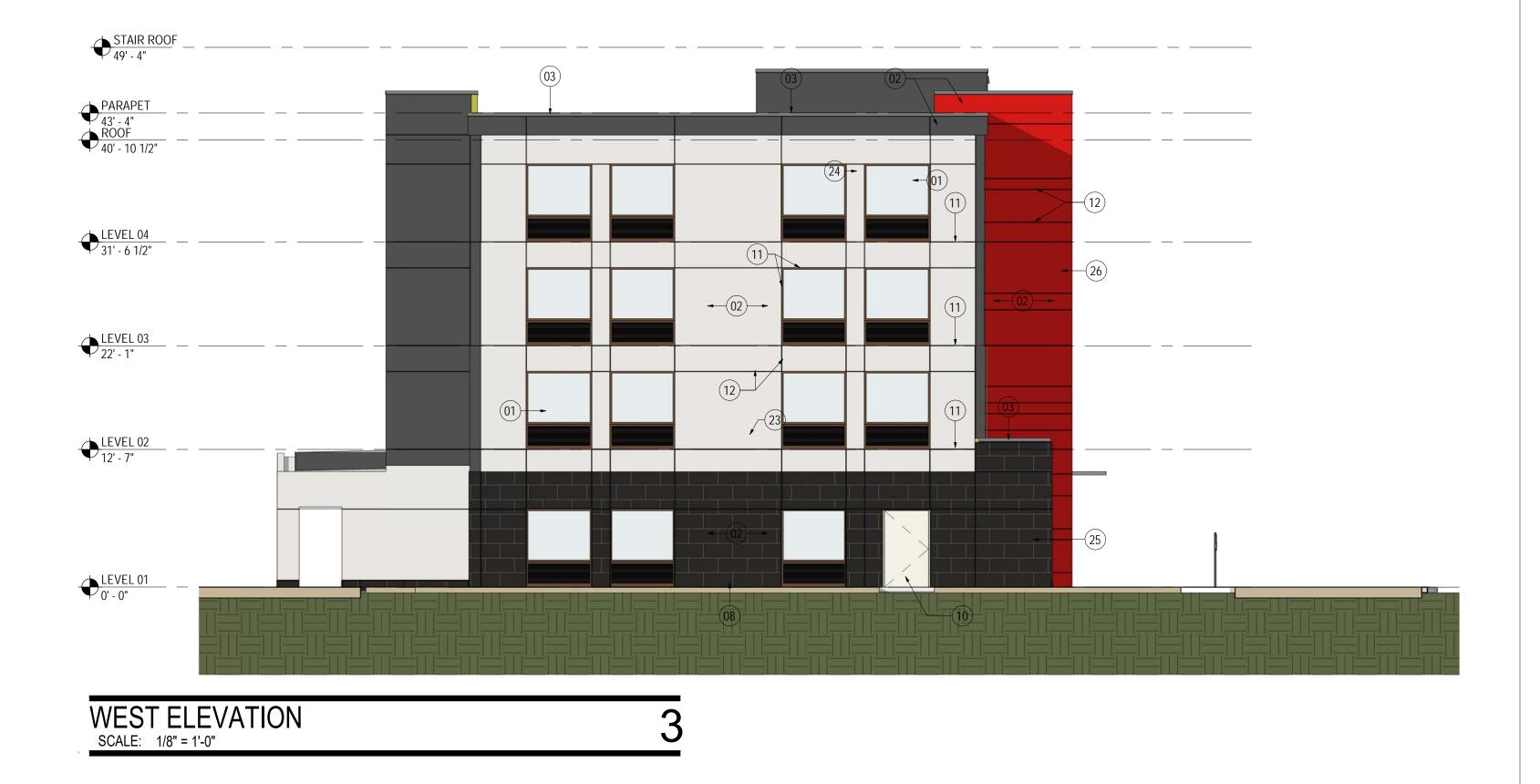
Project Number

BUILDING ELEVATIONS -EAST & SOUTH

As indicated

A4.10





SHEET NOTES

- 01 INTEGRATED EXTERIOR WINDOW AND PTAC
- LOUVER
 02 EXTERIOR CLADDING WITH WATERPROOFING
- SYSTEM 03 METAL COPING
- 04 EXTERIOR STOREFRONT WINDOWS
- 05 EXTERIOR CLADDING SYSTEM BENEATH CANOPY AND ADJACENT WING WALLS
- 06 SINGLE SLIDING GLASS DOOR07 ELEVATOR OVERRUN BEYOND
- 08 8" CAST STONE BASE09 EXTERIOR ALUMINUM WINDOW, TYP.
- 10 EXTERIOR HOLLOW METAL DOORS PAINTED TO
 MATCH WALLS TYP
- MATCH WALLS, TYP.

 11 3/4" CONTROL JOINT
- 12 3/4" REVEAL14 ENTRANCE CANOPY WITH TPO ROOF
- 15 STOREFRONT DOOR
- 3'-0"X3'-0" HOT WATER TANK INTAKE EXHAUST
 LAUNDRY EXHAUST, COORDINATE WITH MANUFACTURER FOR LOUVER SIZES AND LOCATIONS - ALIGN EDGES OF LOUVER WITH WINDOW ABOVE IF FEASIBLE
- 20 PREFABRICATED CANOPY.
 21 SCUPPER, PAINTED TO MATCH ADJACENT WALL
 23 EXTERIOR LIGHT FIXTURE. RE: ELECT. AND
- 23 EXTERIOR LIGHT FIXTURE. RE: ELECT. AND LIGHTING DWGS

 24 POTENTIAL LOCATION FOR BUILDING SIGNAGE. PROVIDE ELECTRICAL SERVICE TO LOCATIONS

SIGNAGE GUIDELINES FOR MORE

WHERE SIGNAGE TO BE INSTALLED. REFER IHG

- INFORMATION.
 25 BURNISHED BLOCK VENEER 16" X 24"
 26 NICHIHA PANEL SYSTEM



MSI GENERAL CORPORATION
P.O. BOX 7
OCONOMOWOC, WI 53066
PHONE: 262-367-3661

WWW.MSIGENERAL.COM
SINGLE SOURCE RESPONSIBILIT

SINGLE SOURCE RESPONSIBILITY

2017/09/18 DETAILED PROTOTYPE DRAWINGS



ALL WORK TO BE COMPLETED AS SHOWN AND IN ACCORDANCE WITH THE LATEST EDITION OF THE MSI GENERAL MASTER SPECIFICATION.

GENERAL NOTES

NOT FOR CONSTRUCTION

Project Name

avid[™] hotels

05/13/19

BUILDING ELEVATIONS - WEST & NORTH

Scale 1/8" = 1'-0"

A4.20