An Enterprise Fund of the City of Waukesha, Wisconsin

FINANCIAL STATEMENTS

Including Independent Auditors' Report

As of and for the Years Ended December 31, 2018 and 2017

An Enterprise Fund of the City of Waukesha, Wisconsin

TABLE OF CONTENTS As of and for the Years Ended December 31, 2018 and 2017

Independent Auditors' Report	1 – 3
Required Supplementary Information	
Management's Discussion and Analysis	4 – 10
Financial Statements	
Statements of Net Position	11
Statements of Revenues, Expenses, and Changes in Net Position	12
Statements of Cash Flows	13 – 14
Notes to Financial Statements	15 – 24
Supplemental Information	
Detailed Schedule of Waukesha Transit Commission – Statements of Revenues, Expenses, and Changes in Net Position – Regulatory Basis	25
Waukesha Transit Commission – Reconciliation of Revenues and Expenses to WisDOT and Federal Recognized Revenues and Expenses – Regulatory Basis	26
Waukesha Transit Commission – Computation of the Deficit Distribution Among the Subsidy Grantors	27



INDEPENDENT AUDITORS' REPORT

To the Transit Commission Board Waukesha Metro Transit Waukesha, Wisconsin

Report on the Financial Statements

We have audited the accompanying financial statements of Waukesha Metro Transit, an enterprise fund of the City of Waukesha, Wisconsin, as of and for the years ended December 31, 2018 and 2017, and the related notes to the financial statements. as listed in the table of contents.

Management's Responsibility for the Financial Statements

Management is responsible for the preparation and fair presentation of these financial statements in accordance with accounting principles generally accepted in the United States of America; this includes the design, implementation, and maintenance of internal control relevant to the preparation and fair presentation of financial statements that are free from material misstatement, whether due to fraud or error.

Auditors' Responsibility

Our responsibility is to express an opinion on these financial statements based on our audits. We conducted our audits in accordance with auditing standards generally accepted in the United States of America and the standards applicable to financial audits contained in *Government Auditing Standards* issued by the Comptroller General of the United States. Those standards require that we plan and perform the audit to obtain reasonable assurance about whether the financial statements are free from material misstatement.

An audit involves performing procedures to obtain audit evidence about the amounts and disclosures in the financial statements. The procedures selected depend on the auditors' judgment, including the assessment of the risks of material misstatement of the financial statements, whether due to fraud or error. In making those risk assessments, the auditor considers internal control over financial reporting relevant to the Waukesha Metro Transit's preparation and fair presentation of the financial statements in order to design audit procedures that are appropriate in the circumstances, but not for the purpose of expressing an opinion on the effectiveness of the Waukesha Metro Transit's internal control. Accordingly, we express no such opinion. An audit also includes evaluating the appropriateness of accounting policies used and the reasonableness of significant accounting estimates made by management, as well as evaluating the overall presentation of the financial statements.

We believe that the audit evidence we have obtained is sufficient and appropriate to provide a basis for our audit opinion.

Opinion

In our opinion, the financial statements referred to above present fairly, in all material respects, the financial position of Waukesha Metro Transit as of December 31, 2018 and 2017, and the respective changes in financial position and cash flows thereof for the years then ended in accordance with accounting principles generally accepted in the United States of America.

Emphasis of Matters

As discussed in Note 1, the financial statements present only the Waukesha Metro Transit enterprise fund and do not purport to, and do not, present fairly the financial position of the City of Waukesha, Wisconsin, as of December 31, 2018 and 2017 and the respective changes in financial position, or cash flows thereof for the years then ended in accordance with accounting principles generally accepted in the United States of America. Our opinion is not modified with respect to this matter.

Other Matters

Required Supplementary Information

Accounting principles generally accepted in the United States of America require that the required supplementary information as listed in the table of contents be presented to supplement the financial statements. Such information, although not a part of the financial statements, is required by the Governmental Accounting Standards Board who considers it to be an essential part of financial reporting for placing the financial statements in an appropriate operational, economic, or historical context. We have applied certain limited procedures to the required supplementary information in accordance with auditing standards generally accepted in the United States of America, which consisted of inquiries of management about the methods of preparing the information and comparing the information for consistency with management's responses to our inquiries, the financial statements, and other knowledge we obtained during our audit of the financial statements. We do not express an opinion or provide any assurance on the information because the limited procedures do not provide us with sufficient evidence to express an opinion or provide any assurance.

Supplementary Information

Our audits were conducted for the purpose of forming an opinion on the financial statements as a whole. The supplemental information as listed in the table of contents are presented for purposes of additional analysis and is not a required part of the financial statements. Such information is the responsibility of management and was derived from and relates directly to the underlying accounting and other records used to prepare the financial statements. The information has been subjected to the auditing procedures applied in the audit of the financial statements and certain additional procedures, including comparing and reconciling such information directly to the underlying accounting and other records used to prepare the financial statements or to the financial statements themselves, and other additional procedures in accordance with auditing standards generally accepted in the United States of America. In our opinion, the supplemental information is fairly stated in all material respects in relation to the financial statements as a whole.

Other Reporting Required by Government Auditing Standards

Baker Tilly Virchaw Franse, LLP

In accordance with *Government Auditing Standards*, we will also issue a report on our consideration of the overall City of Waukesha's internal control over financial reporting and on our tests of its compliance with certain provisions of laws, regulations, contracts, and grant agreements and other matters, including those systems applicable to Waukesha Metro Transit. The purpose of that report is solely to describe the scope of our testing of internal control over financial reporting and the results of that testing, and not to provide an opinion on the effectiveness of internal control over financial reporting or on compliance. That report is an integral part of an audit performed in accordance with *Government Auditing Standards* in considering the City of Waukesha's internal control over financial reporting and compliance.

Madison, Wisconsin May 30, 2019

Management's Discussion and Analysis

Basic History of Waukesha Metro Transit

The Waukesha Metro Transit System is owned by the City of Waukesha and operated by a private contract management firm, currently Transdev. The management contract is competitively procured every five years and has always been in place since the beginning of operations in August 1981.

Waukesha Metro Transit carried 619,488 passengers in 2018. Waukesha Metrolift, a demand-responsive paratransit service required under federal regulations for those persons unable to ride fixed route transit because of disability, carried 10,784 disabled persons in 2018 at a fare double the fixed route adult fare. Waukesha Metro has provided over 24 Million rides in its history.

The City of Waukesha currently owns 20 buses, 5 paratransit and 20 fixed-route buses. All 25 buses are ADA accessible, with two wheelchair passengers able to be accommodated on each of the fixed-route buses. The transit system operates service seven days a week with an adult fare of \$2.00. The transit system has extended service beyond city boundaries where appropriate. Frequent service is operated in the Bluemound Road corridor in the Town and City of Brookfield to the Brookfield Square Mall. This service is funded by Waukesha County.

The transit system operates out of two fixed facilities. The Badger Drive facility is the administrative and maintenance facility that provides indoor storage for the buses and all maintenance and administrative functions of the transit system are conducted from this facility. The original building opened in March 1986 and there was a building expansion in 1995 that added on to both the bus storage area and administrative facility. The other facility is the downtown transit center located on St. Paul Avenue near the Fox River. Buses meet at the transit center every half hour to facilitate transfers. The downtown transit center opened in October 2004 and provides an indoor waiting area, covered bus bays and staffs the Transportation Department personnel for direct customer service.

To pay the cost of operating the system, the City of Waukesha receives grants from the Federal Transit Administration (FTA) and the Wisconsin Department of Transportation (WISDOT). Federal and state operating grants cover up to 60 percent of expenses, with the farebox revenue covering about 20 percent. This leaves about 20 percent of the cost as a City taxpayer expense. Federal grants for capital expenses (buses, structures, etc.) cover up to 80 percent of expenses. As a condition of receiving federal and state operating grants, the transit system is subject to state mandated efficiency and effectiveness measures. Waukesha Metro Transit has consistently performed well when measured in a peer group of other state transit systems as well as a national peer group.

In March 2003, the transit system successfully won a competitive procurement to administer the Waukesha County transit service. The County transit service, which is all contracted to other transit operators (including Waukesha Metro Transit), operates countywide with an emphasis on commuter service between Milwaukee and various Waukesha County communities. The City of Waukesha holds all of the grants received from the Federal Transit Administration (FTA) and the Wisconsin Department of Transportation (WISDOT). In order for Waukesha County transit to receive proper credit for their share of the grant funding, Waukesha Metro Transit acts as a pass through and pays all of the contractors directly for operating the Waukesha County transit service. Thus, both Waukesha Metro Transit and Waukesha County Transit revenue and expenses are reflected on the financial statements.

Basic Financial Statements

Waukesha Metro Transit is an Enterprise Fund of the City of Waukesha. The City of Waukesha hires a management firm to manage the employees that operate the transit system. The employees all work for the company called Professional Transit Management of Waukesha, Inc. There is only full time City of Waukesha employee at Waukesha Metro Transit, the Transit Manager.

As an Enterprise Fund, the same basis of accounting as a private-sector business is used. Under this method of accounting, the accrual basis of accounting is used. Revenues are recorded when earned and expenses are recorded when incurred.

The statement of net position presents information on the assets and liabilities, with the difference between the two reported as net position. Over time, increases or decreases in net position may serve as a useful indicator of Waukesha Metro Transit's financial position.

Statement of Waukesha Metro Transit's Net Position

	2018	2017	2016
<u>Assets</u>			
Current Assets	\$1,952,842	\$1,768,134	\$1,889,397
Capital Assets (net of accum. depr)	<u>13,761,540</u>	13,883,246	<u>14,178,715</u>
Total Assets	\$15,714,382	\$15,651,380	\$16,068,112
Deferred Outflows of Resources	33,674	41,108	16,088
<u>Liabilities</u>			
Current Liabilities	\$615,259	\$437,317	\$500,484
Non-current Liabilities	431,027	<u>455,048</u>	<u>518,205</u>
Total Liabilities	\$1,046,286	\$892,365	\$1,018,689
Deferred Inflows of Resources	33,731	17,057	21,722
Deterred Innows of Nesources	33,731	17,007	21,122
Net Position			
Net investment in capital assets	\$13,743,885	\$13,883,246	\$14,178,715
Restricted - Pension	17,655	0	0
Unrestricted (deficit)	906,499	<u>899,820</u>	906,354
Total Net Position	\$14,668,039	\$14,783,066	\$15,085,069

In the Statement of Net Position above, Current Assets are comprised of accounts receivables from vendors and various grants, value of inventories and prepaid items, and advances to the City of Waukesha including the cash accounts which have a negative balance due to the sweep account feature that exists on a nightly basis. The Capital Assets are comprised of land and various plant costs less the accumulated depreciation taken on these plant costs.

Deferred Outflows of Resources are defined as the consumption of net assets in one period that are applicable to future reporting periods. The Transit reports a deferred outflow of resources on its Statement of Net Position related to pension.

Current Liabilities represent accounts payable, accrued payroll liabilities, and compensated absences such as vacation. Non-current Liabilities represent the accrued sick leave balance that covers the liability for those employees with ten years (or 15 years for those hired after September 2012 with minimum age requirement of age 55) or more of service to the transit system.

Deferred Inflows of Resources are defined as the acquisition of net assets in one period that are applicable to future reporting periods. The Transit reports a deferred inflow of resources on its Statement of Net Position related to pension.

Net Position is comprised of the two lines above. The first is Net Investment in Capital Assets and will match the value in the asset category for Capital Assets – Net of Accumulated Depreciation. This number truly represents the value of capital assets at any given time. These Capital Assets are purchased with Federal and State grants with a local matching contribution. The second line represents the component of Net Position that doesn't fit into the category Net Investment in Capital Assets. The value of Unrestricted Net Position will vary with the capital purchases that are made each year. If there is an increase in Capital Assets – Net of Accumulated Depreciation there will be an increase in Net Position – Invested In Capital Assets and then a subsequent decrease in Unrestricted Net Position. Net Position – Unrestricted represents the value of the transit system at year end if all assets and liabilities were liquidated.

The statement of revenue, expenses and changes in net position reports the operating revenues and expenses and non-operating revenues and expenses of Waukesha Metro Transit for the fiscal year with the difference – the net income or loss – being combined with any capital grants to determine the net change in position for the fiscal year. That change combined with the net position at the end of the previous year equals the net position at the end of the current fiscal year.

	2018	2017	2016
Operating Revenues			
Passenger fares for transit service	\$1,298,823	\$1,269,274	\$1,417,054
Non-transportation revenues - advertising	\$65,967	\$69,106	\$77,732
WisDOT commuter service	\$0	\$244,384	\$366,180
Non-transportation revenues - route administration	\$143,918	\$140,611	\$137,218
Total Operating Revenues	\$1,508,708	\$1,723,375	\$1,998,184
Operating Expenses			
Salaries and wages	\$2,372,512	\$2,276,379	\$2,289,898
Fringe benefits	\$1,480,716	\$1,477,297	\$1,406,124
Services	\$577,951	\$575,313	\$635,578
Materials and Supplies	\$520,039	\$450,807	\$432,411
Utilities	\$79,808	\$86,296	\$92,028
Casualty and Liability costs	\$133,809	\$175,059	\$150,156
Taxes	\$394	\$364	\$453
Purchased transportation services	\$3,602,239	\$3,762,508	\$3,789,333
Miscellaneous	\$19,950	\$29,545	\$29,976
Depreciation	\$1,102,144	\$1,239,381	\$1,199,371
Total Operating Expenses	\$9,889,562	\$10,072,949	\$10,025,328
Operating Loss	(\$8,380,854)	(\$8,349,574)	(\$8,027,144)
Operating Subsidies			
Federal tire lease grant revenue	\$26,172	\$24,932	\$24,899
Local - Other	\$1,026,653	\$938,149	\$755,263
State - Operating	\$3,919,846	\$4,042,389	\$4,130,187
CMAQ Grant	\$11,028	\$18,415	\$17,455
Federal - Operating	\$1,020,974	\$996,478	\$911,593
Total Subsidies	\$6,004,673	\$6,020,363	\$5,839,397
Loss before Contributions and Transfers	(\$2,376,181)	(\$2,329,211)	(\$2,187,747)
Transfer In - Municipality - Operating	\$1,270,235	\$1,080,942	\$986,486
Transfer In - Municipality - Tire Lease	\$6,543	\$6,233	\$6,225
Transfer In - Municipality - Capital	\$53,206	\$35,051	\$0
Capital Contributions - Federal/State	\$765,040	\$741,898	\$1,095,388
Capital Contributions - Local	\$166,130	\$163,084	\$273,847
	,	. ,	. ,
Change in Net Position	(\$115,027)	(\$302,003)	\$174,199
Net Position - Beginning of Year	\$14,783,066	\$15,085,069	\$14,910,870
Net Position - End of Year	\$14,668,039	\$14,783,066	\$15,085,069

The transit system saw a 12% decrease in operating revenue from 2017 to 2018 due to the discontinuation of the I-94 Mitigation Service (Waukesha County service operated by Wisconsin Coach Lines and paid for by WI DOT) ending with the completion of that project.

The transit system saw a 1.8% decrease in total operating expenses from 2017 to 2018. The majority of the decrease is found in the Business Insurance category and also in the Purchased Transportation category.

Capital Assets

Waukesha Metro Transit's capital assets are 80% funded by Federal Transit Administration grants. The remaining 20% is funded through local tax levy dollars, both current and past years through carryover requests.

In 2016, Waukesha Metro Transit purchased \$1,369,225 in capital grants. Of these purchases, \$1,095,388 was the federal share and \$273,847 was the local match.

These capital grant expenditures included the purchase of (3) new buses, a building generator, new paratransit scheduling software and components and engine/transmission rebuilds.

In 2017, Waukesha Metro Transit purchased \$940,033 in capital grants. Of these purchases, \$741,898 was the federal share and \$198,135 was the local match.

These capital grant expenditures included the purchase of (2) new buses, security cameras, fall restraint system, make up air unit, enhancement projects, and paratransit scheduling software.

In 2018, Waukesha Metro Transit purchased \$984,375 in capital grants. Of these purchases, \$765,038 was the federal share and \$219,337 was the local match.

These capital grant expenditures included the purchase of (2) new buses, security cameras, access control, water softener, tire changer and enhancement projects.

This financial report is intended to provide readers with a general overview of the finances of Waukesha Metro Transit. Questions concerning any information within this report may be directed to the Finance Director at 2311 Badger Drive, Waukesha, WI 53188.

Snap Shot of Transportation

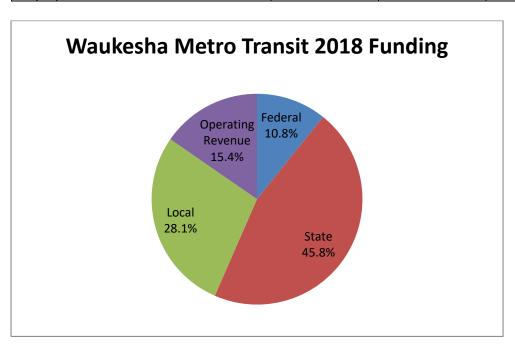
- 630,272 total ridership in 2018, 1.47% decrease
- Serving the City of Waukesha, Town and City of Brookfield & Pewaukee
- Operates 11 fixed routes & Metrolift paratransit service
- 20 fixed route buses & 5 Metrolift buses
- 1 Transit Center & 1 Administration and Maintenance facility



Performance and Cost Efficiency: Waukesha Metro Transit

· · · · · · · · · · · · · · · · · · ·				
Fixed Route – City of Waukesha	2018	2017	2016	
Revenue Hours	51,977	51,915	52,207	
Revenue Miles	661,737	648,178	656,798	
Unlinked Trips	619,488	630,003	643,451	
Cost per Trip	\$ 7.02	\$ 6.78	\$ 6.58	
Trips per Hour	11.92	12.14	12.32	

ADA Paratransit—City of Waukesha	2018	2017	2016
Revenue Hours	4,629	4,502	6,006
Revenue Miles	53,515	50,312	58,518
Unlinked Trips	10,784	9,693	10,561
Cost per Trip	\$ 55.03	\$ 60.10	\$ 54.69
Trips per Hour	2.33	2.15	1.76





Snap Shot of Transportation

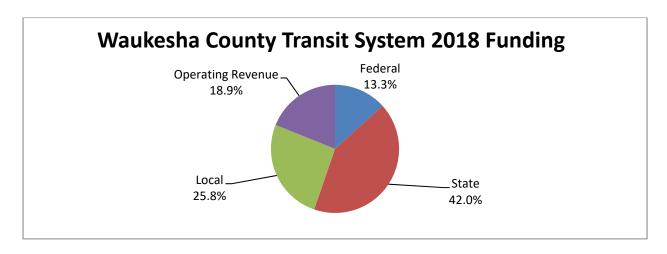
- 365,781 total ridership in 2018, 4.6% decrease
- Serving Waukesha County and portions of Milwaukee County
- 7 fixed routes & paratransit service
- All services contracted out

Contractor	Service
Wisconsin Coach Lines	Route 901, 904, 905, 906
Milwaukee County Transit	Route 10 & 79
Waukesha Metro Transit	Route 1 (Portion)
Transit Express	ADA Paratransit

Performance and Cost Efficiency: Waukesha County Transit System

Fixed Route Waukesha County	2018	2017	2016
Revenue Hours	21,769	23,493	24,952
Revenue Miles	488,371	531,443	562,616
Unlinked Trips	362,950	379,928	404,721
Cost per Trip	\$ 10.14	\$ 10.03	\$ 9.54
Trips per Hour	16.67	16.17	16.22

ADA Paratransit— Waukesha County	2018	2017	2016
Revenue Hours	1,459	1,444	1,432
Revenue Miles	17,441	21,920	22,830
Unlinked Trips	2,831	3,480	3,169
Cost per Trip	\$ 57.15	\$ 48.19	\$ 48.33
Trips per Hour	1.94	2.41	2.21



STATEMENTS OF NET POSITION As of December 31, 2018 and 2017

	2018	2017
ASSETS		,
CURRENT ASSETS		
Cash	\$ - 9	-
Accounts receivable		
State of Wisconsin capital and operating grants	1,015,964	996,974
Federal capital and operating grants	159,399	76,995
Waukesha County	365,820	264,335
Due from WisDOT commuter service	· -	88,666
Other	28,083	40,488
Due from other funds		87,822
Inventories	141,823	132,149
Prepaid items	241,753	80,705
Total Current Assets	1,952,842	1,768,134
	1,952,042	1,700,134
NONCURRENT ASSETS	47.055	
Net pension asset	17,655	-
Capital assets	4 000 =04	
Land	1,683,701	1,683,701
Plant in service (at cost)	23,638,617	23,412,404
Accumulated depreciation	(11,578,433)	(11,212,859)
Total Noncurrent Assets	13,761,540	13,883,246
Total Assets	15,714,382	15,651,380
DEFERRED OUTFLOWS OF RESOURCES		
Deferred outflows related to pension	33,272	41,108
Deferred outflows related to other postemployment benefits	402	41,100
Total Deferred Outflows of Resources	33,674	41,108
	35,074	41,100
LIABILITIES CURRENT LIABILITIES		
	299,371	245 022
Accounts payable Accrued liabilities	· · · · · · · · · · · · · · · · · · ·	345,832
	35,467	31,995
Due to other funds	219,182	
Compensated absences	61,239	59,490
Total Current Liabilities	615,259	437,317
NONCURRENT LIABILITIES		
Other liabilities	105,056	105,056
Compensated absences	322,459	344,902
Total other postemployment benefit liability	3,512	, <u>-</u>
Net pension liability	· -	5,090
Total Noncurrent Liabilities	431,027	455,048
Total Liabilities	1,046,286	892,365
		552,555
DEFERRED INFLOWS OF RESOURCES	00.050	47.053
Deferred inflows related to pension	33,652	17,057
Deferred inflows related to other postemployment benefits	79	
Total Deferred Inflows of Resources	33,731	17,057
NET POSITION		
Net investment in capital assets	13,743,885	13,883,246
Restricted - Pension	17,655	. 5,555,270
Unrestricted	906,499	899,820
NET POSITION		\$ 14,783,066
HEI I COITION	Ψ 14,000,039	, 17,700,000

STATEMENTS OF REVENUES, EXPENSES, AND CHANGES IN NET POSITION As of December 31, 2018 and 2017

	2018	2017
OPERATING REVENUES		
Passenger fares for transit service	\$ 1,298,823	\$ 1,269,274
Nontransportation Revenue	· ,,	Ψ .,σ,
Advertising	65,967	69,106
WisDOT commuter service	-	244,384
Other	143,918	140,611
Total Operating Revenues	1,508,708	1,723,375
OPERATING EXPENSES		
Operation and maintenance	8,787,418	8,833,568
Depreciation	1,102,144	1,239,381
Total Operating Expenses	9,889,562	10,072,949
Operating Loss	(8,380,854)	(8,349,574)
OPERATING SUBSIDIES		
Tire lease	26,172	24,932
Local - Other	1,026,653	938,149
State	3,919,846	4,042,389
Federal	1,032,002	1,014,893
Total Nonoperating Revenues	6,004,673	6,020,363
	(0.070.404)	(0.000.014)
Loss Before Contributions and Transfers	(2,376,181)	(2,329,211)
TRANSFER IN - MUNICIPALITY - OPERATING	1,270,235	1,080,942
TRANSFER IN - MUNICIPALITY - TIRE LEASE	6,543	6,233
TRANSFER IN - MUNICIPALITY - CAPITAL	53,206	35,051
CAPITAL CONTRIBUTIONS	765,040	741,898
CAPITAL CONTRIBUTIONS - MUNICIPALITY	166,130	163,084
Change in Net Position	(115,027)	(302,003)
NET POSITION - Beginning of Year	14,783,066	15,085,069
NET POSITION - END OF YEAR	\$ 14,668,039	\$ 14,783,066

STATEMENTS OF CASH FLOWS As of December 31, 2018 and 2017

		2018		2017
CASH FLOWS FROM OPERATING ACTIVITIES		_		
Received from customers	\$	1,697,601	\$	1,858,396
Paid to suppliers for goods and services	Ψ	(6,395,541)	Ψ	(6,619,663)
Paid to employees for services		(2,390,571)		(2,347,113)
Cash Flows From Operating Activities		(7,088,511)	_	(7,108,380)
Oddit lows from Operating Activities		(7,000,011)	_	(7,100,000)
CASH FLOWS FROM NONCAPITAL FINANCING ACTIVITIES				
Operating subsidies received - local		925,168		882,268
Operating subsidies received - state		4,547,256		4,010,269
Operating subsidies received - federal		1,004,676		1,114,174
Transfers		1,329,984		1,122,226
Cash Flows From Noncapital Financing Activities		7,807,084		7,128,937
		· · · · · ·		· · · · · · · · · · · · · · · · · · ·
CASH FLOWS FROM CAPITAL AND RELATED FINANCING ACTIVITIES				
Capital contributions		255,864		907,119
Acquisition and construction of capital assets		(974,437)		(927,676)
·		(974,437)		(921,010)
Cash Flows From Capital and		(740 570)		(00 557)
Related Financing Activities		(718,573)	_	(20,557)
Net Change in Cash and Cash Equivalents		_		<u>-</u>
not onange in out and out and equivalents				
CASH AND CASH EQUIVALENTS - Beginning of Year		_		<u>-</u>
CASH AND CASH EQUIVALENTS - END OF YEAR	\$	-	\$	
NONCASH CAPITAL AND FINANCING ACTIVITIES				
Change in capital grant receivables	\$	675,306	\$	(2,137)
Change in operating grant receivables	\$	(573,912)	\$	(42,229)

		2018	2017
RECONCILIATION OF OPERATING LOSS TO			
CASH FLOWS FROM OPERATING ACTIVITIES			
Operating loss	\$	(8,380,854) \$	(8,349,574)
Noncash items included in operating loss			
Depreciation		1,102,144	1,239,381
Change in assets and liabilities			
Accounts receivable - other		101,071	28,611
Due from other funds		87,822	106,410
Inventories		(9,674)	(3,635)
Prepaid items		(161,048)	1,392
Accounts payable		(34,807)	(38,490)
Due to other funds		219,182	-
Compensated absences		(20,694)	(61,920)
OPEB related deferrals and liabilities		3,189	-
Pension related deferrals and assets		1,686	6,367
Other current liabilities		3,472	(36,922)
NET CASH ELOWS EDOM ODEDATING ACTIVITIES	¢	(7.000 E11\	(7 100 200)
NET CASH FLOWS FROM OPERATING ACTIVITIES	\$	(7,088,511) <u>\$</u>	(7,108,380)

NOTES TO FINANCIAL STATEMENTS
As of and for the Years Ended December 31, 2018 and 2017

NOTE 1 - SUMMARY OF SIGNIFICANT ACCOUNTING POLICIES

The financial statements of Waukesha Metro Transit (transit) have been prepared in conformity with accounting principles generally accepted in the United States of America as applied to enterprise funds of government units. The Governmental Accounting Standards Board (GASB) is the accepted standard-setting body for establishing governmental accounting and financial reporting principles.

The significant accounting principles and policies utilized by transit are described below:

REPORTING ENTITY

Waukesha Metro Transit, an enterprise fund of the City of Waukesha (city), provides public bus transportation in the city and surrounding communities. The transit is governed by the Transit Commission Board which consists of city council members and citizen representatives. Waukesha Metro Transit, under contract, performs the administrative functions of the Waukesha County Transit System.

MEASUREMENT FOCUS, BASIS OF ACCOUNTING AND FINANCIAL STATEMENT PRESENTATION

The transit is presented as an enterprise fund of the municipality. Enterprise funds are used to account for operations that are financed and operated in a manner similar to private business or where the governing body has decided that the determination of revenues earned, costs incurred and net income is necessary for management accountability.

The financial statements are reported using the economic resources measurement focus and the accrual basis of accounting. Under the accrual basis of accounting, revenues are recognized when earned and expenses are recorded when the liability is incurred or economic asset used. Revenues, expenses, gains, losses, assets and liabilities resulting from exchange and exchange-like transactions are recognized when the exchange takes place.

Preparation of financial statements in conformity with accounting principles generally accepted in the United States of America requires management to make estimates and assumptions that affect the reported amounts of assets and liabilities and disclosure of contingent assets and liabilities at the date of the financial statements and the reported amounts of revenues and expenses during the reporting period. Actual results could differ from those estimates.

ASSETS, DEFERRED OUTFLOWS OF RESOURCES, LIABILITIES, DEFERRED INFLOWS OF RESOURCES, AND NET POSITION

Deposits and Investments

For purposes of the statement of cash flows, cash and cash equivalents have original maturities of three months or less from the date of acquisition.

Investment of transit funds is restricted by state statutes. Investments are limited to:

> Time deposits in any credit union, bank, savings bank or trust company maturing in three years or less.

NOTES TO FINANCIAL STATEMENTS As of and for the Years Ended December 31, 2018 and 2017

NOTE 1 - SUMMARY OF SIGNIFICANT ACCOUNTING POLICIES (cont.)

Assets, Deferred Outflows of Resources, Liabilities, Deferred Inflows of Resources, and Net Position (cont.)

Deposits and Investments (cont.)

- > Bonds or securities of any county, city, drainage district, technical college district, village, town, or school district of the state. Also, bonds issued by a local exposition district, local professional baseball park district, local professional football stadium district, local cultural arts district, the University of Wisconsin Hospitals and Clinics Authority, or the Wisconsin Aerospace Authority.
- > Bonds or securities issued or guaranteed by the federal government.
- > The local government investment pool.
- > Any security maturing in seven years or less and having the highest or second highest rating category of a nationally recognized rating agency.
- > Securities of an open end management investment company or investment trust, subject to various conditions and investment options.
- > Repurchase agreements with public depositories, with certain conditions.

The transit is included in the city's investment policy which follows the state statutes for allowable investments.

Investments are stated at fair value, which is the amount at which an investment could be exchanged in a current transaction between willing parties. Fair values are based on quoted market prices or similar information. No investments are reported at amortized cost. Adjustments necessary to record investments at fair value are recorded in the operating statements as increases or decreases in investment income. Market values may have changed significantly after year-end.

Accounts Receivable

Outstanding balances between the transit and other funds of the municipality are reported as due to/from other funds.

Transit considers receivables from government units to be fully collectible; accordingly, no allowance for doubtful accounts from governmental units is presented.

Inventories

Materials and supplies are generally used for operation and maintenance work, not for resale. They are valued at lower of cost or market utilizing the first-in first-out method and charged to operation and maintenance expense when used.

Prepaid Items

Prepayments represent costs of services and insurance policies paid during the current audit year for coverage in subsequent years.

NOTES TO FINANCIAL STATEMENTS As of and for the Years Ended December 31, 2018 and 2017

NOTE 1 – SUMMARY OF SIGNIFICANT ACCOUNTING POLICIES (cont.)

Assets, Deferred Outflows of Resources, Liabilities, Deferred Inflows of Resources, and Net Position (cont.)

Pensions

For purposes of measuring the net pension liability (asset), deferred outflows of resources and deferred inflows of resources related to pensions, and pension expense, information about the fiduciary net position of the Wisconsin Retirement System (WRS) and additions to/deductions from WRS' fiduciary net position have been determined on the same basis as they are reported by WRS. For this purpose, benefit payments (including refunds of employee contributions) are recognized when due and payable in accordance with the benefit terms, investments are reported at fair value.

Postemployment Benefits Other Than Pensions (OPEB)

The fiduciary net position of the Local Retiree Life Insurance Fund (LRLIF) has been determined using the flow of economic resources measurement focus and the accrual basis of accounting. This includes for purposes of measuring the net OPEB liability, deferred outflows of resources and deferred inflows of resources related to other post-employment benefits, OPEB expense, and information about the fiduciary net position of the LRLIF and additions to/deductions from LRLIFs fiduciary net position have been determined on the same basis as they are reported by LRLIF. For this purpose, benefit payments (including refunds of employee contributions) are recognized when due and payable in accordance with the benefit terms. Investments are reported at fair value.

Capital Assets

Capital assets are defined by the transit as assets with an initial, individual cost of at least \$5,000 and an estimated useful life in excess of one year.

Additions to and replacements of transit capital assets are recorded at original cost, which includes material, labor, overhead, and an allowance for the cost of funds used during construction when significant. The cost of renewals and betterments relating to retirement units is added to capital asset accounts. The cost of property replaced, retired, or otherwise disposed of, is deducted from capital asset accounts and, generally, together with removal costs less salvage, is charged to accumulated depreciation. The provision for depreciation shown in the financial statements results from the application of straight-line rates to original costs.

A summary of depreciation lives follows:

	Years
Building	25
Vehicles	2–12
Shop Equipment	2–10
Office equipment	3–10
Bus stop signs	10
Shelters and benches	5–10

Deferred Outflow of Resources

A deferred outflow of resources represents a consumption of net position that applies to a future period and will not be recognized as an outflow of resources (expense) until that future time.

NOTES TO FINANCIAL STATEMENTS
As of and for the Years Ended December 31, 2018 and 2017

NOTE 1 – SUMMARY OF SIGNIFICANT ACCOUNTING POLICIES (cont.)

Assets, Deferred Outflows of Resources, Liabilities, Deferred Inflows of Resources, and Net Position (cont.)

Compensated Absences

All permanent employees are allowed to accumulate up to 920 hours of sick time. For employees hired prior to February 6, 2013, upon the retirement with ten or more years of seniority, the employee's unused accumulated sick leave shall be paid out on the final paycheck. For employees hired after February 6, 2013, upon the retirement after age 55 and with fifteen or more years of seniority, the employee's unused accumulated sick leave shall be paid out on the final paycheck. This liability is reported as a long-term liability on the statements of net position.

Employees earn varying amounts of vacation based on years of service. Vacation time is accrued throughout the year. This liability is reported as a current liability on the statements of net position.

Other Liabilities

The balance consists of funds received from the county to be applied to future service costs.

Deferred Inflows of Resources

A deferred inflow of resources represents an acquisition of net position that applies to a future period and therefore will not be recognized as an inflow of resources (revenue) until that future time.

REVENUES AND EXPENSES

Revenue Recognition

The transit system distinguishes *operating* revenues and expenses from *nonoperating* items. Operating revenues and expenses generally result from providing services. The principal operating revenues of the transit system are charges to customers for services. In addition, the transit system also receives operating subsidies from state, local and federal governments. Operating expenses include the cost of services, administrative expenses, and depreciation on capital assets. Other revenues and expenses not meeting this definition are reported as nonoperating revenues and expenses.

Charges for Services

Waukesha Metro Transit fares are recorded as revenue continuously through the year. Current fares were made effective January 5, 2018 as approved by the Waukesha Transit Commission Board.

Wisconsin Department of Transportation Commuter Service

Waukesha Metro Transit has contracted with Wisconsin Coachlines and the Wisconsin Department of Transportation (WisDOT) to provide additional service for commuters during the construction of the I-94 zoo interchange project to mitigate traffic congestion. The Transit pays Wisconsin Coachlines for the service and then invoices the WisDOT. The Transit is subsequently reimbursed by the WisDOT. This service ended in 2017 with the completion of the zoo interchange project.

NOTES TO FINANCIAL STATEMENTS As of and for the Years Ended December 31, 2018 and 2017

NOTE 1 - SUMMARY OF SIGNIFICANT ACCOUNTING POLICIES (cont.)

REVENUES AND EXPENSES (cont.)

Tire Lease Subsidy

Certain major vehicle repair parts such as tires, transmissions, differentials, etc. as well as certain special studies are eligible for funding under federal capital grants. These items are called "capital associated maintenance items." In the year these items are purchased, they are recorded as operating expenses and the related capital grants are recorded as federal operating assistance. The tire lease subsidy revenue represents federal grant revenue provided for tire leases and thus recognized as operating assistance.

Capital Contributions

The transit has received federal, state, local and other grants to pay a portion of the costs of capital assets or capital associated maintenance items. The value of property contributed to the transit is reported as revenues on the statement of revenues, expenses and statement of net position.

EFFECT OF NEW ACCOUNTING STANDARDS ON CURRENT PERIOD FINANCIAL STATEMENTS

GASB has approved Statement No. 83, Certain Asset Retirement Obligations, Statement No. 84, Fiduciary Activities, Statement No. 87, Leases, Statement No. 88, Certain Disclosures Related to Debt, including Direct Borrowings and Direct Placements, Statement No. 89, Accounting for Interest Cost Incurred Before the End of a Construction Period, and Statement No. 90, Majority Equity Interests – An Amendment of GASB statements No. 14 and No. 61. When they become effective, application of these standards may restate portions of these financial statements.

COMPARATIVE DATA

Certain amounts presented in the prior year data may have been reclassified in order to be consistent with the current year's presentation.

NOTE 2 - DEPOSITS AND INVESTMENTS

Generally accepted accounting principles require the disclosure of the transit's cash and investment balances and their applicable investment insurance coverage. The transit cash and investments are commingled with the entire city; therefore, individual fund bank balances cannot be determined. Please refer to the citywide statements for further information.

NOTE 3 - INTERFUND RECEIVABLES/PAYABLES

The following is a schedule of the Interfund balances for the years ending December 31, 2018 and 2017:

		 2018				2017
Due To	Due From	 Amount	Principal Purpose		Amount	Principal Purpose
Municipality	Transit	\$ 219,182	Capital and operating activities	\$	-	
Transit	Municipality	-			87,822	Capital and operating activities

NOTES TO FINANCIAL STATEMENTS As of and for the Years Ended December 31, 2018 and 2017

NOTE 4 - CHANGES IN CAPITAL ASSETS

A summary of changes in transit capital assets for 2018 and 2017 follows:

Capital assets, not being depreciated Land	Balance 1/1/18 \$ 1,683,701	Additions -	Retirements -	Balance 12/31/18 \$ 1,683,701
	, ,,,,,	<u>*</u>	.	, ,,,,,,
Capital assets being depreciated Transit Terminal				
Building	12,348,560	35,443	_	12,384,003
Vehicles	8,979,757	831,933	735,577	9,076,113
Shop equipment	1,270,916	23,414	6,350	1,287,980
Office equipment	813,171	77,350		890,521
Total Capital Assets Being Depreciated	23,412,404	968,140	741,927	23,638,617
Total Capital Assets	25,096,105	968,140	741,927	25,322,318
Less: Accumulated depreciation				
Building	(5,230,475)	(334,983)	-	(5,565,458)
Vehicles	(4,183,490)	(653,895)	727,479	(4,109,906)
Shop equipment	(1,183,114)	(40,720)	6,350	(1,217,484)
Office equipment	(615,780)	(69,805)	-	(685,585)
Total Accumulated Depreciation	(11,212,859)	(1,099,403)	733,829	(11,578,433)
Net Transit System Plant	\$ 13,883,246			\$ 13,743,885
	Balance			Balance
	Balance 1/1/17	Additions	Retirements	Balance 12/31/17
Capital assets, not being depreciated	1/1/17			12/31/17
Capital assets, not being depreciated Land		Additions -	Retirements	
Land	1/1/17			12/31/17
	1/1/17			12/31/17
Land Capital assets being depreciated	1/1/17 \$ 1,683,701	<u> </u>	\$ 524,403	12/31/17 \$ 1,683,701 12,348,560 8,979,757
Land Capital assets being depreciated Building Vehicles Shop equipment	1/1/17 \$ 1,683,701 12,261,576 8,688,445 1,519,636	\$ - 86,984 815,715	\$ 524,403 248,720	12/31/17 \$ 1,683,701 12,348,560 8,979,757 1,270,916
Land Capital assets being depreciated Building Vehicles	1/1/17 \$ 1,683,701 12,261,576 8,688,445	\$ <u>-</u>	\$ 524,403	12/31/17 \$ 1,683,701 12,348,560 8,979,757
Land Capital assets being depreciated Building Vehicles Shop equipment	1/1/17 \$ 1,683,701 12,261,576 8,688,445 1,519,636	\$ - 86,984 815,715	\$ 524,403 248,720	12/31/17 \$ 1,683,701 12,348,560 8,979,757 1,270,916
Land Capital assets being depreciated Building Vehicles Shop equipment Office equipment	1/1/17 \$ 1,683,701 12,261,576 8,688,445 1,519,636 863,710	\$ - 86,984 815,715 - 49,274	\$ 524,403 248,720 99,813	12/31/17 \$ 1,683,701 12,348,560 8,979,757 1,270,916 813,171
Capital assets being depreciated Building Vehicles Shop equipment Office equipment Total Capital Assets Being Depreciated Total Capital Assets	1/1/17 \$ 1,683,701 12,261,576 8,688,445 1,519,636 863,710 23,333,367	\$ - 86,984 815,715 - 49,274 951,973	\$ 524,403 248,720 99,813 872,936	12/31/17 \$ 1,683,701 12,348,560 8,979,757 1,270,916 813,171 23,412,404
Capital assets being depreciated Building Vehicles Shop equipment Office equipment Total Capital Assets Being Depreciated Total Capital Assets	1/1/17 \$ 1,683,701 12,261,576 8,688,445 1,519,636 863,710 23,333,367 25,017,068	\$ - 86,984 815,715 - 49,274 951,973	\$ 524,403 248,720 99,813 872,936	12/31/17 \$ 1,683,701 12,348,560 8,979,757 1,270,916 813,171 23,412,404 25,096,105
Capital assets being depreciated Building Vehicles Shop equipment Office equipment Total Capital Assets Being Depreciated Total Capital Assets	1/1/17 \$ 1,683,701 12,261,576 8,688,445 1,519,636 863,710 23,333,367 25,017,068 (4,905,042)	\$ - 86,984 815,715 - 49,274 951,973	\$ 524,403 248,720 99,813 872,936	12/31/17 \$ 1,683,701 12,348,560 8,979,757 1,270,916 813,171 23,412,404
Capital assets being depreciated Building Vehicles Shop equipment Office equipment Total Capital Assets Being Depreciated Total Capital Assets Less: Accumulated depreciation Building	1/1/17 \$ 1,683,701 12,261,576 8,688,445 1,519,636 863,710 23,333,367 25,017,068 (4,905,042) (4,955,531)	\$ - 86,984 815,715 - 49,274 951,973 951,973	\$ 524,403 248,720 99,813 872,936 872,936	12/31/17 \$ 1,683,701 12,348,560 8,979,757 1,270,916 813,171 23,412,404 25,096,105 (5,230,475)
Capital assets being depreciated Building Vehicles Shop equipment Office equipment Total Capital Assets Being Depreciated Total Capital Assets Less: Accumulated depreciation Building Vehicles	1/1/17 \$ 1,683,701 12,261,576 8,688,445 1,519,636 863,710 23,333,367 25,017,068 (4,905,042)	\$ - 86,984 815,715 - 49,274 951,973 951,973 (325,433) (646,962)	\$ 524,403 248,720 99,813 872,936 872,936	12/31/17 \$ 1,683,701 12,348,560 8,979,757 1,270,916 813,171 23,412,404 25,096,105 (5,230,475) (4,183,490)
Capital assets being depreciated Building Vehicles Shop equipment Office equipment Total Capital Assets Being Depreciated Total Capital Assets Less: Accumulated depreciation Building Vehicles Shop equipment	1/1/17 \$ 1,683,701 12,261,576 8,688,445 1,519,636 863,710 23,333,367 25,017,068 (4,905,042) (4,055,531) (1,229,607)	\$ - 86,984 815,715 - 49,274 951,973 951,973 (325,433) (646,962) (202,126)	\$ 524,403 248,720 99,813 872,936 872,936 519,003 248,619	12/31/17 \$ 1,683,701 12,348,560 8,979,757 1,270,916 813,171 23,412,404 25,096,105 (5,230,475) (4,183,490) (1,183,114)
Capital assets being depreciated Building Vehicles Shop equipment Office equipment Total Capital Assets Being Depreciated Total Capital Assets Less: Accumulated depreciation Building Vehicles Shop equipment Office equipment	1/1/17 \$ 1,683,701 12,261,576 8,688,445 1,519,636 863,710 23,333,367 25,017,068 (4,905,042) (4,055,531) (1,229,607) (648,173)	\$ - 86,984 815,715 - 49,274 951,973 951,973 (325,433) (646,962) (202,126) (67,407)	\$ 524,403 248,720 99,813 872,936 872,936 519,003 248,619 99,800	12/31/17 \$ 1,683,701 12,348,560 8,979,757 1,270,916 813,171 23,412,404 25,096,105 (5,230,475) (4,183,490) (1,183,114) (615,780)

NOTES TO FINANCIAL STATEMENTS
As of and for the Years Ended December 31, 2018 and 2017

NOTE 5 - OPERATING SUBSIDIES

The transit receives operating subsidies from the federal, state and local governments. The transit submits an annual request for federal and state subsidies. Federal subsidies are provided for preventative maintenance and third party contracting while state subsidies are limited by: 1) the maximum amount of the grant award; 2) five times the local contribution; and 3) the nonfederal share of the audited operating deficit. The transit combined state and federal operating assistance shall not exceed 60% of audited operating expenses.

State operating assistance is received in quarterly payments from the Wisconsin Department of Transportation. A portion of the fourth quarter is withheld pending final audit by the DOT staff.

Local subsidies are contributions made by the City of Waukesha, Waukesha County, and the Town of Brookfield based on their applicable share of revenues. Operating assistance for 2018 and 2017 was as follows:

	2018	2017
Governmental Unit	 	
Federal (net of amounts passed to sub recipients)	\$ 1,020,974	\$ 996,478
Federal/City – tire lease	32,715	31,165
Federal-CMAQ	11,028	18,415
State of Wisconsin	3,828,949	3,958,040
State Paratransit Aid	85,154	84,349
Local		
City of Waukesha	1,270,235	1,080,942
Waukesha County	1,018,774	930,331
Town of Brookfield	 7,879	 7,818
Totals	\$ 7,275,708	\$ 7,107,538

In 2018, the State of Wisconsin Department of Transportation (DOT) completed the final review of the operating grants for 2016, which resulted in additional money due back to the transit. The additional \$5,743 of state aid was recognized in 2018.

NOTES TO FINANCIAL STATEMENTS As of and for the Years Ended December 31, 2018 and 2017

NOTE 6 – Long-Term Obligations

LONG-TERM OBLIGATIONS SUMMARY

	1/1/18 Balance	A	dditions	Re	ductions	12/31/18 Balance	Due Within One Year
Other liabilities Compensated absences	\$ 105,056 344,902	\$	60,156	\$	82,599	\$ 105,056 322,459	\$ - -
Totals	\$ 449,958	\$	60,156	\$	82,599	\$ 427,515	<u>\$</u> _
	1/1/17 Balance	A	dditions	Re	ductions	12/31/17 Balance	Due Within One Year
Other liabilities Compensated absences	\$ 105,056 402,831	\$	- 62,591	\$	120,520	\$ 105,056 344,902	\$ - -
Totals	\$ 507,887	\$	62,591	\$	120,520	\$ 449,958	\$ -

In addition to the liabilities above, information on the net pension liability (asset) is provided in Note 8, and information on the Net OPEB liability (asset) is provided in Note 9.

NOTE 7 - NET POSITION

GASB No. 34 requires the classification of net position into three components – net investment in capital assets; restricted; and unrestricted. These classifications are defined as follows:

Net investment in capital assets – This component of net position consists of capital assets, including restricted capital assets, net of accumulated depreciation and reduced by the outstanding balances of any bonds, mortgages, notes, or other borrowings that are attributable to the acquisition, construction, or improvement of those assets. If there are significant unspent related debt proceeds at year-end, the portion of the debt attributable to the unspent proceeds are not included in the calculation of net investment in capital assets. Rather, that portion of the debt is included in the same net position component as the unspent proceeds. As of December 31, 2018 and 2017, Waukesha Metro Transit does not have any outstanding debt.

Restricted – This component of net position consists of constraints placed on net asset use through external constraints imposed by creditors (such as through debt covenants), grantors, contributors, or laws or regulations of other governments or constraints imposed by law through constitutional provisions or enabling legislation. As of December 31, 2018, Waukesha Metro Transit has a restricted net position for the pension asset.

Unrestricted net position – The component of net position consist of net position that does not meet the definition of "restricted" or "net investment in capital assets."

When both restricted and unrestricted resources are available for use, it is the transit's policy to use restricted resources first, then unrestricted resources as they are needed.

NOTES TO FINANCIAL STATEMENTS
As of and for the Years Ended December 31, 2018 and 2017

NOTE 8 - EMPLOYEE RETIREMENT SYSTEM

The city participates in the Wisconsin Retirement System (WRS). The Transit has one employee who is WRS eligible and is allocated a share of the city's pension related assets, deferred outflows of resources, deferred inflows of resources, liabilities and pension expense based on their proportionate share of employer contributions made to WRS related to the one employee

Generally accepted accounting principles require disclosures related to defined benefit pension plans including a description of the plan, information about the net pension liability (asset), and amounts payable by the employer to the plan. Please see the citywide statements for this information as it relates to WRS. The Transit's proportionate share of the city's pension related assets, deferred outflows of resources, deferred inflows of resources, liabilities and pension expense are included in these statements.

NOTE 9 – OTHER POSTEMPLOYMENT BENEFITS

The city participates in the Local Retiree Life Insurance Fund (LRLIF). The transit has one employee who is LRLIF eligible and is allocated a share of the city's OPEB related liability, deferred outflows of resources, deferred inflows of resources, and OPEB expense based on their proportionate share of employer contributions made to LRLIF related to the one employee.

Generally accepted account principles require disclosures related to defined benefit OPEB plans including a description of the plan, information about the net OPEB liability (asset), and amounts payable by the employer to the plan. Please see the citywide statements for this information as it relates to LRLIF. The transit's proportionate share of the city's OPEB related liability, deferred outflows of resources, deferred inflows of resources, and OPEB expense are included in these statements.

NOTE 10 - RISK MANAGEMENT (COMMERCIAL/SELF INSURANCE)

The transit is exposed to various risks of loss related to torts; theft of, damage to, or destruction of assets; errors, and omissions; worker's compensation; and health care of its employees. These risks are covered through the purchase of commercial insurance, with minimal deductibles. Settled claims have not exceeded the commercial liability in any of the past three years. There were no significant reductions in coverage compared to the prior year.

TRANSIT MUTUAL INSURANCE CORPORATION OF WISCONSIN (TMI)

Transit Mutual Insurance Corporation of Wisconsin (TMi) is a municipal mutual insurance corporation, which insures auto liability and vehicle physical damage for municipally-owned transit systems in Wisconsin. Each insured property is an owner of the mutual insurance corporation. The city insures its transit systems' auto liability and physical damage with TMi and is an owner of the corporation.

Effective June 1, 2016, TMi issued to the city an auto liability insurance policy with a combined single limit coverage of \$10,000,000. In addition, the city's policy provides for \$25,000 per person and \$50,000 per accident in uninsured motorist insurance.

The physical damage policy issued by TMi to the city provides collision and comprehensive coverage for the lesser of the agreed value or the cost of repairs minus a \$500 per accident deductible for private passenger and service units and a \$1,000 per accident deductible for bus units.

NOTES TO FINANCIAL STATEMENTS
As of and for the Years Ended December 31, 2018 and 2017

NOTE 10 - RISK MANAGEMENT (COMMERCIAL/SELF INSURANCE) (cont.)

Management of TMi consists of a board of directors comprised of one representative for each member. The city does not exercise any control over the activities of the corporation beyond its representation on the board of directors.

Premiums are determined in advance of each premium year, which begins on January 1. TMi is an assessable mutual; accordingly, the board of directors may require that supplemental contributions be made by members to ensure adequate funds are available to meet the obligations applicable to the premium year. Members are required by Wisconsin statute and TMi bylaws to fund any deficit attributable to a premium year during which they were a member. TMi was incorporated in 1985 and began issuing insurance policies in 1986; there has never been a member assessment beyond the annual premiums.

The city's share of this corporation is 3.96% for auto liability and 10.24% of physical damage liability. A list of the other members and their share of participation is available in the TMi report, which is available from TMi, PO Box 1135, Appleton, WI 54915-1483 or by email from tmi@transitmutual.com.

NOTE 11 - COMMITMENTS AND CONTINGENCIES

GRANTS

Waukesha Metro Transit has received federal and state grants for specific purposes that are subject to review and audit by the grantor agencies. Such audits could lead to requests for reimbursements to the grantor agency for expenditures disallowed under terms of the grants. Management believes such disallowances, if any, would be immaterial.


LONG TERM CONTRACTS FOR PURCHASED TRANSPORTATION

The transit has certain contracts for purchased transportation that extend beyond year-end.

Waukesha Metro Transit has contracted with Transdev to provide management and operational staffing. As such, substantially all employees are employees of Professional Transit Management of Waukesha, Inc. (a subsidiary of Transdev); however, labor and benefits are recorded in compliance with the Federal Transit Administration chart of accounts. For the years ended December 31, 2018 and 2017, the transit paid \$122,666 and \$129,272, respectively, in retirement costs for the retirement plan maintained by Professional Transit Management of Waukesha, Inc.

NOTE 12 - SUBSEQUENT EVENTS

The transit evaluated subsequent events through the date that the financial statements were available to be issued, for events requiring recording or disclosure in the financial statements.



DETAILED SCHEDULE OF WAUKESHA TRANSIT COMMISSION -STATEMENTS OF REVENUES, EXPENSES AND CHANGES IN NET POSITION - REGULATORY BASIS As of December 31, 2018 and 2017

			2018	 2017
	REVENUE			
401.	Passenger fares for transit service	\$	1,298,823	\$ 1,269,274
406.	Nontransportation revenues		66,493	69,686
407.	Nontransportation revenues - route administration		143,392	140,031
408.	City tire lease grant revenue		6,543	6,233
408.	Federal tire lease grant revenue		26,172	24,932
409.	Local cash grants, reimbursements and transfers - operating		2,296,888	2,019,091
409.	Refund prior year state grant close-outs		5,743	100 125
409.105	Local cash grants, reimbursements and transfers - capital		219,336	198,135
411. 411.105	State cash grants and reimbursements - operating State cash grants and reimbursements - capital		3,828,949 646,400	3,958,040
411.103	State paratransit aid		85,154	84,349
411.	State I-94 Subsidy		00,104	244,384
413.	Federal cash grants and reimbursements - operating		1,020,974	996,478
413.	CMAQ grant		11,028	18,415
413.105	Federal cash grants and reimbursements - capital		118,640	 741,898
	TOTAL REVENUE		9,774,535	 9,770,946
	EXPENSES – BY OBJECT CLASS TOTAL			
501.01	Operations salaries and wages		1,459,810	1,406,563
501.02	Other salaries and wages		912,702	869,816
502.	Fringe benefits and FICA		1,480,715	1,477,297
503.	Services		577,950	575,313
504.01	Fuel and lubricants		360,587	274,370
504.02	Tires and tubes		32,715	31,165
504.99	Other materials and supplies		126,736	145,272
505.	Utilities		79,810	86,296
506.	Casualty and liability costs		133,809	175,059
507.	Taxes		394	364
508.	Purchased transportation		3,602,239	3,762,508
509.	Miscellaneous expense		19,951	 29,545
	Total Operation and Maintenance Expenses		8,787,418	8,833,568
	Reconciling items			
513.	Loss (gain) on asset disposal		2,742	(2,655)
513.	Depreciation		1,099,402	 1,242,036
	Total Reconciling Items		1,102,144	 1,239,381
	TOTAL EXPENSES AND RECONCILING ITEMS		9,889,562	 10,072,949
	CHANGE IN NET POSITION		(115,027)	(302,003)
	NET POSITION - Beginning of Year	1	4,783,066	 15,085,069
	NET POSITION - END OF YEAR	<u>\$ 1</u>	4,668,039	\$ 14,783,066

WAUKESHA TRANSIT COMMISSION RECONCILIATION OF REVENUES AND EXPENSES TO WISDOT AND FEDERAL RECOGNIZED REVENUES AND EXPENSES - REGULATORY BASIS For the Year Ended December 31, 2018

	_	Per WisDOT Guidelines	Per Federal Guidelines
Revenues from Waukesha Transit Commission's records	\$	9,774,535	\$ 9,774,535
Less: Unrecognized Revenues			
406. Nontransportation revenues		526	66,493
407. Nontransportation revenues - route administration		143,392	143,392
408. Local tire lease revenue		6,543	6,543
409. Local operating assistance and transfers		2,296,888	2,296,888
409.105 Local assistance and transfers - capital		219,336	219,336
411. State operating assistance		3,828,949	3,828,949
411. State paratransit aid		85,154	85,154
411.105 State capital grants		646,400	646,400
413. Federal operating assistance		1,020,974	1,020,974
413. Federal tire lease revenue		26,172	26,172
413. Federal mandatory transit improvement revenue		-	-
413. CMAQ grant		11,028	11,028
413.105 Other nonoperating revenues (capital funding & subrecipient costs)	118,640	118,640
ADJUSTED REVENUES	<u>\$</u>	1,370,533	\$ 1,304,566
Expenses from Waukesha Transit Commission's records	\$	9,889,562	\$ 9,889,562
Less: Nonrecognized Expenses			
513. Depreciation		1,099,402	1,099,402
513. Loss (gain) on asset disposal		2,742	2,742
oto. Loss (gain) on asset disposal		2,172	2,172
Less: CMAQ Grant Funding - not eligible (mkt/night service) - 100%		13,785	13,785
Less: WisDOT Paratransit Costs - not eligible		85,154	-
Less: Cumulative life insurance implementation		2,846	-
RECOGNIZED EXPENSES	\$	8,685,633	\$ 8,773,633
RECOGNIZED DEFICITS	\$	(7,315,100)	\$ (7,469,067)

WAUKESHA TRANSIT COMMISSION COMPUTATION OF THE DEFICIT DISTRIBUTION AMONG THE SUBSIDY GRANTORS For the Year Ended December 31, 2018

FEDERAL SECTION 9 FUNDS								
Preventative maintenance Federal tire lease grant revenue Capital cost of third party contracting Maximum Federal Share Per Grant Awards	\$ 495,687 29,600 525,287	\$ 1,050,574						
STATE F	UNDS							
WisDOT Recognized Deficit		\$ 7,315,100						
WisDOT Recognized Expenses	\$ 8,685,633							
60% Times Recognized Expenses Less: Federal share	5,211,379 1,050,574							
		\$ 4,160,805						
WisDOT Contract Maximum		\$ 3,828,949						
Local Operating Subsidy	\$ 2,296,888							
5 Times Operating Subsidy		\$ 11,484,440						
State Share – Contractual Amount			\$ 3,828,949					
SUMMARY OF 2018 OPE	RATIONAL FUNI	DING *						
	Received in 2018	Receivable 12/31/18	Totals					
Federal Section 9 Funds State Funds – Operating Local Funds	\$ 919,456 3,828,949 1,931,068	\$ 101,518 - 365,820	\$ 1,020,974 3,828,949 2,296,888					
Total Funding	\$ 6,679,473	\$ 467,338	\$ 7,146,811					

^{*} Excludes local, state and federal capital assistance, CMAQ, WETAP, or prior year activity.