

August 5, 2019

Project Plan for the Territory & Project Plan Amendment of Tax Incremental District No. 20

CITY OF WAUKESHA, WISCONSIN

Organizational Joint Review Board Meeting Held: August 13, 2019

Public Hearing Held: August 14, 2019

Consideration for Approval by Plan Commission: August 14, 2019

Consideration for Adoption by Common Council: September 3, 2019

Consideration for Approval by the Joint Review Board: September 17, 2019









Tax Incremental District No. 20 Territory & Project Plan Amendment

City of Waukesha Officials

Common Council

Shawn Reilly Mayor

Don Paul Browne Council Member Council Member Eric Payne Cassie Rodriguez Council Member Joe Pieper Council Member Council Member Peter Bartels Jack Wells Council Member Daniel J. Manion Council Member Elizabeth Moltzan Council Member Kathleen M. Cummings Council Member Council Member Steve Johnson Leonard Miller Council Member Council Member **Aaron Perry** Council Member Dean Lemke Rick Lemke Council Member Council Member Cory Payne

City Staff

Gina Kozlik City Clerk - Treasurer
Kevin Lahner City Administrator

Jennifer Andrews Community Development Director

Rich Abbott City Finance Director

Brian Running City Attorney

Plan Commission

Mayor Shawn N. Reilly, Chair R.G. Keller

Peter Bartels, Alderman Wayne Merchle Jack Wells, Alderman Corey Montiho

Joan Francoeur

Joint Review Board

Mayor Shawn Reilly City Representative
Andrew Thelke Waukesha County

Jane Kittel Waukesha County Area Technical College District

Todd Gray Waukesha School District

Mike Payne Public Member

Table of Contents

EXECUTIVE SUMMARY	5
TYPE AND GENERAL DESCRIPTION OF DISTRICT	8
PRELIMINARY MAP OF ORIGINAL DISTRICT BOUNDARY AND TERRITORY AMENDMENT AREA	
MAP SHOWING EXISTING USES AND CONDITIONS WITHIN THE TERRITORY TO BE ADDED	10
PRELIMINARY PARCEL LIST AND ANALYSIS WITHIN THE TERRITORY TO BE ADDED	11
EQUALIZED VALUE TEST	12
STATEMENT OF KIND, NUMBER AND LOCATION OF PROPOSED PUBLIC WORKS AND OTHER PROJECTS	
MAP SHOWING PROPOSED IMPROVEMENTS AND USES WITHIN THE TERRITORY TO BE ADDI	
DETAILED LIST OF ADDITIONAL AND/OR UPDATED PROJECT COSTS	
ECONOMIC FEASIBILITY STUDY, FINANCING METHODS, AND THE TIME WHEN COSTS OR MONETARY OBLIGATIONS RELATED ARE TO BE INCURRED	16
ANNEXED PROPERTY	23
ESTIMATE OF ADDITIONAL PROPERTY TO BE DEVOTED TO RETAIL BUSINESS	23
PROPOSED ZONING ORDINANCE CHANGES	23
PROPOSED CHANGES IN MASTER PLAN, MAP, BUILDING CODES AND CITY OF WAUKESHA ORDINANCES	23
RELOCATION	24
ORDERLY DEVELOPMENT AND/OR REDEVELOPMENT OF THE CITY OF WAUKESHA	24
LIST OF ESTIMATED NON-PROJECT COSTS	24
OPINION OF ATTORNEY FOR THE CITY OF WAUKESHA ADVISING WHETHER THE PLAN IS COMPLETE AND COMPLIES WITH WISCONSIN STATUTES 66.1105	25
CALCULATION OF THE SHARE OF PROJECTED TAX INCREMENTS ESTIMATED TO BE PAID BY	

SECTION 1: Executive Summary

Description of District

Type of District, Size and Location

Tax Incremental District ("TID") No. 20 (the "TID" or "District") is an existing industrial district, which was created by a resolution of the City of Waukesha ("City") Common Council adopted on August 17, 2010 (the "Creation Resolution").

Amendments

The District has not been previously amended.

Purposes of this Amendment

To further facilitate development and/or redevelopment within areas adjacent to the District, the City desires to amend its boundaries to add territory. A map, located in Section 3 of this plan, identifies the Territory to be added and its geographic relationship to the existing District's boundaries. The area to be added to the District's boundaries is currently within the boundaries of the existing Tax Incremental District No. 12.

This amendment will cause territory to be added to the District, providing incentive and opportunities for additional private development and redevelopment.

This amendment will modify the categories, locations or costs of the Projects to be undertaken, providing incentive and opportunities for additional private development and redevelopment.

Estimated Total Project Expenditures

The City anticipates making project expenditures of approximately \$500,000 to undertake projects in the amendment areas as listed in this Project Plan. The City does not intend to make additional project expenditures within the original District area. It is anticipated that the remaining and additional projects will be completed in one phase. The Expenditure Period of this District terminates on August 17, 2025. The remaining and additional projects to be undertaken pursuant to this Project Plan are expected to be financed with Municipal Revenue Obligations issued in 2021, however, the City may use other alternative financing methods which may provide overall lower costs of financing, preserve debt capacity, mitigate risk to the City, or provide other advantages as determined by the Common Council. A discussion and listing of other possible financing mechanisms, as well as a summary of project financing by phase is located in Section 10 of this plan.

Economic Development

As a result of the amendment of this District, the City projects that additional land and improvements value of approximately \$4,530,000 will be created as a result of new development, redevelopment, and appreciation in the value of existing properties. A table detailing assumptions as to the timing of new development and redevelopment, and associated values is located in Section 10 of this plan. In addition, the amendment of the District is expected to result in further economic benefits as detailed in the Summary of Findings hereafter.

Expected Termination of District

TID No. 20 has a maximum statutory life of 20 years, and must close not later than August 17, 2030, resulting in a final collection of increment in budget year 2031. Pre-amendment cash flow projections

indicate that the entire available life of the District will be not be sufficient to retire current District liabilities. Based on the Economic Feasibility Study located in Section 10 of this Plan, amendment of the District would improve the cumulative cash balance of the District, however the District would not recover all liabilities by the end of 2031. The District would also not recover all liabilities by the end of 2037, assuming the District's life would be extended by a maximum of six years as allowed under State Statutes.

Summary of Findings

As required by Wisconsin Statutes Section 66.1105, and as documented in this Project Plan Amendment and the exhibits contained and referenced herein, the following findings are made:

- 1. That "but for" amendment of this District, the additional development projected to occur within the amendment areas as detailed in this Project Plan: 1) would not occur; or 2) would not occur in the manner at the values, or within the timeframe desired by the City. In making this determination, the City has considered the following information:
 - Some sites proposed for development and/or redevelopment have remained vacant for several years due to substantial onsite development expenses necessary for development to occur. Given that the sites have not developed as would have been expected under normal market conditions, it is the judgment of the City that the use of tax incremental financing ("TIF") will be required to provide the necessary infrastructure inducements to encourage development on the sites consistent with that desired by the City.
 - In order to make the amendment areas suitable for development and/or redevelopment, the City will need to make a substantial investment to pay for the costs of: development incentive payments in order to allow for development to occur within the District. Due to the extensive initial investment in public infrastructure and/or rehabilitation that is required in order to allow development and/or redevelopment to occur, the City has determined that development and/or redevelopment of the amendment area will not occur solely as a result of private investment. Accordingly, the City finds that absent the use of TIF, development and/or redevelopment of the amendment area is unlikely to occur.
 - Due to its geographic location and market conditions, the City has seen little growth or new investment in the community. Net new construction within the City for the period of 2015 to 2019 has averaged only 1.10%. Absent the use of Tax Increment Financing (TIF), this trend is likely to continue. Use of TIF will provide the City with the means to stimulate new development in the amended area.
- 2. The economic benefits of amending the Tax Incremental District, as measured by increased employment, business and personal income, and property value, are sufficient to compensate for the cost of the improvements. In making this determination, the City has considered the following information:
 - As demonstrated in the Economic Feasibility Section of this Project Plan, the total tax increments
 projected to be collected substantially increase the overall financial position of the District.
 Furthermore any future expenses within the are more than sufficient to pay for the actual and
 proposed Project Costs within the original District and the amended areas. On this basis alone,
 the finding is supported.

- 3. The benefits of the proposal outweigh the anticipated tax increments to be paid by the owners of property in the overlying taxing jurisdictions.
 - If approved, the boundary amendment would become effective for valuation purposes as of January 1, 2019. As of this date, the values of all existing development would be frozen and the property taxes collected on this base value would continue to be distributed amongst the various taxing entities as they currently are now. Taxes levied on any additional value established within the amendment area due to new construction, renovation or appreciation of property values occurring after January 1, 2019 would be collected by the TID and used to repay the costs of TIF-eligible projects undertaken within the District.
 - Given that additional development is not likely to occur or in the same manner without the use of tax incremental financing (see finding # 1), and since the District will generate additional economic benefits that are more than sufficient to compensate for the additional cost of the improvements (see Finding #2), the City reasonably concludes that the overall additional benefits of the District outweigh the anticipated tax increments to be paid by the owners of property in the overlying taxing jurisdictions. It is further concluded that since the "but for" test is satisfied, there would, in fact, be no foregone tax increments to be paid in the event the District is not amended. As required by Section 66.1105(4)(i)4., a calculation of the share of projected tax increments estimated to be paid by the owners of property in the overlying taxing jurisdictions has been made and can be found in Appendix A of the Project Plan.
- 4. Not less than 50% by area of the real property within the District, as amended, is suitable for industrial sites within the meaning of Wisconsin Statutes Section 66.1101 and has been zoned for industrial use. Any real property within the District that was found suitable for industrial sites and was zoned for industrial use at the time of the creation of the District will remain zoned for industrial use for the life of the District. Additionally, any real property within the Territory incorporated **OR** removed by this Amendment that is found suitable for industrial sites and is zoned for industrial use at the time of the Amendment of the District will remain zoned for industrial use for the remaining life of the District.
- 5. Based upon the findings, as stated above, and the original findings as stated in the Creation Resolution, the District remains declared an industrial District based on the identification and classification of the property included within the District.
- 6. The project costs will not change as a result of this amendment.
- 7. There are no additional improvements as a result of this amendment.
- 8. The equalized value of the taxable property within the territory to be added to the District by this amendment, plus the value increment of all other existing tax incremental districts within the City, does not exceed 12% of the total equalized value of taxable property within the City.
- 9. The City estimates that less than 35% of the territory within the District, as amended, will be devoted to retail business at the end of the District's maximum expenditure period, pursuant to Wisconsin Statutes Sections 66.1105(5)(b) and 66.1105(6)(am)1.
- 10. The Project Plan for the District, as amended, is feasible, and is in conformity with the Master Plan of the City.

SECTION 2:

Type and General Description of District

The District was created under the authority provided by Wisconsin Statutes Section 66.1105 on August 17, 2010 by resolution of the Common Council. The District's valuation date, for purposes of establishing base value, was January 1, 2010.

The existing District is an "Industrial District," created on a finding that at least 50%, by area, of the real property within the District was zoned and suitable for industrial sites within the meaning of Wisconsin Statutes Section 66.1101. The District will remain in compliance with this finding after the addition of the Territory identified in this Amendment. The Preliminary Parcel list found in Section 5 of this plan provides a calculation demonstrating continued compliance with the 50% test.

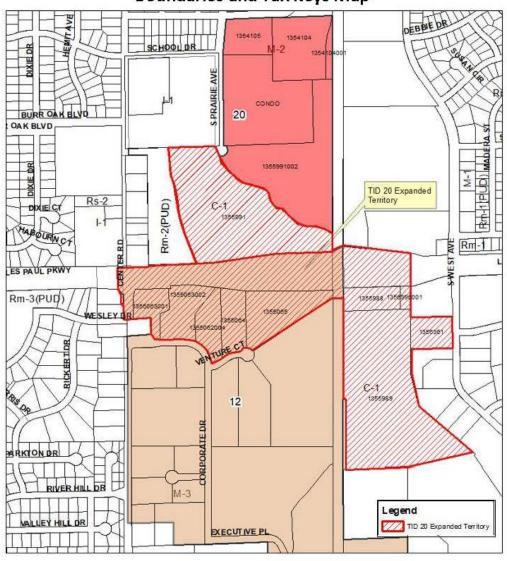
Wisconsin Statutes Section 66.1105(4)(h)2. provides authority for a City to amend the boundaries of an existing Tax Increment District for purposes of adding and/or subtracting territory up to a total of four times during the life of the District. The boundaries of the District have not previously been amended.

This Project Plan Amendment supplements and does not supersede or replace any component of the original Project Plan unless specifically stated. All components of the original Project Plan remain in effect.

A map depicting the boundaries of the District is found in Section 3 of this Plan. Based upon the findings as stated above, and the original findings as stated in the Creation Resolution, the District remains an industrial District based on the identification and classification of the property included within the District.

SECTION 3: Preliminary Map of Original District Boundary and Territory Amendment Area Identified

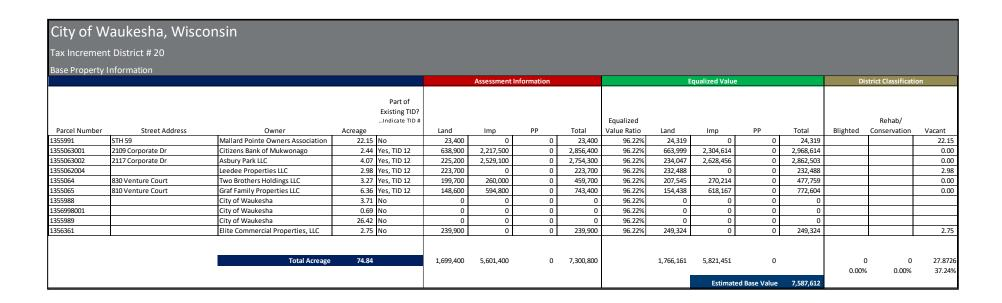
City of Waukesha
Tax Incremental District Number 20, Amendment #1
Boundaries and Tax Keys Map



SECTION 4: Map Showing Existing Uses and Conditions Within The Territory To Be Added

There will be no change to the existing uses and conditions within the District as a result of this amendment. A copy of this map can be found in the Original project plan document.

SECTION 5: Preliminary Parcel List and Analysis Within The Territory To Be Added



SECTION 6: Equalized Value Test

The following calculations demonstrate that the City is in compliance with Wisconsin Statutes Section 66.1105(4)(gm)4.c., which requires that the equalized value of the Territory to be added to the District, plus the value increment of the District being amended, plus the value increment of all other existing tax incremental districts, does not exceed 12% of the total equalized value of taxable property within the City.

The equalized value of the Territory to be incorporated by this Amendment, plus the increment value of TID No. 20, plus the value increment of all other existing tax incremental districts within the City, totals \$292,365,212. This value is less than the maximum of \$769,732,236 in equalized value that is permitted for the City of Waukesha. The City is therefore in compliance with the statutory equalized valuation test and may proceed with amendment of this District.

City of Waukesha, Wisconsin								
Tax Increment District # 20								
Valuation Test Compliance Complia	alculation							
District Creation Date	8/17/2010							
	Valuation Data Currently Available 2018							
Total EV (TID In)	6,414,435,300							
12% Test	769,732,236							
Total Existing Increment	284,777,600							
Projected Base of New or Amended District	7,587,612							
Less Value of Any Underlying TID Parcels	0							
Total Value Subject to 12% Test	292,365,212							
Compliance	PASS							

SECTION 7:

Statement of Kind, Number and Location of Proposed Public Works and Other Projects

The following is a list of public works and other TIF-eligible projects that the City has implemented, or expects to implement, within the original District or within the Territory to be incorporated by this Amendment. Any costs directly or indirectly related to the public works and other projects are considered "Project Costs" and eligible to be paid with tax increment revenues of the District.

Miscellaneous

Cash Grants (Development Incentives)

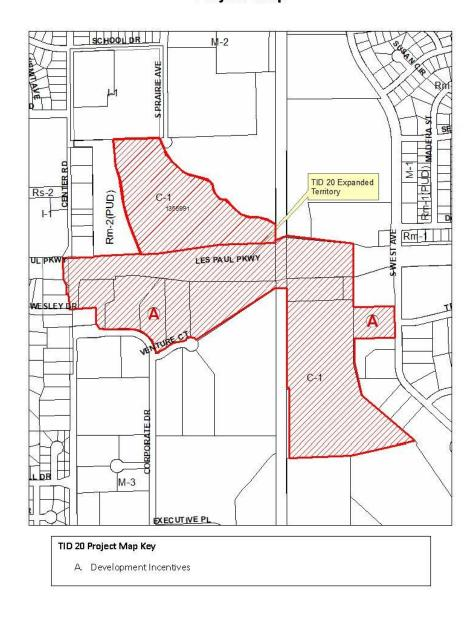
The City may enter into agreements with property owners, lessees, or developers of land located within the District for the purpose of sharing costs to encourage the desired kind of improvements and assure tax base is generated sufficient to recover Project Costs. No cash grants will be provided until the City executes a developer agreement with the recipient of the cash grant. Any payments of cash grants made by the City are eligible Project Costs.

This is an additional project expense in and above what was approved as part of the initial District Creation.

SECTION 8:

Map Showing Proposed Improvements and Uses Within The Territory To Be Added

City of Waukesha
Tax Incremental District Number 20, Amendment #1
Project Map



SECTION 9:

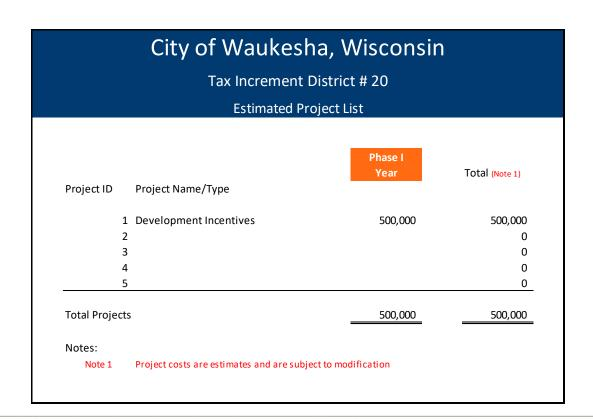
Detailed List of Additional and/or Updated Project Costs

This Section contains information relative to the specific projects and expenditures that the City anticipates it will undertake or make within the Territory to be incorporated into the District by this Amendment. As part of this Amendment, the City is modifying the project cost estimates for the original District area to add additional projects. Details with respect to the added projects can be found within this Section.

All costs are based on 2019 prices and are preliminary estimates. The City reserves the right to increase these costs to reflect inflationary increases and other uncontrollable circumstances between 2019 and the time of construction. The City also reserves the right to increase certain Project Costs to the extent others are reduced or not implemented without amending the Plan. The tax increment allocation is preliminary and is subject to adjustment based upon the implementation of the Plan.

This Plan is not meant to be a budget, nor an appropriation of funds for specific projects, but a framework within which to manage projects. All costs included in the Plan are estimates based on best information available. The City retains the right to delete projects or change the scope and/or timing of projects implemented as they are individually authorized by the Common Council, without further amending this Plan.

Proposed TIF Project Cost Estimates



SECTION 10:

Economic Feasibility Study, Financing Methods, and the Time When Costs or Monetary Obligations Related are to be Incurred

The information and exhibits contained within this Section demonstrate that the District, as proposed to be amended by the addition of territory, will remain economically feasible insofar as:

- The City has available to it the means to secure the necessary financing required to accomplish
 the remaining projects contained within this Plan. A listing of "Available Financing Methods"
 follows.
- The City expects to complete the remaining projects in one or multiple phases, and can adjust the timing of implementation as needed to coincide with the pace of private development and/or redevelopment. A discussion of the phasing and projected timeline for project completion is discussed under "Plan Implementation" within this Section. A table identifying the financing method for each phase and the time at which that financing is expected to be incurred is included.
- The development anticipated to occur as a result of the continued implementation of this Plan will generate sufficient tax increments to pay for the cost of the projects. Within this Section are tables identifying: 1) the development and/or redevelopment expected to occur, 2) an updated projection of tax increments to be collected resulting from that development and/or redevelopment and other economic growth within the District, and 3) an updated cash flow model demonstrating that the projected tax increment collections and all other revenues available to the District will be sufficient to pay all Project Costs.

Available Financing Methods

The following is a list of the types of obligations the City may choose to utilize.

Bonds Issued to Developers ("Pay as You Go" Financing)

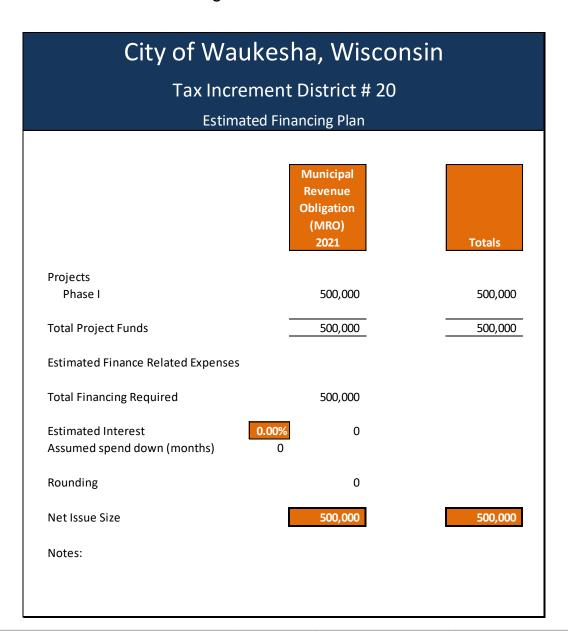
The City may issue a bond or other obligation to one or more developers who provide financing for projects included in this Plan. Repayment of the amounts due to the developer under the bonds or other obligations are limited to an agreed percentage of the available annual tax increments collected that result from the improvements made by the developer. To the extent the tax increments collected are insufficient to make annual payments, or to repay the entire obligation over the life of the District, the City's obligation is limited to not more than the agreed percentage of the actual increments collected. Bonds or other obligations issued to developers in this fashion are not general obligations of the City and, therefore, do not count against the City's statutory borrowing capacity.

Plan Implementation

As stated in the original project plan, projects identified will provide the necessary anticipated governmental services and/or development incentives to the remaining district. The order in which expenditures are made should be adjusted in accordance with development and execution of developer agreements, if any. The City reserves the right to alter the implementation of this Plan to accomplish this objective.

If financing as outlined in this Plan proves unworkable, the City reserves the right to use alternate financing solutions for the projects as they are implemented.

Implementation and Financing Timeline



Development Assumptions

City of Waukesha, Wisconsin

Tax Increment District # 20

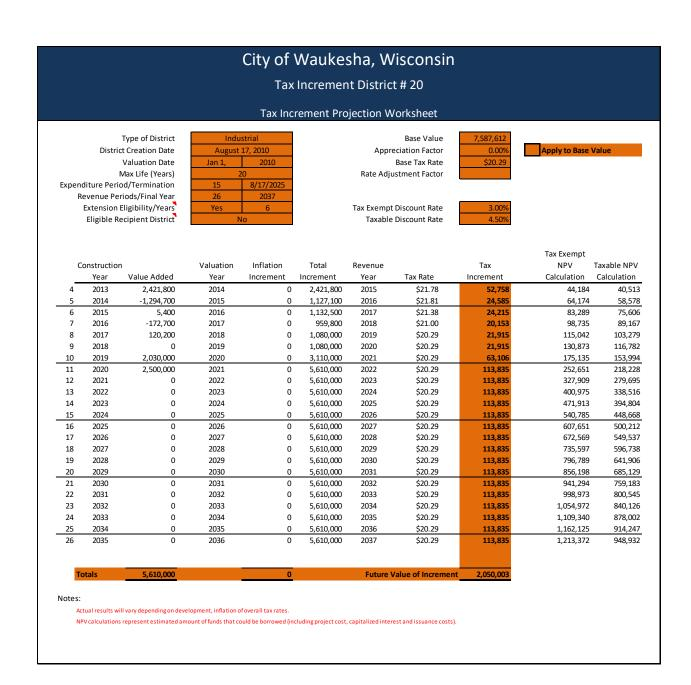
Development Assumptions

Constr	ruction Year	Weldall Addition	Commercial Development	Annual Total	Construction	on Year
4	2010			0	2040	4
1	2010			0	2010	1
2	2011			0	2011	2
3	2012			0	2012	3
4	2013			0	2013	4
5	2014			0	2014	
6	2015			0	2015	6
7	2016			0	2016	7
8	2017			0	2017	8
9	2018			0	2018	9
10	2019	990,957	1,039,043	2,030,000	2019	10
11	2020		2,500,000	2,500,000	2020	11
12	2021			0	2021	12
13	2022			0	2022	13
14	2023			0	2023	14
15	2024			0	2024	15
16	2025			0	2025	16
17	2026			0	2026	17
18	2027			0	2027	18
19	2028			0	2028	19
20	2029			0	2029	20
21	2030			0	2030	21
22	2031			0	2031	22
23	2032			0	2032	23
24	2033			0	2033	24
25	2034			0	2034	25
26	2035			0	2035	26
	Totals	990,957	3,539,043	4,530,000		

Notes:

1. See the increment worksheet for actual development that has occurred by year since the District's creation.

Increment Revenue Projections



City of Waukesha, Wisconsin

Tax Increment District # 20

Tax Increment Projection Worksheet Assuming No Amendment Occurs

Type of District
District Creation Date
Valuation Date
Max Life (Years)
Expenditure Period/Termination
Revenue Periods/Final Year
Extension Eligibility/Years
Eligible Recipient District

Industrial						
August 17, 2010						
Jan 1, 2010						
20						
15	8/17/2025					
26	2037					
Yes 6						
No						

Base Value Appreciation Factor Base Tax Rate Rate Adjustment Factor 7,587,612 0.00% \$20.29

Apply to Base Value

Tax Exempt Discount Rate Taxable Discount Rate 3.00% 4.50%

									Tax Exempt	
	Constructio	n	Valuation	Inflation	Total	Revenue		Tax	NPV	Taxable NPV
	Year	Value Added	Year	Increment	Increment	Year	Tax Rate	Increment	Calculation	Calculation
4	2013	2,421,800	2014	0	2,421,800	2015	\$21.78	52,758	44,184	40,513
5	2014	-1,294,700	2015	0	1,127,100	2016	\$21.81	24,585	64,174	58,578
6	2015	5,400	2016	0	1,132,500	2017	\$21.38	24,215	83,289	75,606
7	2016	-172,700	2017	0	959,800	2018	\$21.00	20,153	98,735	89,167
8	2017	120,200	2018	0	1,080,000	2019	\$20.29	21,915	115,042	103,279
9	2018	0	2019	0	1,080,000	2020	\$20.29	21,915	130,873	116,782
10	2019	990,957	2020	0	2,070,957	2021	\$20.29	42,023	160,347	141,562
11	2020	0	2021	0	2,070,957	2022	\$20.29	42,023	188,962	165,274
12	2021	0	2022	0	2,070,957	2023	\$20.29	42,023	216,744	187,965
13	2022	0	2023	0	2,070,957	2024	\$20.29	42,023	243,717	209,679
14	2023	0	2024	0	2,070,957	2025	\$20.29	42,023	269,904	230,458
15	2024	0	2025	0	2,070,957	2026	\$20.29	42,023	295,329	250,342
16	2025	0	2026	0	2,070,957	2027	\$20.29	42,023	320,012	269,370
17	2026	0	2027	0	2,070,957	2028	\$20.29	42,023	343,977	287,578
18	2027	0	2028	0	2,070,957	2029	\$20.29	42,023	367,244	305,003
19	2028	0	2029	0	2,070,957	2030	\$20.29	42,023	389,833	321,677
20	2029	0	2030	0	2,070,957	2031	\$20.29	42,023	411,765	337,633
21	2030	0	2031	0	2,070,957	2032	\$20.29	42,023	446,049	368,782
22	2031	0	2032	0	2,070,957	2033	\$20.29	42,023	467,341	384,051
23	2032	0	2033	0	2,070,957	2034	\$20.29	42,023	488,014	398,662
24	2033	0	2034	0	2,070,957	2035	\$20.29	42,023	508,084	412,645
25	2034	0	2035	0	2,070,957	2036	\$20.29	42,023	527,570	426,025
26	2035	0	2036	0	2,070,957	2037	\$20.29	42,023	546,488	438,829
	Totals	2,070,957		0		Future \	Value of Increment	879,925		

Notes:

Actual results will vary depending on development, inflation of overall tax rates.

 $NPV \ calculations \ represent \ estimated \ amount \ of funds \ that \ could \ be \ borrowed \ (including \ project \ cost, \ capitalized \ interest \ and \ issuance \ costs).$

Cash Flow

City of Waukesha, Wisconsin Tax Increment District # 20 Cash Flow Projection **Projected Revenues** Expenditures 2010 G.O. Debt Issuance Municipal Revenue Obligation (MRO) Year Exempt 500.000 05/01/21 Other Tax Computer Exempt PP Total Dated Date: Total Principal Increments Principal Principal Est. Rate Interest Expenditures Expenditures Cumulative Outstanding Revenues Interest Admin. Annual Year (53,305)2014 0 0 2014 2015 52,758 6,204 58,962 45,000 48,645 3,643 368 97,656 (38,694)(91,999)2015 2016 24,585 4,081 28,666 50,000 47,543 3,000 939 101,482 (72,816)(164,815)2016 2017 24,215 3,879 28,094 100,000 36,480 10,321 3,963 150,764 (122,670)(287,485)2017 2018 20,153 3,936 24,089 100,000 33,330 12,000 6,588 151,918 (127,829)(415, 314)2018 21,915 29,830 6,588 (277,943)(693, 257) 2019 4,031 139 26,085 255,000 12,610 304,028 2019 2020 21,915 4,031 139 26,085 270,000 19,758 12,610 6,588 308,956 (282,871)(976, 129)2020 2021 63,106 4,031 139 67,276 185,000 8,418 12,610 6,588 212,616 (145,340) (1,121,468) 2021 2022 4,031 139 118,005 6,588 69,927 2022 113,835 50,729 12,610 48,078 (1,073,390) 2023 113,835 4,031 139 118,005 50,729 12,610 6,588 69,927 48,078 (1,025,312) 2023 2024 113,835 4,031 139 118,005 50,729 12,610 6,588 69,927 48,078 (977,234) 2024 2025 113,835 4,031 139 118,005 50,729 12,610 6,588 69,927 48,078 (929, 155)2025 6,588 2026 113,835 4,031 139 118,005 50,729 17,610 74,927 43,078 (886,077) 2026 2027 113,835 4,031 139 118,005 50,729 12,610 6,588 69,927 48,078 (837,999)2027 2028 113,835 4,031 139 118,005 50,729 12,610 6,588 69,927 48,078 (789,921)2028 2029 113,835 4,031 139 118,005 50,729 12,610 6,588 69,927 48,078 (741,842)2029 2030 113,835 4,031 139 118,005 50,729 12,610 6,588 69,927 48,078 2030 (693,764)113,835 4,031 139 6,588 2031 2031 118,005 43,444 12,610 62,642 55,363 (638,401)2032 113,835 4,031 139 118,005 12,610 6,588 19,198 98,807 (539,594)2032 2033 113,835 4,031 139 118,005 12,610 6,588 19,198 98,807 (440,787)2033 2034 113,835 4,031 139 118,005 12,610 6,588 19,198 98,807 (341,981) 2034 2035 113,835 4,031 139 118,005 12,610 6,588 19,198 98,807 (243, 174)2035 2036 113,835 4,031 139 118,005 12,610 6,588 19,198 98,807 (144,367)2036 2037 113,835 4,031 139 118,005 17,610 6,588 24,198 93,807 (50,560)2037 2.050.003 94.689 2.641 2.147.333 1.005.000 224.004 500.000 0 278.554 137.030 2.144.588 Total Notes: Projected TID Closure

City of Waukesha, Wisconsin

Tax Increment District # 20

Cash Flow Projection Assuming No Amendment Occurs

		Projected Revenues Expenditures							Balances				
					2010 G.O. De	bt Issuance							
Year		Exempt											
	Tax	Computer	Exempt PP	Total				Other	Total			Principal	
	Increments	Aid	Aid	Revenues	Principal	Interest	Admin.	Expenditures	Expenditures	Annual	Cumulative	Outstanding	Year
2014	0			0					0	0	(53,305)		2014
2015	52,758	6,204		58,962	45,000	48,645	3,643	368	97,656	(38,694)	(91,999)		2015
2016	24,585	4,081		28,666	50,000	47,543	3,000	939	101,482	(72,816)	(164,815)		2016
2017	24,215	3,879		28,094	100,000	36,480	10,321	3,963	150,764	(122,670)	(287,485)		2017
2018	20,153	3,936		24,089	100,000	33,330	12,000	6,588	151,918	(127,829)	(415,314)		2018
2019	21,915	4,031	139	26,085	255,000	29,830	12,610	6,588	304,028	(277,943)	(693,257)		2019
2020	21,915	4,031	139	26,085	270,000	19,758	12,610	6,588	308,956	(282,871)	(976,129)		2020
2021	42,023	4,031	139	46,193	185,000	8,418	12,610	6,588	212,616	(166,423)	(1,142,552)		2021
2022	42,023	4,031	139	46,193			12,610	6,588	19,198	26,995	(1,115,557)		2022
2023	42,023	4,031	139	46,193			12,610	6,588	19,198	26,995	(1,088,563)		2023
2024	42,023	4,031	139	46,193			12,610	6,588	19,198	26,995	(1,061,568)		2024
2025	42,023	4,031	139	46,193			12,610	6,588	19,198	26,995	(1,034,573)		2025
2026	42,023	4,031	139	46,193			17,610	6,588	24,198	21,995	(1,012,579)		2026
2027	42,023	4,031	139	46,193			12,610	6,588	19,198	26,995	(985,584)		2027
2028	42,023	4,031	139	46,193			12,610	6,588	19,198	26,995	(958,590)		2028
2029	42,023	4,031	139	46,193			12,610	6,588	19,198	26,995	(931,595)		2029
2030	42,023	4,031	139	46,193			12,610	6,588	19,198	26,995	(904,600)		2030
2031	42,023	4,031	139	46,193			12,610	6,588	19,198	26,995	(877,606)		2031
2032	42,023	4,031	139	46,193			12,610	6,588	19,198	26,995	(850,611)		2032
2033	42,023	4,031	139	46,193			12,610	6,588	19,198	26,995	(823,617)		2033
2034	42,023	4,031	139	46,193			12,610	6,588	19,198	26,995	(796,622)		2034
2035	42,023	4,031	139	46,193			12,610	6,588	19,198	26,995	(769,627)		2035
2036	42,023	4,031	139	46,193			12,610	6,588	19,198	26,995	(742,633)		2036
2037	42,023	4,031	139	46,193			17,610	6,588	24,198	21,995	(720,638)		2037
Total	879,925	94,689	2,641	977,255	1,005,000	224,004	278,554	137,030	1,644,588				Total

Notes: Projected TID Closure

SECTION 11:

Annexed Property

There are no lands within the Territory proposed to be included within the District by Amendment that were annexed by the City on or after January 1, 2004.

SECTION 12:

Estimate of Additional Property to be Devoted to Retail Business

The City estimates that less than 35% of the territory within the District, as amended, will be devoted to retail business at the end of the District's maximum expenditure period. This finding is made to fulfill the reporting requirement as contained in Wisconsin Statutes Sections 66.1105(5)(b) and 66.1105(6)(am)1.

SECTION 13:

Proposed Zoning Ordinance Changes

The City does not anticipate the need to change any of its zoning ordinances in conjunction with the implementation of this Amended Project Plan. And any real property within the District that is found suitable for industrial sites and is zoned for industrial use will remain zoned for industrial use for the life of the District.

SECTION 14:

Proposed Changes in Master Plan, Map, Building Codes and City of Waukesha Ordinances

It is expected that this Plan will be complementary to the City's Master Plan. There are no proposed changes to the Master Plan, map, building codes or other City ordinances for the implementation of this Plan.

SECTION 15: Relocation

It is not anticipated there will be a need to relocate persons or businesses in conjunction with this Plan. In the event relocation or the acquisition of property by eminent domain becomes necessary at some time during the implementation period, the City will follow applicable Wisconsin Statutes Section chapter 32.

SECTION 16:

Orderly Development and/or Redevelopment of the City of Waukesha

This amendment will have no impact on the viability of the original District Project Plan as it relates to the orderly development and/or redevelopment of the City.

SECTION 17:

List of Estimated Non-Project Costs

Non-Project Costs are public works projects that only partly benefit the District or are not eligible to be paid with tax increments, or costs not eligible to be paid with TIF funds.

Examples would include:

A public improvement made within the District that also benefits property outside the District. That portion of the total Project Costs allocable to properties outside of the District would be a non-project cost.

A public improvement made outside the District that only partially benefits property within the District. That portion of the total Project Costs allocable to properties outside of the District would be a non-project cost.

Projects undertaken within the District as part of the implementation of this Project Plan, the costs of which are paid fully or in part by impact fees, grants, special assessments, or revenues other than tax increments.

The City does not expect to incur any non-project costs in the implementation of this Project Plan.

SECTION 18:

Opinion of Attorney for the City of Waukesha Advising Whether the Plan is Complete and Complies with Wisconsin Statutes 66.1105



Office of the City Attorney

City Hall, Suite 206 201 Delafield Street Waukesha, Wisconsin 53188-3646 Telephone (262) 524-3520 Fax (262) 650-2569 Email attorneys@waukesha-wi.gov Brian E. Running City Attorney Miles W.B. Eastman Assistant City Attorney Julie M. Gay Assistant City Attorney Anne Marie Iselin Assistant City Attorney Linda M. Lamm Legal Assistant

September 3, 2019

City of Waukesha Common Council 201 Delafield Street Waukesha, Wisconsin 53188 City of Waukesha Plan Commission 201 Delafield Street Waukesha, Wisconsin 53188

Re: Tax Incremental District 20 Project Plan Amendment

To the Members of the Common Council and Plan Commission:

As required by Wis. Stat. §66.1105(4)(f), I have reviewed the proposed Amendment to the Project Plan for Tax Incremental District 20 and all associated documents. It is my opinion that the Amended Project Plan is complete and complies with Wisconsin Statutes §66.1105.

Sincerely,

Copies:

Brian E. Running

Jennifer Andrews, Director of Community Development

Kevin Lahner, City Administrator

Exhibit A:
Calculation of the Share of Projected Tax Increments
Estimated to be Paid by the Owners of Property in the
Overlying Taxing Jurisdictions

	Statement of Ta			y by jurisdictio		
				Percentage		
	County			11,585,106	8.90%	
	Technical Colleg	e		2,219,131	1.70%	
	Municipality	C		68,572,051	52.68%	
	School District			47,798,743	36.72%	
				,		
	Total			130,175,031		
		Technical				
Revenue Year	County	College	Municipality	School District	Total	Revenue Yea
2015	4,695	899	27,791	19,372	52,758	2015
2016	2,188	419	12,951	9,027	24,585	2016
2017	2,155	413	12,756	8,891	24,215	2017
2018	1,794	344	10,616	7,400	20,153	2018
2019	1,950	374	11,544	8,047	21,915	2019
2020	1,950	374	11,544	8,047	21,915	2020
2021	5,616	1,076	33,242	23,172	63,106	2021
2022	10,131	1,941	59,965	41,799	113,835	2022
2023	10,131	1,941	59,965	41,799	113,835	2023
2024	10,131	1,941	59,965	41,799	113,835	2024
2025	10,131	1,941	59,965	41,799	113,835	2025
2026	10,131	1,941	59,965	41,799	113,835	2026
2027	10,131	1,941	59,965	41,799	113,835	2027
2028	10,131	1,941	59,965	41,799	113,835	2028
2029	10,131	1,941	59,965	41,799	113,835	2029
2030	10,131	1,941	59,965	41,799	113,835	2030
2031	10,131	1,941	59,965	41,799	113,835	2031
2032	10,131	1,941	59,965	41,799	113,835	2032
2033	10,131	1,941	59,965	41,799	113,835	2033
2034	10,131	1,941	59,965	41,799	113,835	2034
2035	10,131	1,941	59,965	41,799	113,835	2035
2036	10,131	1,941	59,965	41,799	113,835	2036
2037	10,131	1,941	59,965	41,799	113,835	2037
	182,443	34,947	1,079,876	752,737	2,050,003	- ■
Notes: The projecti		·		752,737 rments of Wiscon		= 1105(4)(i)4.