

EXISTING RIVERWALK - SEE CIVIL AND LANDSCAPE PLANS

21 OCTOBER 2021

1/16" = 1'-0"

Waukesha, Wisconsin

50 (56%) 24 (33%) 7 (11%)

690 SF (27) 839 SF (10) 1121 SF (4) 1250 SF (12) 1290 SF (6)

1240 SF 1150 SF (2) 1580 SF 1008 SF 1420 SF 1234 SF

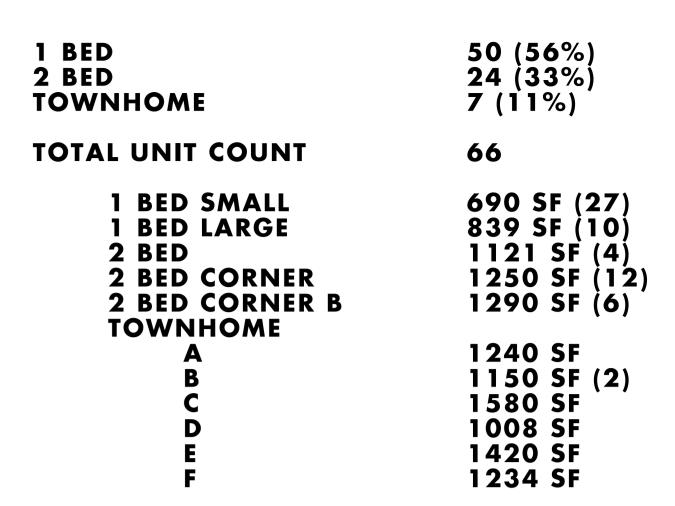
66

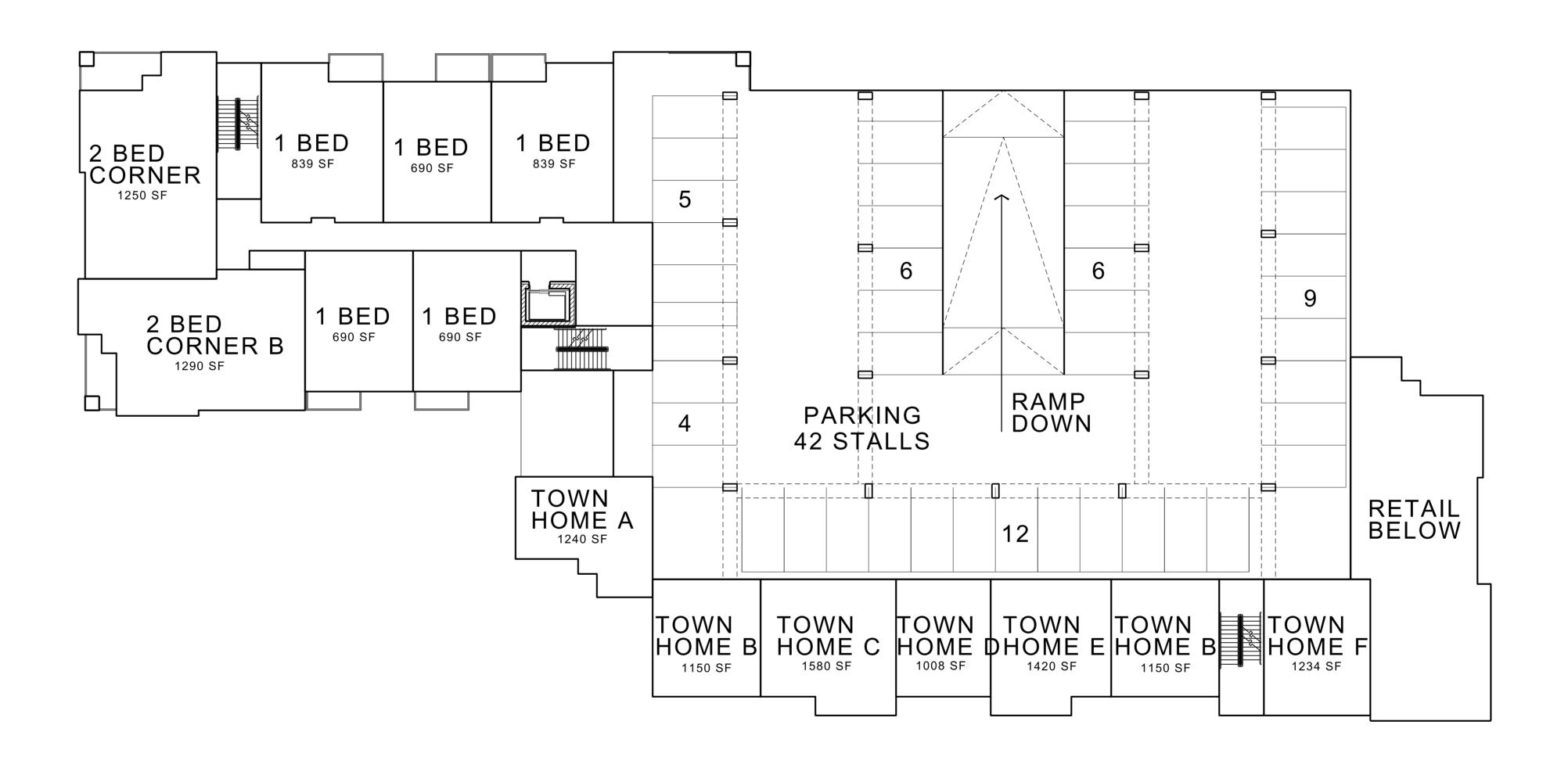




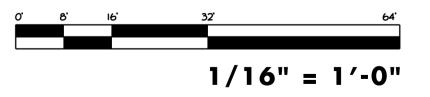


#### UNIT MIX/TYPE





21 OCTOBER 2021



SECOND FLOOR PLAN - 7 UNITS

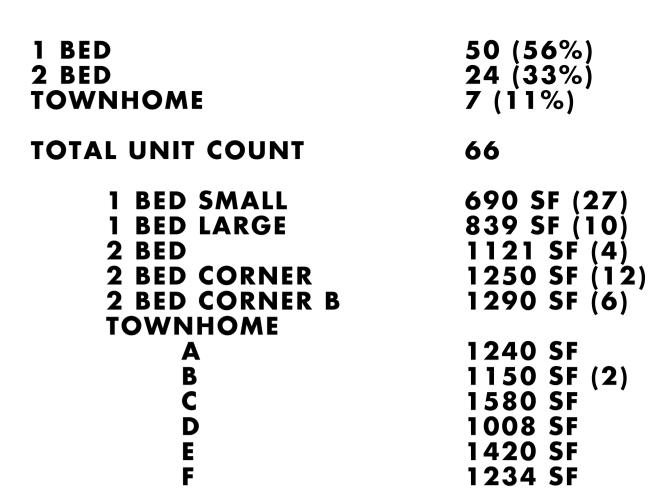
General Capital Waukesha

RIVERFRONT BUILDING - 66 UNIT FLOOR PLAN

Waukesha, Wisconsin

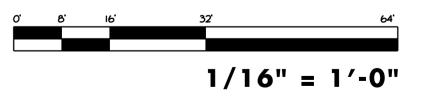


#### UNIT MIX/TYPE





21 OCTOBER 2021



THIRD & FOURTH FLOOR PLAN - 21 UNITS/FLOOR

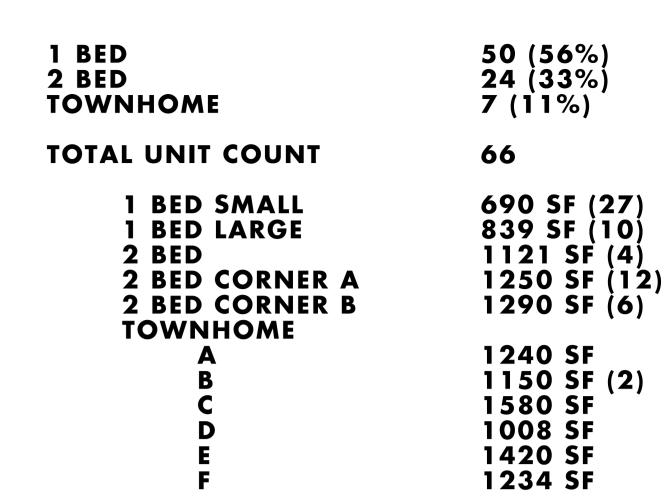
General Capital Waukesha

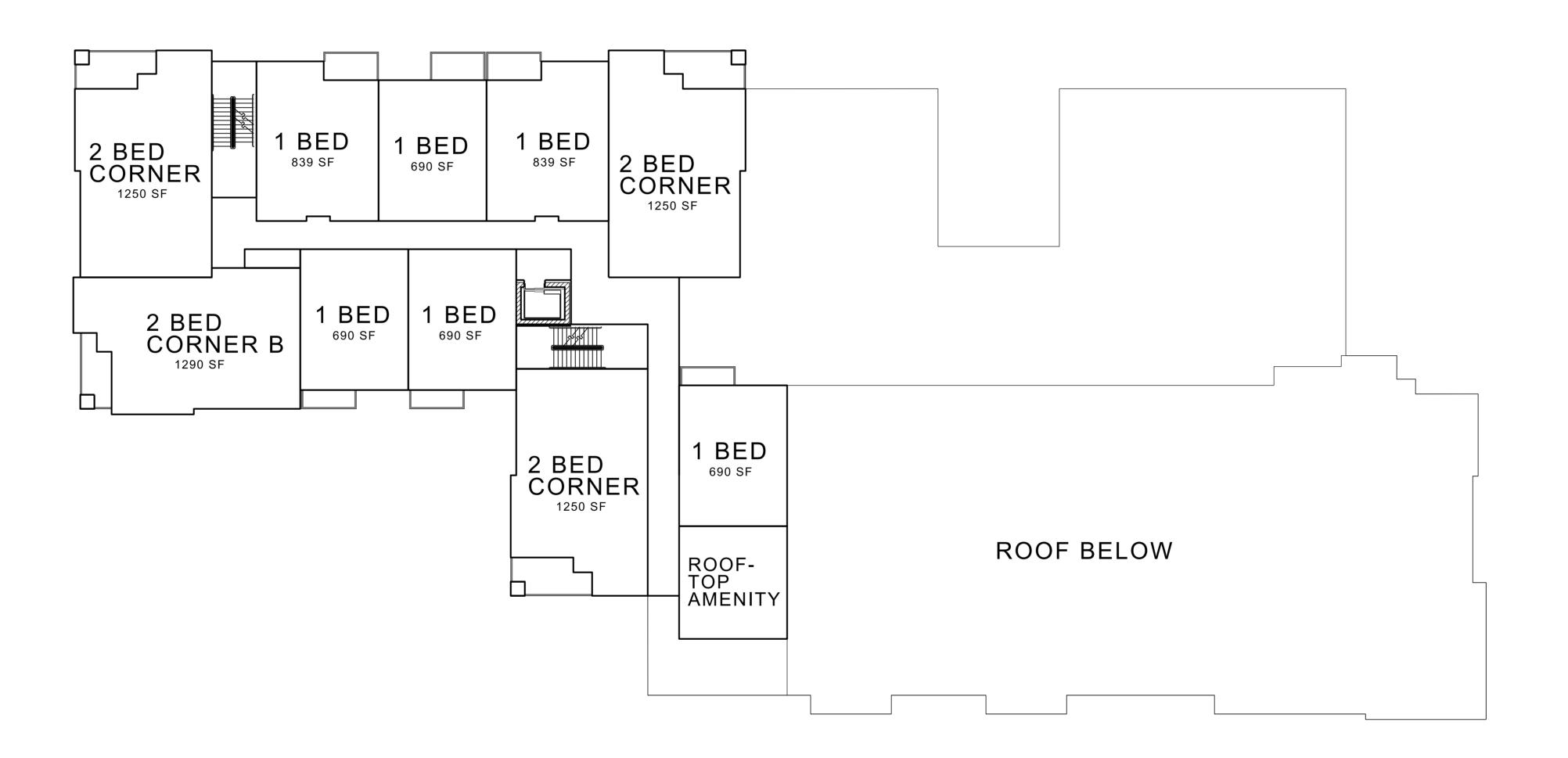
RIVERFRONT BUILDING - 66 UNIT FLOOR PLAN

Waukesha, Wisconsin

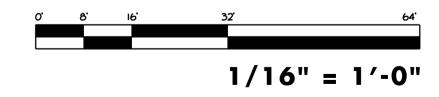


#### UNIT MIX/TYPE





21 OCTOBER 2021



FIFTH FLOOR PLAN - 10 UNITS & ROOFTOP AMENITY

General Capital Waukesha

RIVERFRONT BUILDING - 66 UNIT FLOOR PLAN

Waukesha, Wisconsin



#### PRIVATE WOOD DECKS -TYPICAL ON PARKING ROOF PARAPET WALL AND RAILING -RIVER ROCK RIVER ROCK RIVER ROCK RIVER ROCK 2 BED 2 BED 1 BED 1 BED BED 1 BED 1 BED CORNER CORNER 839 SF 690 SF 839 SF 690 SF 1290 SF LOBBY 2 BED UPP 2 BED 1 BED 1 BED 2 BED CORNER 1161 SF 1161 SF 1290 SF 2 BED CORNER RIVER ROCK RIVER ROCK RIVER ROCK 1290 SF PRIVATE WOOD DECKS - TYPICAL ON PARKING ROOF

#### **OVERALL BUILDING STASTICS**

UNIT MIX/TYPE

1 BED 2 BED 28 (54%) 24 (46%)

TOTAL UNIT COUNT 52

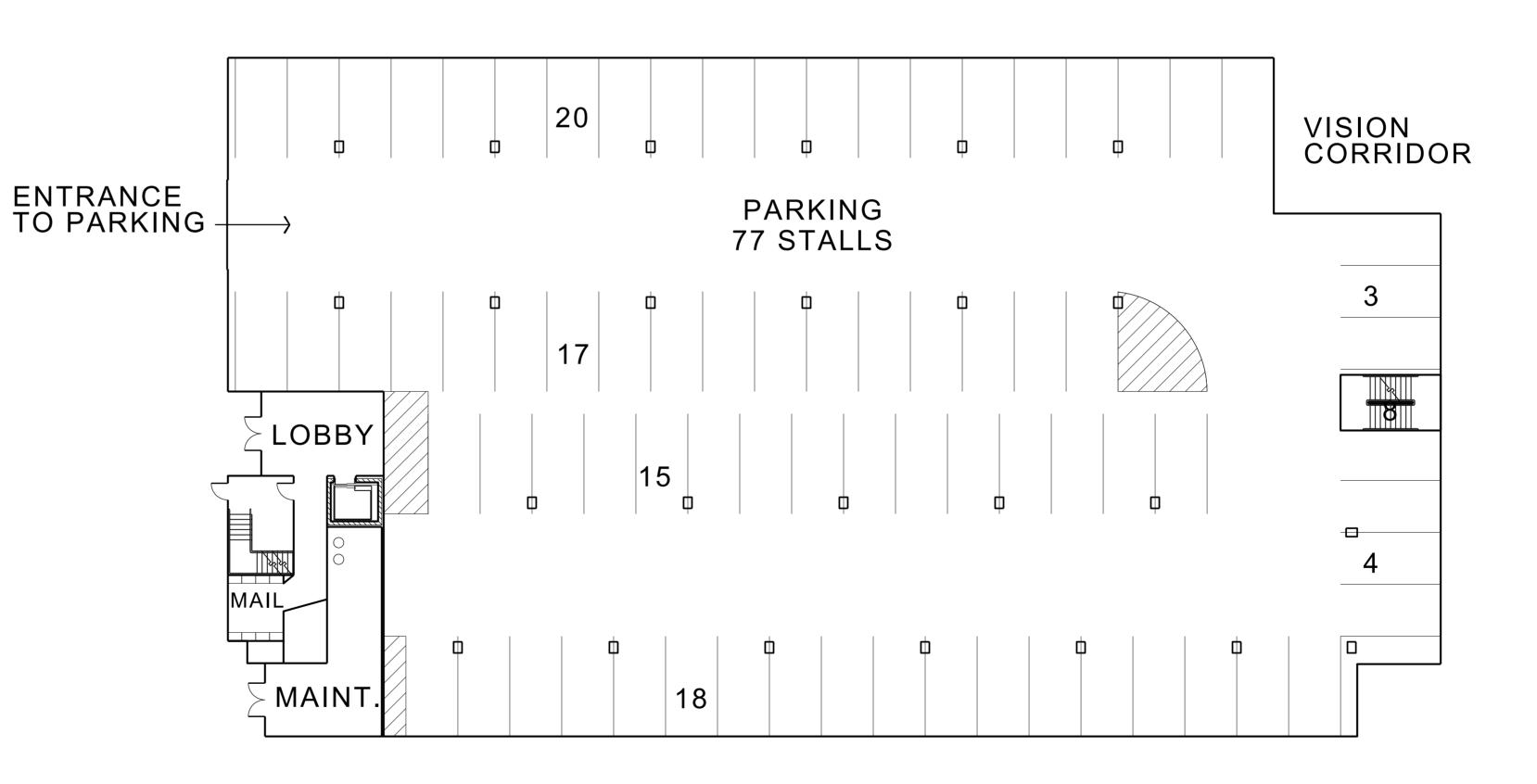
 1 BED SMALL
 690 SF (20)

 1 BED LARGE
 839 SF (8)

 2 BED
 1161 SF (8)

 2 BED CORNER
 1290 SF (16)

#### **SECOND FLOOR PLAN - 13 UNITS**



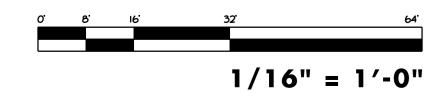
2 BED CORNER 2 BED 1 BED 1 BED 1 BED 1 BED 1 BED CORNER 839 SF LOBBY 2 BED CORNER 2 BED BED 1 BED 2 BED 2 BED ROOF TOP DECKS BELOW CORNER

THIRD, FOURTH AND FIFTH FLOOR PLAN - 13 UNITS/FLOOR

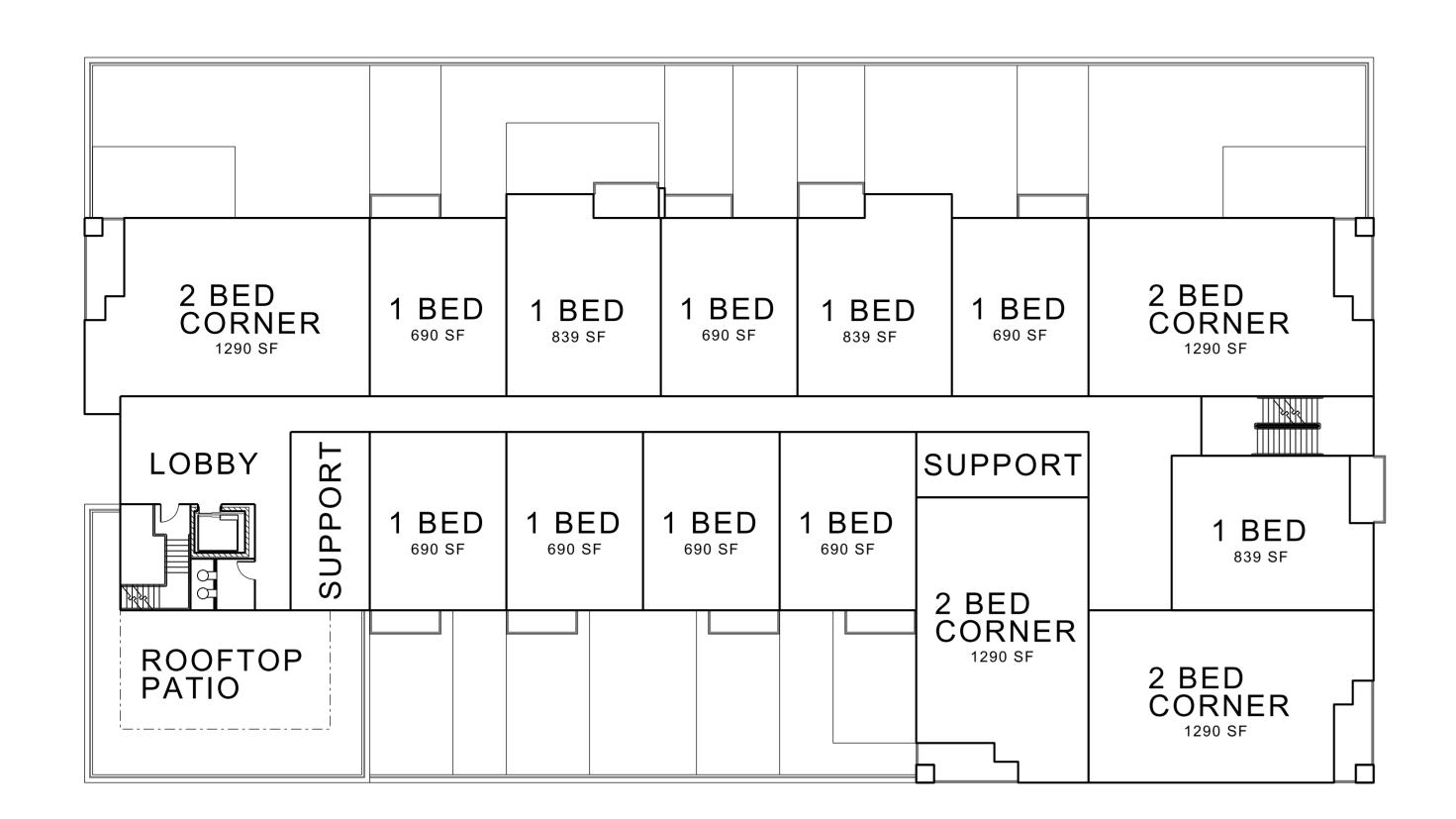
PARKING PLAN

General Capital Waukesha
WEST BUILDING - 52 UNITS - OVERALL FLOOR PLANS
Waukesha, Wisconsin

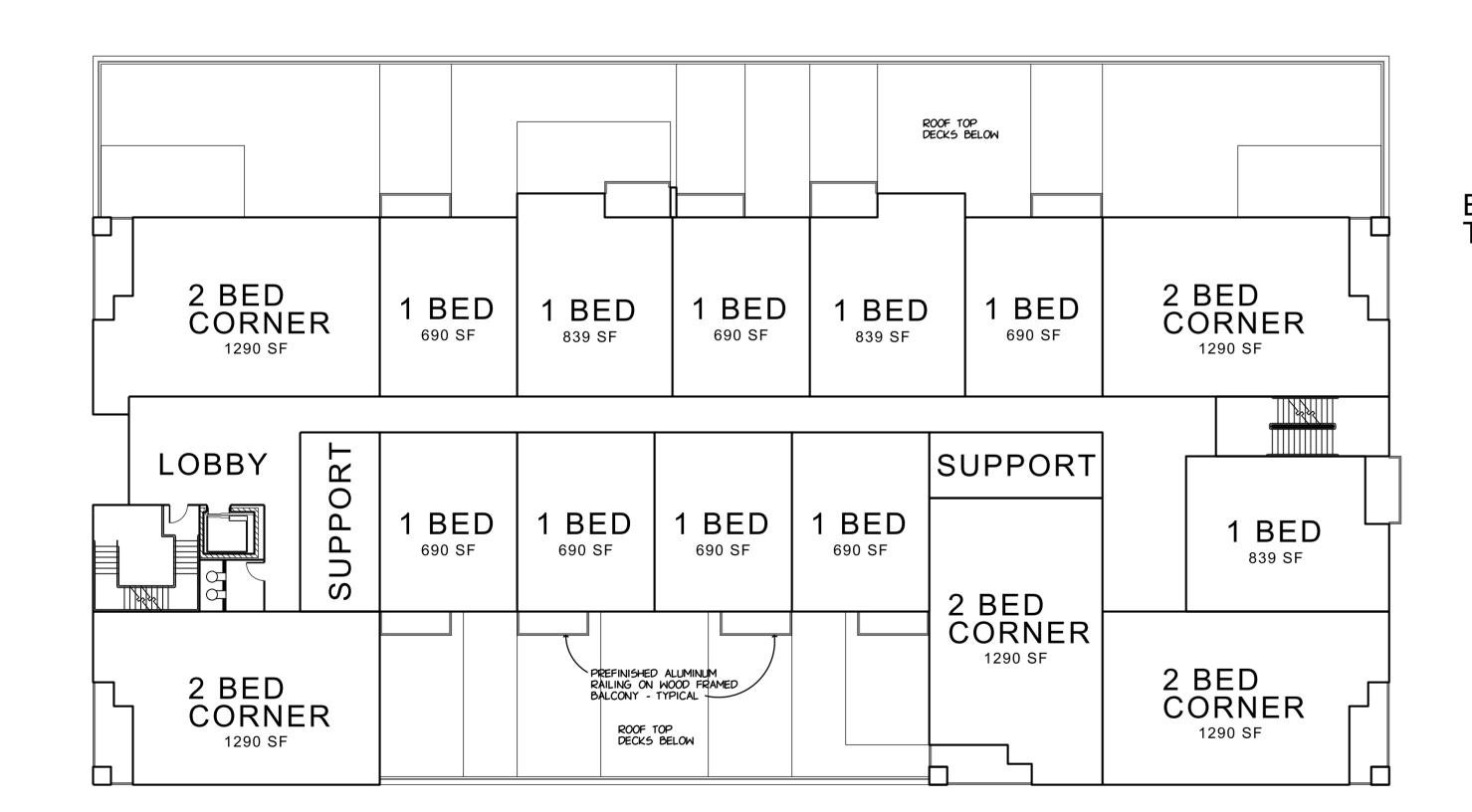
21 OCTOBER 2021



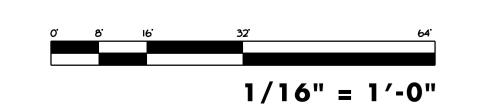


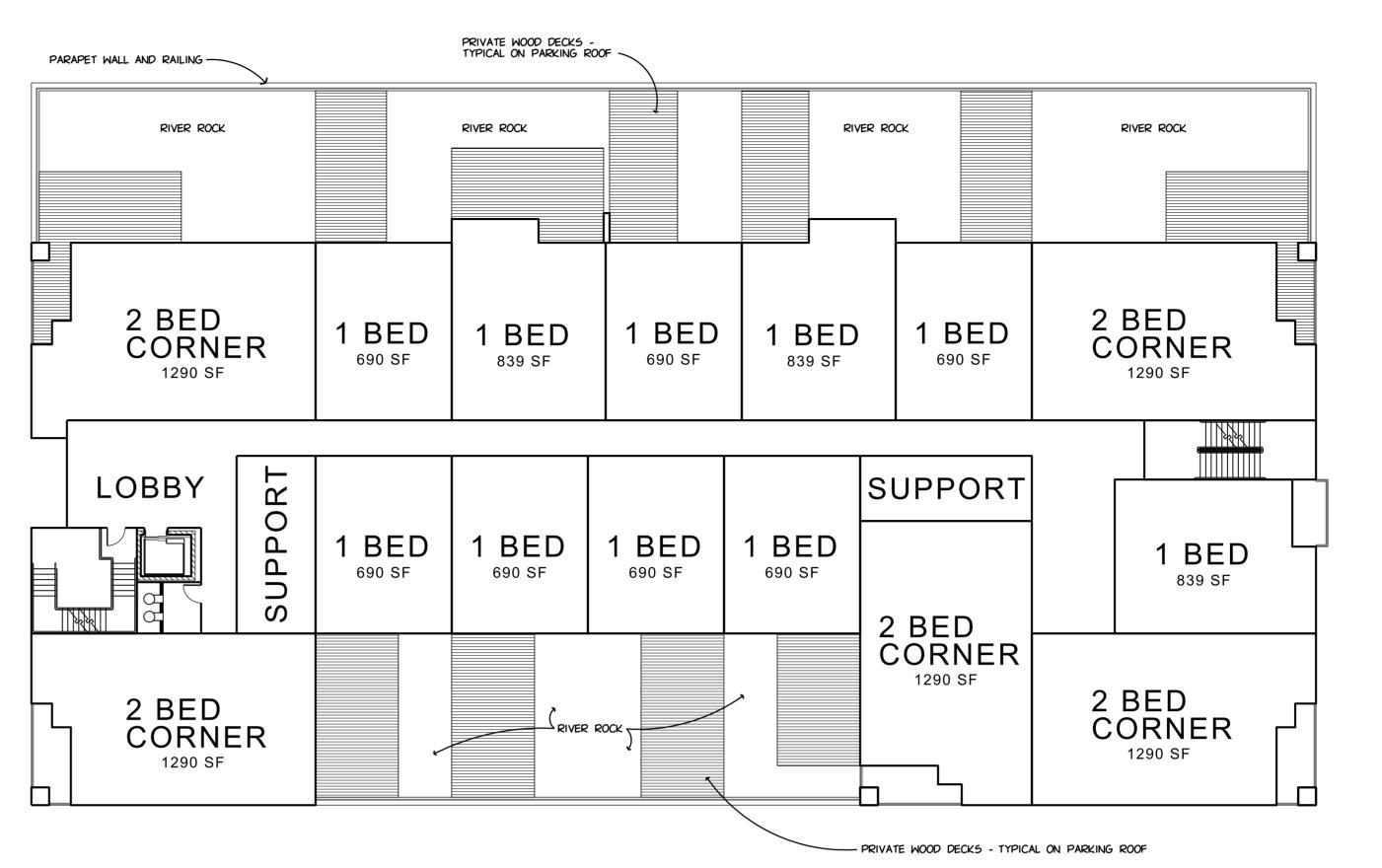


#### **SIXTH FLOOR PLAN - 14 UNITS**

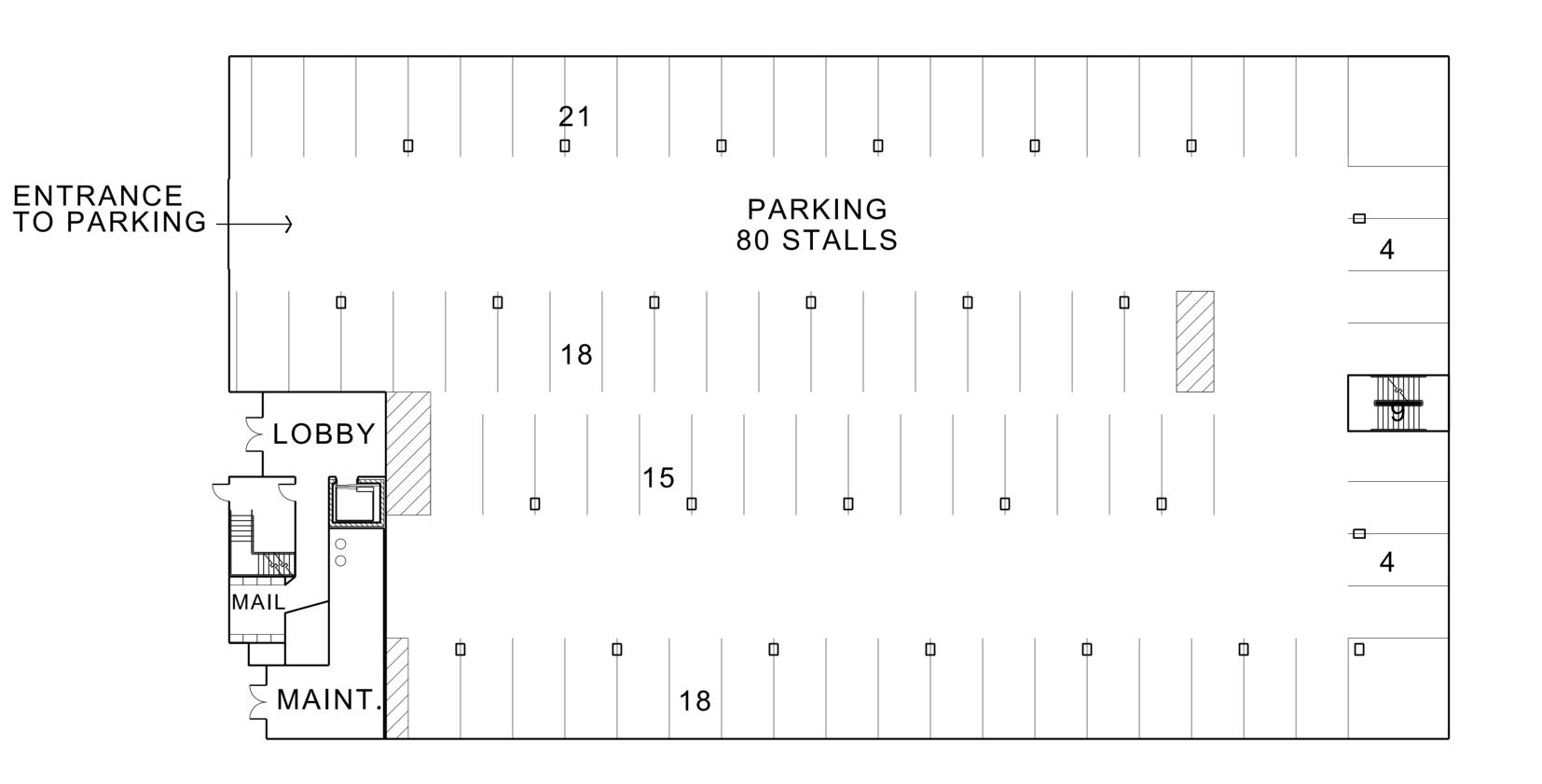


THIRD, FOURTH AND FIFTH FLOOR PLAN - 15 UNITS/FLOOR





**SECOND FLOOR PLAN - 15 UNITS** 



PARKING PLAN

General Capital Waukesha

EAST BUILDING - 74 UNITS - OVERALL FLOOR PLANS

Waukesha, Wisconsin

#### **OVERALL BUILDING STASTICS**

UNIT MIX/TYPE

1 BED 50 (68%) 2 BED 24 (32%)

TOTAL UNIT COUNT 74

1 BED SMALL 690 SF (35) 1 BED LARGE 839 SF (15) 2 BED CORNER 1290 SF (24)

21 OCTOBER 2021



B1 - BRICK COLOR 1
B2 - BRICK COLOR 2
C - EXPOSED CONCRETE

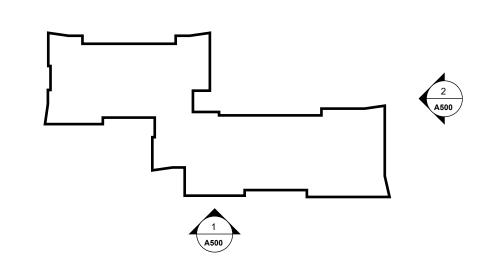
FC1 - FIBER CEMENT LAP SIDING WITH ALTERNATING EXPOSURE - COLOR A FC2 - FIBER CEMENT LAP SIDING WITH ALTERNATING EXPOSURE - COLOR B

FP1 - FIBER CEMENT PANEL - COLOR A

FP2 - FIBER CEMENT PANEL - COLOR B FP3 - FIBER CEMENT PANEL - COLOR C







EXTERIOR ELEVATIONS - REPRESENTATIVE OF ARCHITECTURE OF THE OVERALL DEVELOPMENT CONCEPTUAL DESIGN FOR RIVERFRONT DEVELOPMENT WAUKESHA, WI



**BARSTOW STREET ELEVATION** 

B1 - BRICK COLOR 1
B2 - BRICK COLOR 2
C - EXPOSED CONCRETE

FC1 - FIBER CEMENT LAP SIDING WITH ALTERNATING EXPOSURE - COLOR A

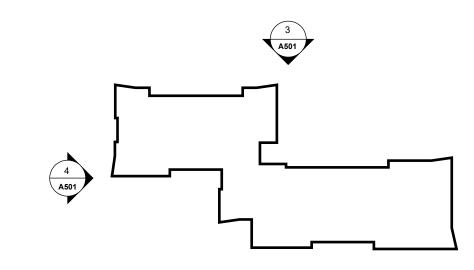
FC2 - FIBER CEMENT LAP SIDING WITH ALTERNATING EXPOSURE - COLOR B FP1 - FIBER CEMENT PANEL - COLOR A

FP2 - FIBER CEMENT PANEL - COLOR B

FP3 - FIBER CEMENT PANEL - COLOR C WP - FIBER CEMENT PANEL - WOOD LOOK







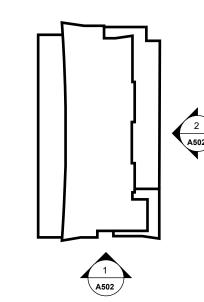
EXTERIOR ELEVATIONS - REPRESENTATIVE OF ARCHITECTURE OF THE OVERALL DEVELOPMENT CONCEPTUAL DESIGN FOR RIVERFRONT DEVELOPMENT WAUKESHA, WI



# MATERIAL LEGEND B1 - BRICK COLOR 1 B2 - BRICK COLOR 2 C - EXPOSED CONCRETE FC1 - FIBER CEMENT LAP SIDING WITH ALTERNATING EXPOSURE - COLOR A FC2 - FIBER CEMENT LAP SIDING WITH ALTERNATING EXPOSURE - COLOR B FP1 - FIBER CEMENT PANEL - COLOR A FP2 - FIBER CEMENT PANEL - COLOR B FP3 - FIBER CEMENT PANEL - COLOR C WP - FIBER CEMENT PANEL - WOOD LOOK







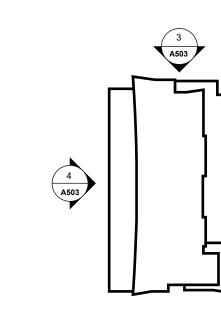
CONCEPTUAL DESIGN FOR RIVERFRONT DEVELOPMENT WAUKESHA, WI



#### MATERIAL LEGEND B1 - BRICK COLOR 1 B2 - BRICK COLOR 2 FC1 - FIBER CEMENT LAP SIDING WITH ALTERNATING EXPOSURE - COLOR A FC2 - FIBER CEMENT LAP SIDING WITH ALTERNATING EXPOSURE - COLOR B FP1 - FIBER CEMENT PANEL - COLOR A FP2 - FIBER CEMENT PANEL - COLOR B FP3 - FIBER CEMENT PANEL - COLOR C WP - FIBER CEMENT PANEL - WOOD LOOK







21 Oct. 2021

NORTH ELEVATION

EXTERIOR ELEVATIONS - REPRESENTATIVE OF ARCHITECTURE OF THE OVERALL DEVELOPMENT CONCEPTUAL DESIGN FOR RIVERFRONT DEVELOPMENT WAUKESHA, WI



B1 - BRICK COLOR 1
B2 - BRICK COLOR 2
C - EXPOSED CONCRETE

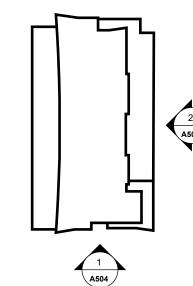
FC1 - FIBER CEMENT LAP SIDING WITH ALTERNATING EXPOSURE - COLOR A FC2 - FIBER CEMENT LAP SIDING WITH ALTERNATING EXPOSURE - COLOR B

FP1 - FIBER CEMENT PANEL - COLOR A
FP2 - FIBER CEMENT PANEL - COLOR B

FP2 - FIBER CEMENT PANEL - COLOR B FP3 - FIBER CEMENT PANEL - COLOR C WP - FIBER CEMENT PANEL - WOOD LOOK







EXTERIOR ELEVATIONS - REPRESENTATIVE OF ARCHITECTURE OF THE OVERALL DEVELOPMENT

CONCEPTUAL DESIGN FOR RIVERFRONT DEVELOPMENT WAUKESHA, WI



21 Oct. 2021

B1 - BRICK COLOR 1 B2 - BRICK COLOR 2 C - EXPOSED CONCRETE

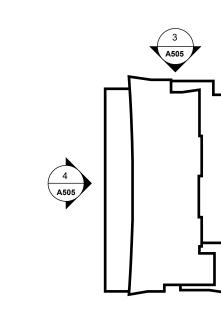
FC1 - FIBER CEMENT LAP SIDING WITH ALTERNATING EXPOSURE - COLOR A

FC2 - FIBER CEMENT LAP SIDING WITH ALTERNATING EXPOSURE - COLOR B FP1 - FIBER CEMENT PANEL - COLOR A

FP2 - FIBER CEMENT PANEL - COLOR B FP3 - FIBER CEMENT PANEL - COLOR C WP - FIBER CEMENT PANEL - WOOD LOOK







21 Oct. 2021

NORTH ELEVATION

EXTERIOR ELEVATIONS - REPRESENTATIVE OF ARCHITECTURE OF THE OVERALL DEVELOPMENT CONCEPTUAL DESIGN FOR RIVERFRONT DEVELOPMENT WAUKESHA, WI





CONCEPTUAL DESIGN FOR RIVERFRONT DEVELOPMENT

WAUKESHA, WI



CONCEPTUAL DESIGN FOR RIVERFRONT DEVELOPMENT

WAUKESHA, WI



## CONCEPTUAL DESIGN FOR RIVERFRONT DEVELOPMENT WAUKESHA, WI



WAUKESHA, WI



21 OCTOBER 2021













21 OCTOBER 202



WAUKESHA, WI

### CONCEPTUAL DESIGN FOR RIVERFRONT DEVELOPMENT



